Central Bank of Libya

Commercial Banks' Uses of Foreign Exchange

During (1/1 – to 30/11/2023)



Banking and Monetary Supervision Department



<u>Foreign Exchange Expenditures' Movement Analysis</u> <u>From 1/1 – to 30/11/2023</u>

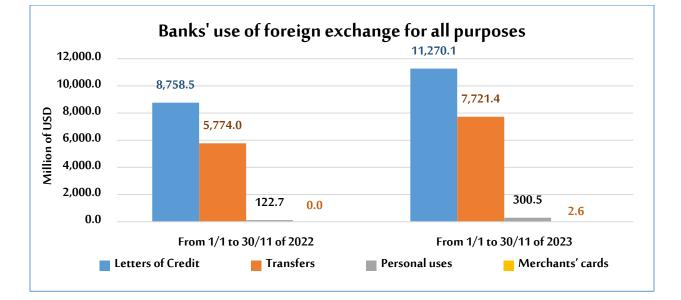
The total uses of foreign exchange by banks from 1/1 - to 30/11/2023 amounted to about \$19,294,517,119 compared to \$14,655,224,218 during the same months of 2022, with an increase of about \$4,639,292,900 at a rate of 31.7%.

The letters of credit accounted for **58.4%** of total bank uses of foreign exchange, personal purposes accounted for **40.0%** of total bank uses of foreign exchange, while transfers accounted for only **1.6%** of total uses.

				11 030
Expense	From 1/1 to 30/11 of <mark>2022</mark>	From 1/1 to 30/11 of <mark>2023</mark>	Change in value	Percentage change
Letters of Credit	8,758,523,436	11,270,060,180	2,511,536,744	28.7 %
Transfers	122,715,607	300,488,717	177,773,110	144.9%
Personal uses	5,773,985,176	7,721,368,222	1,947,383,046	33.7%
Merchants' cards	-	2,600,000	2,600,000	-
Total	14,655,224,219	19,294,517,119	4,639,292,900	31.7%

The actual banks' uses of foreign exchange for all purposes

" in USD "





Amounts sold to banks in foreign exchange for all purposes:

Within the framework of the Banking and Monetary Supervision Department's follow-up to the accepted purchase requests for letter of credits and remittances, submitted by commercial banks through the system for following-up requests for coverage, and foreign exchange sales for personal purposes, in accordance with the decision of the Board of Directors of the Central Bank of Libya No. (1) of 2020 regarding amending the exchange rate of the Libyan dinar and Banking and Monetary Supervision Department Circular No.(2020/9).

According to the table below, which illustrates the values sold of foreign exchange by banks, it is clear that <u>National Commercial Bank</u> was the most bank purchased foreign exchange from 1/1 – to 30/11/2023 with a market share of 13.2%, as the total amounts of foreign exchange purchased was about \$2,552,001,732 followed by <u>Wahda Bank</u> with a value of \$2,296,109,814, then <u>Jumhouria Bank</u> was in the third place with a value of \$2,260,881,521. Then <u>Aman Bank for Trade and Investment</u> was ranked fourth with a value of \$1,962,987,204, then the following banks come in terms of relative importance in order: <u>Nuran Bank, Yaqeen Bank, Libyan Islamic Bank, the United Bank, and Sahara Bank</u>. of the banks as shown in the table below, which also contains the order in which they were Banks during the same period last year 2022.



Ranking of banks according to the total amounts sold of foreign exchange.

	F	rom 1/1 to 30/11 of <mark>2</mark> ()22	Fr	rom 1/1 to 30/11 of <mark>20</mark>)23
Bank	Order	Value in USD	Market Share	Order	Value in USD	Market Share
National Commercial Bank	3	1,813,827,277	12.4%	1	2,552,001,732	13.2%
Wahda Bank	7	1,014,294,546	6.9%	2	2,296,109,814	11.9%
Jumhouria Bank	2	1,816,408,091	12.4%	3	2,260,881,521	11.7%
Aman Bank for Trade and Investment	1	2,477,209,869	16.9%	4	1,962,987,204	10.2%
Nuran Bank	5	1,177,258,681	8.0%	5	1,717,885,489	8.9%
Yaqeen Bank	4	1,602,751,922	10.9%	6	1,563,181,743	8.1%
Libyan Islamic Bank	6	1,071,656,381	7.3%	7	1,368,549,838	7.1%
United Bank for Commerce and Investment	8	927,045,105	6.3%	8	1,362,130,087	7.1%
Sahara Bank	9	668,315,081	4.6%	9	991,224,983	5.1%
North African Bank	12	347,203,853	2.4%	10	657,235,427	3.4%
First Gulf Libyan Bank	10	500,703,761	3.4%	11	588,769,006	3.1%
Assaray Trade and Investment Bank	11	378,129,938	2.6%	12	418,653,543	2.2%
Andalus Bank	16	109,022,674	0.7%	13	406,648,392	2.1%
Bank of Commerce and Development	19	6,903,675	0.0%	14	379,103,376	1.96%
Alwafa Bank	14	171,649,393	1.2%	15	227,417,422	1.2%
Alwaha Bank	15	140,927,344	1.0%	16	210,644,498	1.1%
Tadhamon Bank	17	108,626,313	0.7%	17	194,355,556	1.0%
Libyan Foreign Bank	13	274,179,282	1.9%	18	86,561,127	0.4%
Mediterranean Bank	18	49,111,034	0.3%	19	50,176,363	0.3%
Alejma'a Alarabi Bank	20	0	0.0%	20	0	0.0%
Total	-	14,655,224,219	%100.0	-	19,294,517,119	%100.0

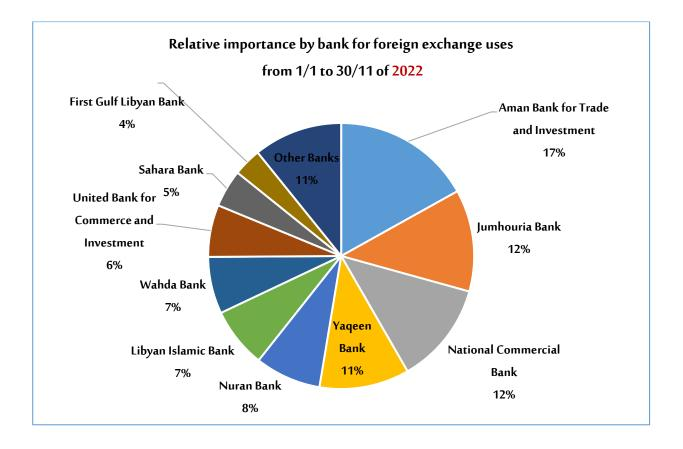


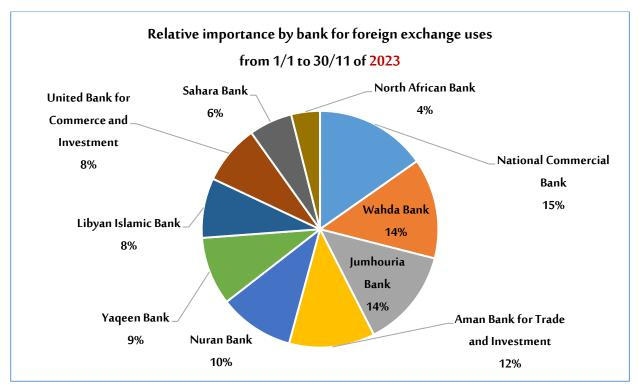
Amounts sold to banks in foreign exchange - According to purpose.

"In Millions of USD"

		Letters of	Credit	Tra	nsfers	Personal Purposes		Merchants' cards	
Order	Bank	From 1/1 to 30/11 of	From 1/1 to	From 1/1 to	From 1/1 to	From 1/1 to 30/11			
		2022	30/11 of <mark>2023</mark>	30/11 of <mark>2022</mark>	30/11 of <mark>2023</mark>	of 2022	of 2023	of 2022	of 2023
-1	National Commercial Bank	655,823,008	1,220,025,282	8,720,371	5,465,690	1,149,283,897	1,324,410,760	-	2,100,000
-2	Wahda Bank	765,636,883	1,949,650,324	2,155,356	938,689	246,502,306	345,520,801	-	0
-3	Jumhouria Bank	1,111,479,924	1,251,445,552	7,030,667	54,130,470	697,897,500	955,305,500	-	0
-4	Aman Bank for Trade and Investment	491,736,508	615,136,763	0	2,094,353	1,985,473,361	1,345,356,087	-	400,000
-5	Nuran Bank	1,049,706,694	1,355,952,801	8,853,689	29,799,588	118,698,298	332,133,099	-	0
-6	Yaqeen Bank	1,130,966,484	777,957,194	3,294,465	14,052,582	468,490,973	771,071,967	-	100,000
-7	Libyan Islamic Bank	907,653,275	993,138,787	25,994,930	45,377,579	138,008,176	330,033,472	-	0
-8	United Bank for Commerce and Investment	409,814,706	435,651,238	4,013,696	3,377,258	513,216,703	923,101,591	-	0
-9	Sahara Bank	288,828,744.980	385,491,797	8,935,339	11,601,821	370,550,997	594,131,366	-	0
-10	North African Bank	302,640,042	352,256,453	28,599,648	41,643,848	15,964,163	263,335,126	-	0
-11	First Gulf Libyan Bank	487,719,189	557,123,973	12,944,572	30,696,353	40,000	948,680	-	0
-12	Assaray Trade and Investment Bank	374,025,831	381,396,573	0	26,056,450	4,104,107	11,200,521	-	0
-13	Andalus Bank	108,066,939	359,084,243	955,735	8,663,874	0	38,900,275	-	0
-14	Bank of Commerce and Development	0	5,700,000	0	0	6,903,675	373,403,376	-	0
-15	Alwafa Bank	170,257,813	223,539,627	0	0	1,391,580	3,877,795	-	0
-16	Alwaha Bank	90,010,142	110,476,840	726,311	1,027,076	50,190,891	99,140,582	-	0
-17	Tadhamon Bank	108,626,313	194,355,556	0	0	0	0	-	0
-18	Libyan Foreign Bank	263,173,606	60,338,358	10,490,826	25,563,089	514,850	659,680	-	0
-19	Mediterranean Bank	42,357,335	41,338,819	0	0	6,753,699	8,837,544	-	0
-20	Alejma'a Alarabi Bank	0	0	0	0	0	0	-	0
	Total Grand	8,758,523,436	11,270,060,180	122,715,607	300,488,717	5,773,985,176	7,721,368,222	-	2,600,000





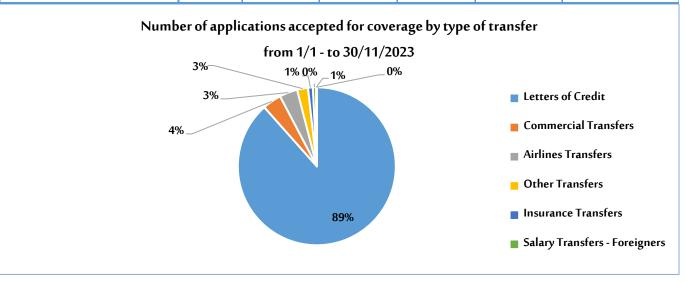




Second: Accepted bank requests to cover Letters of Credit and transfers, <u>except</u> <u>for personal purposes</u>, from 1/1 – to 30/11/2023:

The number of companies, factories, public entities, and other entities whose applications were approved to purchase foreign exchange from 1/1 - to 30/11/2023 has reached (2,062), with a number of total requests amounting to 14,884 applications. Most of these applications were made in purpose to cover letters of credit, which were 13,242 applications, 89.0% of the total applications, as shown in the following table:

		Number	of requests			Relative
Transfer type	Private	Public	Banking	Various	Total	Importance %
	Sector	Sector	Sector	Entities		importance //
Letters of Credit	12,908	326	8	0	13,242	89.0%
Commercial Transfers	465	63	0	4	532	3.6%
Airlines Transfers	49	357	29	2	437	2.9%
Other Transfers	40	271	2	3	316	2.1%
Insurance Transfers	40	110	0	0	150	1.0%
Salary Transfers - Foreigners	0	-	0	102	102	0.7%
Industrial Transfers	80	-	0	0	80	0.5%
Gold Importing Transfers	25	-	0	0	25	0.2%
Total	13,607	1,127	39	111	14,884	100%





Firstly: Requests to all Sectors:

Banks' requests to cover letters of credit and transfers – all sectors

1- According to the most beneficiary countries

The table below shows the values of banks' requests made by all sectors to purchase foreign exchange from 1/1 – to 30/11/2023, the table highlights the value in terms of <u>beneficiary</u> <u>countries</u>, the table shows that 32.3% of bank transfers to cover letters of credit or other transfers were to the United Arab Emirates, whereas Egypt was in second place with a rate of 9.9%, followed by Turkey, China and United Kingdom with rates of 9.2%, 5.8%, and 5.7%, respectively. The following table shows the important twenty beneficiary countries.

Banks' requests to cover letters of credit and transfers – all sectors (According to the top twenty beneficiary countries)

Order	Beneficiary Country	Value in USD	Relative Importance %
1	United Arab Emirates	3,987,712,568	32.3%
2	Egypt	1,219,497,659	9.9%
3	Turkey	1,136,323,447	9.2%
4	China	713,902,539	5.8%
5	United Kingdom	707,085,928	5.7%
6	Switzerland	652,650,556	5.3%
7	Tunisia	598,954,328	4.9%
8	Italy	412,307,026	3.3%
9	Austria	323,242,370	2.6%
10	Spain	271,451,211	2.2%
11	Netherlands	225,695,301	1.8%
12	South Korea	210,176,423	1.7%
13	Japan	171,421,170	1.4%
14	Germany	170,969,561	1.4%
15	Thailand	153,246,634	1.2%
16	Sweden	136,701,672	1.1%

From 1 – 1 to 30/11/2023



17	Canada	113,699,174	0.9%
18	United States	110,021,122	0.9%
19	France	109,488,701	0.9%
20	Hong Kong S.A.R.	107,523,396	0.9%

2- According to the countries of origin for the goods or services

The table below shows the values of banks' requests madee by all sectros to purchase foreign exchange by **goods or services origins** from 1/1 - to 30/11/2023, it is clear that Turkey ranked first, as goods or services of Turkish origin accounted for 19.0% of the total accepted purchase requests. Imports of goods or services of Egyption origin came in second place, accounting for 13.9% of the total, and goods or services of Chinese origin accounted for 13.1% ranked third during the period, while goods and services of Russian origin accounted for 7.0%, and those of Indian origin accounted for 5.2%, while the goods and services of Tunisian origin accounted for 4.0% of the total. The following table shows twenty countries of origin for goods or services.

Banks requests to cover letters of credit and transfers - all sectors (According to the countries of origin for the goods or services)

Order	Country of origin of goods or services	Value in USD	Relative Importance %
1	Turkey	2,338,647,812	19.0%
2	Egypt	1,715,761,785	13.9%
3	China	1,615,871,120	13.1%
4	Russian Federation	857,777,048	7.0%
5	India	643,547,545	5.2%
6	Tunisia	497,773,123	4.0%
7	Brazil	473,176,053	3.8%
8	United Arab Emirates	403,436,623	3.3%
9	Italy	374,825,504	3.0%
10	Germany	280,801,778	2.3%

From 1 – 1 to 30/11/2023



11	Netherland	231,096,456	1.9%
		231,030,130	1.578
12	Thailand	205,008,606	1.7%
13	Argentina	191,072,170	1.5%
14	Ukraine	190,721,018	1.5%
15	Spain	174,776,577	1.4%
16	Ireland	170,770,479	1.4%
17	South Korea	165,012,076	1.3%
18	Sweden	152,739,854	1.2%
19	United States	140,760,455	1.1%
20	Belgium	113,783,723	0.9%

Secondly: Requests According to Sectors:

Accepted bank requests to buy foreign exchange - According to sectors

$\frac{1}{1} = \frac{1}{1000} \frac{1}{1000} \frac{1}{1000} \frac{1}{10000} \frac{1}{10000000000000000000000000000000000$			
Sector	Number of companies ,factories, or entities		
Private Sector	1,907		
Public Sector	46		
Banking Sector	4		
Foreigners (Salary Transfers)	105		
Total	2,062		

From 1/1 – to 30/11/2023

1- Private sector:

Duing the period from 1/1 - to 30/11/2023, the number of private sector companies and factories were (1,907) whose requests foreign exchange to cover letters of credit and other transfers were approved. Banks' requests to purchase foreign exchange by the private sector to import production and operation requirements ranked first among total purchase requests during the period, accounting for 18.0% of total foreign exchange purchase requests. While the requests to cover import of miscellaneous food commodities ranked second with relative



importance of 10.6%, whereas the requests to cover the commodity production requirements accounted for 10.1%, and the import of feed accounted for 7.5% of the total. The following table shows the purchase requests for commodities or services during the reported period.

Purchase orders for the fifty most important goods or services - Private SectorFrom 1/1 - to 30/11/2023

Order.	Classification of goods	Value in USD	Relative Importance %
1	Production and Operation Supplies	2,030,155,306	18.0%
2	Miscellaneous Food Commodities	1,199,595,594	10.6%
3	Essential Commodity Production Requirements	1,135,222,440	10.1%
4	Feed	847,352,432	7.5%
5	Building Materials and Construction Supplies	842,604,343	7.5%
6	Electronic Equipment	783,466,947	7.0%
7	Transportation, tires, batteries, and spare parts	705,202,214	6.3%
8	Machinery and Equipment	521,865,562	4.6%
9	Live and frozen meat	458,883,417	4.1%
10	Household and Household Electrical	391,733,493	3.5%
11	Foodstuffs	379,664,852	3.4%
12	Milk	329,999,639	2.9%
13	Medicines	250,666,477	2.2%
14	Milk, diapers and baby food	182,773,654	1.6%
15	Furniture	160,814,500	1.4%
16	Cheeses	148,970,497	1.3%
17	Tobacco of all kinds and accessories	129,333,017	1.1%
18	Cleaning Materials	123,070,265	1.1%
19	Agricultural	88,873,918	0.8%
20	Agricultural	65,104,047	0.6%
21	ICT Services	65,052,986	0.6%
22	Fruits and Vegetables	64,035,041	0.6%
23	Various navigational services	45,770,326	0.4%
24	Gold import transfer	42,233,983	0.4%



25	Cleaning Materials	39,642,425	0.4%
26	Airlines Transfers	31,929,419	0.3%
27	Production and Operation Services	30,669,122	0.3%
28	Clothing and Shoes	30,239,230	0.3%
29	Sanitary materials	27,520,331	0.2%
30	Special requests for Libyan Wings Company	25,602,967	0.2%
31	Stationery	19,616,354	0.2%
32	Butter	9,366,544	0.1%
33	Fish and Marines	9,102,606	0.1%
34	Ghadames Airlines Company	8,131,246	0.1%
35	Oia Airlines expenses	7,679,613	0.1%
36	Carpets and Textiles	7,382,294	0.1%
37	Libyan Air Transport Company	7,140,673	0.1%
38	Ghee	5,257,944	0.05%
39	Insurance Companies Transfers	3,487,265	0.03%
40	Veterinary Medicines	3,469,023	0.03%
41	Miscellaneous	3,361,997	0.03%
42	Sama Mediterranean Airlines Company	2,382,497	0.02%
43	Costs of Tourist Services	1,939,086	0.02%
44	United Insurance Company	1,194,315	0.01%
45	Goods for public services	1,019,922	0.01%
46	Medical	884,284	0.01%
47	Iron and Steel Plant Operating Requirements	732,366	0.01%
48	Training Course Transfers	611,613	0.01%
49	Libyan Airlines Requests	485,195	0.004%



Purchase orders according to the fifty most important companies - Private Sector

From 1/1 – to 30/11/2023

Order.	Company or factory	Value in USD
1	Toyota Libya Automotive and Spare Parts Trading and Import and Export	159,378,812
2	Al Naseem Food Industries	158,723,268
3	Tareeq Alkara Company for Importing Foodstuffs	128,600,493
4	Wadi Al-Kouf Company for Mills, Feed and Rice Mills	118,781,334
5	Africa Beverage Bottling Company	117,485,858
6	Doroob Libya Company for Importing Transportation Vehicles and Accessories	101,766,779
7	Al Bonyan Company for Smelting and Rolling Metals	83,482,558
8	Al-Jayed Food Industries Company	83,283,338
9	Alsharaq Allebee Company for Mills, Feed and Rice Mills	79,773,126
10	Al Mamoura Company for Importing and Distributing Foodstuffs	76,440,112
11	Aljuda Alalameyah Alola Company for Feed Industry, Flour Mills and Food Industries	73,537,882
12	Thel Ateen Company for the manufacture of dairy and its derivatives	67,452,000
13	Alwesam Adahabee Company for the manufacture of flour, mills, feed and rice mills	64,299,540
14	Al-Rayhan Company for Food Industry	60,651,341
15	Allebeyah Almotaheda Company for Bottling Beverages	59,411,242
16	Sama Al-Riyaf Company for importing foodstuffs, vegetables, fresh fruits, livestock, and meat	59,107,764
17	Ibtahj Atabeeaa Company for Importing Foodstuffs	57,816,120
18	Almotahed Aljadeedd Company for Importing Tobacco, Cigarettes and Accessories	57,564,714
19	Almasbobat Company for Building Materials Industry	54,400,880
20	Aljahez Company for Importing Foodstuffs	54,222,090
21	Al-Jaid Food Industries Company	51,002,178
22	Saluk Company for the manufacture of feed of all kinds and mills	50,966,500
23	Trabulus Alkobra Company for the manufacture and packaging of tomatoes and foodstuffs	50,735,743
24	Al-Taj Alarekaah company for importing electronic and electrical appliances and their accessories and spare parts	50,717,618
25	Al-Rafiq Al-Amthal Company for Building Materials Industry	49,815,863
26	Al-Anhar Flour Manufacturing Company	48,492,600
27	Alpha Company for Mills, Feed and Food Industries	48,265,579
28	Al-Mawsim Company for Food Industries and Rice Mills	47,879,095
29	Alasalla Adahabyah Company for Mills and Rice Mills	46,611,351



30	Alfateh Aljadeed Company for the manufacture of cleaning materials	46,197,317
31	Al-Itqan Almotaqadem Company for Flour Industry	45,860,270
32	Adwaa Al Nayzak Company for importing electronic devices, electrical and non-electrical devices and materials and accessories	45,303,754
33	Nebras Al-Khair Company for Feed Industry and Grain Milling	44,996,761
34	Basmat Aljwada Company for Importing Foodstuffs, Livestock, Meat and Fruits	44,657,337
35	Asawahel Adahabyah Company for Importing Foodstuffs	43,556,603
36	Al-Saraya Al-Raqi Company for importing foodstuffs, vegetables, fruits, livestock and meat	42,799,627
37	Anaam Libya Company for Importing Feed and Supplements	41,850,000
38	Adwaa Afriqyah Company for the import of foodstuffs, livestock and meat	41,177,649
39	Nabth Alatlasee Company for Importing Livestock and Meat	40,888,373
40	Basmati Food Industries	39,877,779
41	Nawras Company for Feed Industry, Mills and Rice Mills	38,665,854
42	Al Mamoura Company for Food Industries, Mills and Feed	38,030,651
43	Alrawabi Adahabeyah Company for Importing Building Materials and Sanitary Materials	36,662,436
44	Tarbulus Alolaa Company for Mills and Fodder	35,757,490
45	Athemar Allebyah Company for Importing Foodstuffs	35,699,625
46	Tajoura Al Hayat Food Industries	35,065,300
47	Ishrakat Arabee Company for the manufacture and assembly of pumps	35,029,865
48	Al Sadd Alhadeeth Feed Manufacturing Company	34,587,777
49	Almostakshef Adoleyah Oil Services Company	34,503,073
50	Alboyoot Alkamelah Company for Importing Electronic Appliances	34,454,855

2- Public Sector

The number of public sector entities whose requests for foreign exchange to cover letters of credits and other transfers were approved reached **46 entities** from 1/1 - to 30/11/2023. Where banks' requests to purchase foreign exchange Libyana Mobile Phone Company, ranked first from the total purchase requests during the reported period, accounting for 21.2% of the total foreign exchange purchase requests, while from Libyan Iron and Steel Company ranked the second with relative importance of 16.4%, whereas requests made by Almadar Aljadid accounted for 11.7%, while the requests to cover Communications and IT Services' requests accounted for 11.3%, and



the requests to cover the import of Production and Operation Requirements accounted for 9.0%.

The following table shows purchase requests made by the public sector.

Purchase orders by commodity or services - Public sector

From 1/1 – to 30/11/2023

Order.	Classification of goods	Value in USD	Relative Importance %
1	Libyana Mobile Phone Company Requirements	214,704,346	21.2%
2	Iron and steel plant operating requirements	166,078,710	16.4%
3	Almadar Aljadid Requirements	119,082,794	11.7%
4	Communications and IT Services	114,963,361	11.3%
5	Production and operation requirements	91,108,840	9.0%
6	Electronic Devices	53,592,925	5.3%
7	General Authority of the Social Security Fund	51,900,000	5.1%
8	Arab Union Contracting Company	28,941,250	2.9%
9	Hatef Libya Company Operating Requirements	26,964,828	2.7%
10	Airline Transfers	18,069,610	1.8%
11	Building Materials and Construction Supplies	12,656,945	1.2%
12	Insurance Company Transfers	11,200,156	1.1%
13	Libya Telecom and Technology Company	10,736,434	1.1%
14	Production and Operation Services	9,004,040	0.9%
15	Feeds	8,425,000	0.8%
16	General Electricity Company Supplies	8,365,340	0.8%
17	Machinery and Equipment	8,305,440	0.8%
18	Afriqiyah Airways	7,937,269	0.8%
19	Social Security Fund	7,252,964	0.7%
20	Libyan Airlines Requests	6,524,390	0.6%
21	Medicines	5,629,344	0.6%
22	Transportation, tires, batteries, and spare parts	4,459,168	0.4%
23	Tunisair	4,420,000	0.4%
24	Housing and Utilities Projects Authority	4,061,781	0.4%
25	Operating needs of Muamalat	3,924,351	0.4%
26	Port operation and maintenance requirements	2,653,873	0.3%



27	General Water Conversion Company Supplies	2,013,448	0.2%
28	Stationery	1,994,750	0.2%
29	Libyan Ports Company	1,809,209	0.2%
30	Social Welfare Fund	1,300,694	0.1%
31	Health Treatment Transfers	1,200,000	0.1%
32	National Cement Company	920,337	0.1%
33	Household and Electrical	813,828	0.1%
34	Clothing and Shoes	755,974	0.1%
35	Essential Commodity Production Requirements	675,815	0.1%
36	State Company for Importing Security Goods	578,825	0.1%
37	Insurance Companies Requests	182,873	0.02%
38	Training Course Transfers	172,348	0.02%
39	Miscellaneous	114,977	0.01%
40	Libyan Federation of Insurance Companies	93,690	0.01%
41	Port Operating Requirements	15,112	0.001%
42	Tatweer Real Estate and Tourism Investment Company	14,000	0.001%
43	Libyan Numbering Association	6,116	0.001%

Purchase requests by entities - Public sector

From 1/1 – to 30/11/2023

Order.	Entity Name	Value in USD
1	Libyana Mobile Phone Company	320,049,413
2	Libyan Iron and Steel Company	168,101,689
3	Almadar Aljadid Company	134,111,709
4	Administrative Centres Development Authority	58,928,103
5	General Authority of the Social Solidarity Fund	51,900,000
6	Arab Union Contracting Company J.S.C	45,586,990
7	Libya Telecom and Technology Company J.S.C	44,477,818
8	Hatef Libya Company	35,518,887
9	Afriqiyah Airways	23,799,029
10	Aljeel Aljadded Technology Company	14,802,960



11	Libyan International Telecommunications Company	14,585,302
12	Misurata Free Zone	11,162,584
13	Libya Insurance Company	10,419,983
14	National Mills and Feed Company	8,975,846
15	Libyan Airlines	8,693,221
16	General Electricity J.S.C	8,039,172
17	Al Ahlia Cement J.S.C	7,712,632
18	Social Security Fund	7,252,964
19	Housing and Utilities Projects Implementation Authority	5,323,320
20	Muamalat Financial Services Company	5,077,319
21	Tunisair Branch	4,420,000
22	General Company for General Cleaning Services Tripoli	3,290,127
23	Authority for the Construction and Maintenance of Ports and Fishing Harbors	2,315,300
24	Libyan Ports Company	2,162,894
25	Alenma Electric Investment Company	2,153,150
26	General Water Conversion Company	2,013,448
27	General Company for Paper and Printing	1,994,750
28	High Commission for the Care of People with Special Needs	1,949,824
29	Social Welfare Fund at the Ministry of Interior	1,300,694
30	Pediatric Hospital Benghazi	1,200,000
31	Libyan Federation of Insurance Companies	1,026,533
32	Civil Status Department	1,013,636
33	Systems Company for Electrical Construction J.S.C	907,019
34	University Hospital Tripoli	740,896
35	State Company for Importing Security Goods J.S.C	578,825
36	Ras Ajdir Musaed new highway project Implementation	498,751
37	Libyan Accreditation Centre	443,290
38	Libyan Ground Services Company	394,619
39	Libya Post Company	245,865
40	University of Benghazi	174,977
41	Trucks and Buses Company	117,120
42	Applied Research and Development Authority	112,348



43	Libyan Anama Insurance Company J.S.C	30,203
44	Tatweer Real Estate and Tourism Investment Company	14,000
45	Libyan Numbering Association	6,116
46	National Agricultural Aviation Authority	1,829

3- Banking Sector :

Accepted Coverage Requests - Banking Sector

From 1/1 - to 30/11/2023

"Descending order"

Order.	Bank	Value in USD
1	First Gulf Libyan Bank	14,015,551
2	United Bank for Commerce and Investment	3,193,939
3	Aman Bank for Trade and Investment	2,784,330
4	Andalus Bank	2,214,297

According to Goods and Services - Banking Sector

Order.	Goods or Services	Value in USD
1	Profit Transfer to the Foreign Partner - First Gulf Bank of Libya	14,015,551
2	Profit Transfer to the Foreign Partner - The United Bank	3,193,939
3	Protection System Costs	993,999
4	Visa raw cards	532,519
5	Payment of a guarantee value	500,000
6	Financial guarantee MasterCard	450,000
7	Display screens	414,033
8	Purchase of system licenses	337,733
9	Payment of the guarantee value	300,000
10	Paper Counting Machines	284,539
11	20 ATM machines and spare parts	274,077
12	System Support Services - Banks	267,696
13	External transfer	200,000



14	Android Devices	126,763
15	400 POS devices	101,410
16	Air Conditioning	56,990
17	Foreign Transfer	20,000
18	Multiple Documentation - Maintenance	20,000
19	Reimbursement of SWIFT expenses	19,496
20	Programming	19,191
21	Renewal of technical support services	17,158
22	Renewing Services Fee	12,772
23	Prepaid Cards	11,750
24	Review of the SWIFT system	5,788
25	Software Products and Services	4,944
26	External transfer	4,944
27	System Licenses	4,944
28	Subscription Fees	4,944
29	Oracle software customization	4,500
30	Payments for products	4,200
31	Subscription fees	2,237
32	ATM Cards	2,000

According to Country of Origin - Banking Sector

From 1/1 - to 30/11/2023

Order.	Country of origin	Value in USD
1	United Arab Emirates	14,471,164
2	Bahrain	3,193,939
3	Canada	1,000,000
4	Morocco	993,999
5	China	642,206
6	Spain	532,519
7	United States	527,391
8	France	284,539
9	Hungary	274,077



10	India	144,500
11	South Korea	56,990
12	Belgium	38,992
13	Lebanon	25,788
14	United Kingdom	22,013

According to Beneficiary Country - Banking Sector

"Descending order"

Order.	Beneficiary Country	Value in USD
1	United Arab Emirates	15,019,578
2	Bahrain	3,468,016
3	United States	1,450,000
4	Могоссо	1,222,172
5	Spain	532,519
6	France	284,539
7	India	144,500
8	Belgium	38,992
9	Lebanon	25,788
10	United Kingdom	22,013

4- Foreigners (salary transfers):

Accepted Coverage Requests

Foreign Transfers - Salaries

From 1/1 - to 30/11/2023

Order.	Entity	Value in USD
1	Costs Visa Fees - the Republic of Turkey Embassy of	21,731,052
2	Salary transfers for foreigners (102)	1,517,343
3	Transfer - Transfer of surplus sales to Tunisian services Flight	1,155,779
4	the State of Qatar - Visa Fees Costs Embassy of	3,083



According to Beneficiary Country - Foreign Transfers (Salaries)

Order.	Beneficiary Country	Value in USD
1	Turkey	21,774,035
2	Tunisia	1,217,933
3	Ukraine	253,432
4	India	205,107
5	Poland	185,437
6	Egypt	145,850
7	Bulgaria	135,736
8	Jordan	102,315
9	Philippines	91,661
10	Canada	43,510
11	Moldova	41,340
12	Sudan	41,000
13	Emirates United Arab	34,010
14	Germany	19,580
15	Syria	19,500
16	Bangladesh	18,796
17	Slovakia	14,000
18	Cameroon	11,890
19	Italy	11,402
20	Qatar	10,083
21	United States	10,000
22	Hungary	9,700
23	Iraq	6,740
24	France	4,200



Appendices

Accepted coverage requests for all sectors from 1/1 - to 30/11/2023:

- List of all beneficiary companies and factories
- Purchase Orders by Goods or Services
- Purchase orders by country of origin of goods or services and the beneficiary country.

Accepted Coverage Requests List of all Companies and Factories - Private Sector From 1/1 - to 30/11/2023

Order.	Company or factory	Value in USD
1	Toyota Libya Automotive and Spare Parts Trading and Import and Export	159,378,812
2	Al Naseem Food Industries	158,723,268
3	Tareeq Alkara Company for Importing Foodstuffs	128,600,493
4	Wadi Al-Kouf Company for Mills, Feed and Rice Mills	118,781,334
5	Africa Beverage Bottling Company	117,485,858
6	Doroob Libya Company for Importing Transportation Vehicles and Accessories	101,766,779
7	Al Bonyan Company for Smelting and Rolling Metals	83,482,558
8	Al-Jayed Food Industries Company	83,283,338
9	Alsharaq Allebee Company for Mills, Feed and Rice Mills	79,773,126
10	Al Mamoura Company for Importing and Distributing Foodstuffs	76,440,112
11	Aljuda Alalameyah Alola Company for Feed Industry, Flour Mills and Food Industries	73,537,882
12	Thel Ateen Company for the manufacture of dairy and its derivatives	67,452,000
13	Alwesam Adahabee Company for the manufacture of flour, mills, feed and rice mills	64,299,540
14	Al-Rayhan Company for Food Industry	60,651,341
15	Allebeyah Almotaheda Company for Bottling Beverages	59,411,242
16	Sama Al-Riyaf Company for importing foodstuffs, vegetables, fresh fruits, livestock and meat	59,107,764
17	Ibtahj Atabeeaa Company for Importing Foodstuffs	57,816,120
18	Almotahed Aljadeedd Company for Importing Tobacco, Cigarettes and Accessories	57,564,714
19	Almasbobat Company for Building Materials Industry	54,400,880
20	Aljahez Company for Importing Foodstuffs	54,222,090
21	Al-Jaid Food Industries Company	51,002,178
22	Saluk Company for the manufacture of feed of all kinds and mills	50,966,500
23	Trabulus Alkobra Company for the manufacture and packaging of tomatoes and foodstuffs	50,735,743
24	Al-Taj Alarekaah company for importing electronic and electrical appliances and their accessories and spare parts	50,717,618
25	Al-Rafiq Al-Amthal Company for Building Materials Industry	49,815,863

26	Al-Anhar Flour Manufacturing Company	48,492,600
27	Alpha Company for Mills, Feed and Food Industries	48,265,579
28	Al-Mawsim Company for Food Industries and Rice Mills	47,879,095
29	Alasalla Adahabyah Company for Mills and Rice Mills	46,611,351
30	Alfateh Aljadeed Company for the manufacture of cleaning materials	46,197,317
31	Al-Itqan Almotaqadem Company for Flour Industry	45,860,270
32	Adwaa Al Nayzak Company for importing electronic devices, electrical and non-electrical devices and materials and accessories	45,303,754
33	Nebras Al-Khair Company for Feed Industry and Grain Milling	44,996,761
34	Basmat Aljwada Company for Importing Foodstuffs, Livestock, Meat and Fruits	44,657,337
35	Asawahel Adahabyah Company for Importing Foodstuffs	43,556,603
36	Al-Saraya Al-Raqi Company for importing foodstuffs, vegetables, fruits, livestock and meat	42,799,627
37	Anaam Libya Company for Importing Feed and Supplements	41,850,000
38	Adwaa Afriqyah Company for the import of foodstuffs, livestock and meat	41,177,649
39	Nabth Alatlasee Company for Importing Livestock and Meat	40,888,373
40	Basmati Food Industries	39,877,779
41	Nawras Company for Feed Industry, Mills and Rice Mills	38,665,854
42	Al Mamoura Company for Food Industries, Mills and Feed	38,030,651
43	Alrawabi Adahabeyah Company for Importing Building Materials and Sanitary Materials	36,662,436
44	Tarbulus Alolaa Company for Mills and Fodder	35,757,490
45	Athemar Allebyah Company for Importing Foodstuffs	35,699,625
46	Tajoura Al Hayat Food Industries	35,065,300
47	Ishrakat Arabee Company for the manufacture and assembly of pumps	35,029,865
48	Al Sadd Alhadeeth Feed Manufacturing Company	34,587,777
49	Almostakshef Adoleyah Oil Services Company	34,503,073
50	Alboyoot Alkamelah Company for Importing Electronic Appliances	34,454,855
51	Al Waha Adaolyah Company for Grain Milling and Feed Industry	34,014,602
52	Al Taawun Factory For Feed Industry	33,964,656
53	Anwar Al-Madina Company for importing electrical and non-electrical appliances and materials and their spare parts	32,240,819
54	Al Mamoura Alola Company for Importing Foodstuffs	32,121,169
55	Safaa Al-Gouda Company for Flour Industry	31,600,250
56	Asahel Company for Importing Livestock and Meat	31,307,453

57	Rawafed Algethaa Company for Importing Foodstuffs	30,937,419
58	Haoth Shamal Afriqyah Company for the manufacture, desalination and bottling of drinking water	30,535,900
59	Al-Fadel Al-methalyah Company for importing raw materials	29,900,736
60	Al Mamoura Company for Agricultural and Animal Investment	29,865,172
61	Al-Mashareq Aljadeedah Company for Importing Foodstuffs, Meat and Frozen	29,505,603
62	Almadak Ateyeb company for importing foodstuffs, livestock and meat	29,333,713
63	Alqlaa Almotaaleqaa Company Building materials, paint, plastics and raw materials industry	28,520,012
64	Lamsat Alhayah Company for importing medical equipment, medicines, medical preparations, mother and child supplies	28,201,381
65	Majmoat Al-Imtiaz Company for Importing Means of Transport and Accessories	28,085,392
66	Ishbiliyah Company for Feed and Flour Industry	27,926,982
67	Hadrian Food Import company Ltd.	27,799,892
68	Shamal Almotawaset Food Import Company	27,309,288
69	Alsad Alalee Company for Electronic Devices Manufacturing	26,814,294
70	Sama Almarai Company for Mills, Feed Industry and Rice Mills	26,511,188
71	Libyan Wings Aviation J.S.C	26,477,268
72	Asawaead Company for Wood Industries	26,405,629
73	Ajwad Almoharekat company for importing cars	26,338,243
74	Adri Company for Importing Transportation and Accessories	25,925,399
75	Jazan Alhadetahh Company for Importing Electrical and Non-Electrical Appliances and Materials, Their Spare Parts and Electro Appliances	25,801,668
76	Gethaa Aneel Company for Importing Foodstuffs, Vegetables, Fresh Fruits, Livestock and Meat	25,576,800
77	Al Rammah Food Import Company	25,575,226
78	Almethaak Alhadeeth Company for PVC Industry	25,527,023
79	Alofok Company for Importing Mother and Child Supplies	25,440,102
80	Shams Alwatan Alola Company for Importing Electrical and Electronic Appliances, Accessories and Spare Parts	24,944,274
81	Beta Cleaning Materials Factory	24,662,134
82	Al Dhafra Allebeyah Company for the manufacture of feed and grinding of grain of all kinds	24,633,330
83	Al Sarab Aluminum Manufacturing Company	24,462,660
84	Aseel Al-Hurr Company for Aluminum Industry	24,402,862
85	Jood Almosam Aseel Al-Hurr Company for Aluminum Industry	24,233,500

86	Majmoat Almotahadah Company for Mills and Feed	24,042,834
87	Al Maisam Company for Importing and Maintaining Cars	23,911,038
88	Allebeeyah Alkobraa Company for the manufacture of semolina and flour	23,743,394
89	Mabrouka Food Industries Company	23,742,493
90	Bait Al-Nojoom Company for importing electrical and electronic devices and equipment and their spare parts	23,659,189
91	Judy Food Industries	23,392,111
92	Alketarat Company for Importing Industrial Raw Materials	23,310,787
93	National Tobacco Import Company	23,237,109
94	Al-Roken Al-Maliki Company for PVC Industry	23,047,221
95	Taif Food Import Company	22,939,424
96	Al Mekyal Kitchens Manufacturing Company	22,753,178
97	Al Salam Food Industries Company	22,640,000
98	Al-Nayzak Al-kadef Company for the import of electrical and non-electrical materials, their spare parts, electronic materials and an accessory	22,431,060
99	Tawasul Libya Company for Importing Electronics J.S.C	22,223,082
100	Al-Ikhtiar Company for PVC Industry	22,200,726
101	Al Samoud Company for Importing Household Materials	22,062,399
102	Al-Ikhtiar Company for PVC Industry	22,054,428
103	Alkteyar Alafdal company for importing electronic and electrical appliances	22,010,714
104	Jood Alola Company for Importing Raw Materials	21,671,916
105	Afak Algad Aljadded Company for the import of electrical and non-electrical devices and materials and spare parts	21,630,600
106	Alwethak Alawal Company for PVC Industry	21,555,048
107	Almaraee Alkasbaa company for mills, fodder and rice mills	21,444,593
108	Royal Company for Chemical Industries and Raw Materials	21,367,972
109	Al-Mutaleeq Company for PVC Industry	21,292,500
110	Al Khebra Shipping Agencies Company is a subsidiary of Natco Holding Company	21,187,325
111	Oras Aljadded Furniture Manufacturing Company	21,101,052
112	Sahem Group Company for Importing Raw Materials	21,082,223
113	Gamma Plastic Industry Factory	21,049,392
114	Alnakwaa Allebyah Company for Importing Foodstuffs	21,034,835
115	Boroj Royal Company for Importing Tobacco, Cigarettes and Accessories	21,024,797

	Sheryan Alhayah Company for importing all types of feed and supplements, agricultural	
116	equipment, animal seeds and crawling grinding	20,982,090
117	Alkteyar Alamthal company for aluminum industry	20,890,560
118	Alkuhoms Company for the manufacture of electrical and household materials	20,829,970
119	Alamat Almotawasset Company for Importing Means of Transport and Accessories	20,827,100
120	Atahadee Assamed Company for Mills and Feed	20,703,326
121	Aletezan Alamthal Company for Importing Raw Materials	20,672,857
122	Albayet Aljadeed Company for Electronic and Electrical Industries	20,570,520
123	Dar Almotakases Company for Importing Electronic and Electrical Appliances	20,547,434
124	Almobtaker Alhadeeth Company for the manufacture of PVC	20,270,241
125	Alayadee Adahabeyah Company for Steel Industries	20,188,346
126	Almadena Alhadedeyah Company for Importing Building Materials	20,099,626
127	Alrokon Alelektroni Company for the manufacture of electronic and electrical devices	20,003,354
128	Alicona Company for Kitchens Industry	19,732,949
129	Libya Alwataniyah Company for Building Materials and Furniture Industry	19,666,476
130	Wadi Alrabea Company for the production of flour and its derivatives	19,575,500
131	Al-Mumayzoon factory for the manufacture of doors and windows of aluminum and PVC	19,551,469
132	Mabrouka Food Import Company	19,495,165
133	Alpha Company for Importing Medicines, Medical Equipment, Medical Preparations and Mother and Child Supplies	19,495,153
134	Libya Al-Khair Company for Egg Hatching and Poultry Production	19,372,770
135	Al-Ishraq Al-Wa'ed Company for Steel and Plastic Industries	19,331,886
136	Al Kabtan Food Import Company	19,328,205
137	Alsafaeah Company for Aluminum Industry	19,272,588
138	Al-Akarem Company for importing electrical and non-electrical appliances and materials, their spare parts, electronic devices and	19,232,650
139	Al Mouja Company for Electronic Industries	19,181,760
140	Aramco Coating Factory	19,128,337
141	Al-Mutqen Aluminum Manufacturing Company	19,067,821
142	Alqalaa Adahabyah Company for Importing Building Materials	18,937,692
143	Atanmeyah Alzeraeyah Company for Egg Fertilization and Poultry Production	18,898,818
144	Al Sadd Company for Animal Feed Industry	18,885,550
145	Al-Ghoutat Company for Importing Tires and Tables	18,882,427

146	Alwrtikaa Almomayez Company for Food Industries and Mills Rice Mills	18,726,009
147	Afriqya Aljadeedah Al Mouja Company for Electronic Industries	18,246,420
148	Ghadames Air Transport Company J.S.C	18,112,187
149	Al-Araban Company for Importing Mother and Child Supplies	18,096,989
150	Kremed Company for PVC Industry	18,013,671
151	Al-Munajjid Company for PVC Industry	17,909,809
152	Jabal Al-Kouf Company for Importing Cars and Spare Parts	17,500,000
153	Zakharif Company for Furniture Industry	17,397,554
154	Alwatar Asenaeyah Company for the manufacture of electronic and electrical appliances	17,353,980
155	Keyan Company for the manufacture of water and oil factory supplies	17,136,977
156	Omega Company for Chemical Industries and Packaging Materials	17,077,700
157	Burniq Company for Importing Tobacco, Cigarettes and Accessories	16,998,897
158	Khairat Al-Ayadi Company for Importing Foodstuffs	16,920,100
159	Beta polymer factory for the manufacture of raw materials for chemical industries	16,818,868
160	Asayel Libya Company for Importing Building Materials, Sanitary Materials and Accessories	16,727,260
161	Al Diwan Factory For Plastic Industries	16,720,825
162	Noor Al Qamar Company for Electronic and Electrical Industries	16,717,220
163	Alwbdaa Adaeam Company for the manufacture and assembly of electrical appliances and electronic devices	16,716,073
164	Riyada Company for Chemical Industries and Raw Materials	16,697,245
165	Nawarat Libya Company for Importing Foodstuffs	16,469,679
166	Al-Jidar Allebeyah Company for Importing Means of Transport and Accessories	16,435,900
167	Alkaleej Aloal Company for Importing Machinery, Heavy Equipment and Spare Parts	16,360,541
168	Al-Sarraj Almodee Company for importing building materials, sanitary materials and accessories	16,292,976
169	Safari Company for the manufacture of building materials, paint, plastics and raw materials	16,171,549
170	Rakezat Albenaa Almotamayez Company for Importing Building Materials	16,131,852
171	Al-Marmar Al-Sati Company for Importing Building Materials, Sanitary Materials and	16,038,279
172	Accessories Dekheila Tourism Services Company	15,988,294
173	Alamsa Alakeraa factory for the manufacture of furniture from wood	15,843,897
174	Sakhr factory for cutting and forming marble	15,834,947
175	Riyada Company for Chemical Industries and Raw Materials	15,825,168
176	Almohtarefoon Furniture Manufacturing Company	15,816,531
177	Al-Omran Company for Importing Means of Transport & Accessories	15,812,677

178	ttahadee Alaoal Company for Paper and Cardboard Industry	15,722,731
179	Aboroj Alalee Company for Electronic and Electrical Industries	15,657,133
180	Al-Mateen Company for Importing Foodstuffs	15,638,229
181	Bonyan Libya Future Company for importing electrical and non-electrical appliances and materials, their spare parts and appliances	15,617,568
182	Sama Al-Khair Company for Importing Raw Materials	15,605,268
183	Al Maher Adaolee Company for Mills and Feed	15,565,000
184	Riyadh Food Industries Company	15,493,410
185	Anojom Albaydaa Company for importing electrical and non-electrical appliances and materials, their spare parts and electrical devices	15,476,951
186	Ajawad Alabyath Company for Importing Raw Materials	15,448,272
187	Albahr Alazrak Water Desalination and Bottling Company	15,421,000
188	Alholol Almotakamelah Company for Importing Medicines and Medical Equipment	15,355,486
189	Super Company for the manufacture of building materials, coatings, plastics and raw materials	15,279,820
190	Atamneyah Alhadeethaa Company for Steel Industries	15,147,865
191	Al-Doroob Company for the manufacture of bitumen, tar and insulators	15,138,304
192	Aldadaa Adahabee	15,089,210
193	Al Sareb Aluminum Manufacturing Company	14,940,457
194	Aleshrakaa Aljadeed Furniture Manufacturing Company Ltd.	14,889,164
195	Al Roken Aluminum Manufacturing Company	14,868,759
196	Yald Food Import Company W.L.L. is a subsidiary of Akakus Holding Company	14,775,000
197	Al Artal Company for Importing Industrial Raw Materials	14,652,481
198	Al Rabie Feed Industry Factory	14,649,000
199	Rose Company for Importing Electronic Devices, Accessories and Spare Parts	14,629,533
200	Al-Ahlam Company for the manufacture of sponges and mattresses is a subsidiary of Natco Holding Company	14,588,360
201	Sanad Company for Importing Electronic Appliances, Electrical and Non-Electrical Materials and Mobile Phone Devices	14,574,717
202	Al-Ajwad Alhadethaa Company for importing building materials, sanitary materials and accessories	14,568,085
203	Aljebal Company for Feed Industry	14,495,245
204	Alistifada Company for Information Technology and Installation of Surveillance Systems	14,468,525
205	Al-Raed Group Company for Importing Raw Materials	14,405,810

206	Aneel Alarabee Oil Services Company	14,400,000
207	Al-Amana Company for Importing Mother and Child Supplies	14,386,307
208	Aseel Company for the manufacture of diapers and tissue paper	14,262,114
209	Albahr Alazrak Water Desalination and Bottling Company	14,213,765
210	Alrabia Akafraa Company for Importing Foodstuffs	14,200,022
211	Bella Food Industries	14,147,470
212	An-Najah Araead Company for Engineering Industries	14,124,554
213	SAS Company for the manufacture of building materials and plastic coatings	14,110,151
214	Al-Mutamqel Company for PVC Industry	14,102,589
215	Ataleaa Feed Industry Company Ltd.	14,075,109
216	Alamedaa Almodeaa Company for Importing Building Materials and Sanitary Materials	13,963,983
217	Attahadee Aloal Company for Electronics Industry	13,963,125
218	Adekaa Company for the assembly and manufacture of electronics, electrical, various softwares, calculation systems and spare parts	13,947,255
219	An-Najah Company for Importing Building Materials, Sanitary Materials and Accessories	13,897,650
220	Al-Waha Company for Importing Foodstuffs, Livestock and Meat	13,798,620
221	Al-Raed Group Company for Importing Raw Materials	13,746,948
222	Safari Company for Importing Foodstuffs J.S.C.	13,682,010
223	Sunbulah Food Industries Company	13,673,600
224	Aljood Araead company for importing foodstuffs	13,645,431
225	Al-Jouf Factory for Paint and Pastes Industry	13,639,433
226	Anaforaa Araeaa Company for Food Industries	13,608,000
227	Atorab Allebee company for import of food and livestock	13,585,893
228	Almarea Alkadraa Company for the manufacture of all types of feed	13,500,000
229	Al-Hosn Al-Mateen Steel Industries Company	13,487,311
230	Al-Majal Al-Waseeda Company for the manufacture of electronic and electrical devices	13,462,851
231	Abwab Al Khair PVC Manufacturing Company	13,444,350
232	Al-Ishraq Al-Jadeed Furniture Manufacturing Company	13,415,804
233	Al Khaleejia Factory for manufacturing water and oil factory supplies	13,404,186
234	Badia Al Khair Company for Mills, Feed and Pasta	13,371,780
235	Al Bayan Complex Company for Building Materials and Petrochemicals	13,351,329
236	Afdal Aktiyar Company for importing maternal and child supplies	13,292,826
	/ I/ I Ø ·····FF···	, - ,

238	Aletar Al-Aman Company for importing transportation means and accessories	13,242,753
239	Al-Majd Al-Mutamayez Company for importing building materials and sanitary materials	13,211,748
240	Alelmeyah Company for importing medicines, medical preparations, and maternal and child supplies	13,177,781
241	Suluq Company for the manufacture of flour and its derivatives	13,142,500
242	Al-Nour Al-Tayeb Feed Industry Company	13,060,800
243	Almotakademoon Aleebeen Company for importing electronic and electrical devices, accessories and spare parts	13,058,979
244	Alwan Company for Paper and Cardboard Industries	12,994,725
245	Wadi Ghan Company for the manufacture of flour, wheat, fodder and its derivatives	12,888,000
246	Ajyal Al Ataa Al Wafer Company for importing foodstuffs	12,796,100
247	Al-Barahin Group Company for importing medical equipment, medical preparations, and maternal and child supplies	12,780,284
248	Al Rahba Alhadeethaa Company for importing electrical and non-electrical devices and materials and their spare parts	12,724,207
249	Al-Rowad International Transportation Company	12,635,614
250	Aljoda Araqeyah Alola company for the manufacture of feed and its derivatives	12,567,670
251	Seran Company for importing medicines and medical equipment	12,497,162
252	Al-Mabhar Kitchen Manufacturing Company	12,476,855
253	Al-Rasikhoon Al-Jadeed Company for the manufacture of building materials, sanitary materials and ceramics	12,476,077
254	Albaqaa Adahabeyah Company for manufacturing and assembling electronics and their spare parts	12,425,429
255	Matela Al Fajr Company for importing decorative materials, hardware, and cleaning materials	12,399,496
256	Anwar Manara Tripoli Company for importing household materials and electrical appliances	12,367,884
257	Rawasy Al-Amar Company for importing building materials	12,356,853
258	Makaseb Company for importing electronic devices, accessories and spare parts	12,345,632
259	Najma Al Khair Paper Industries Company	12,332,725
260	Al-Reem International Company for Importing Foodstuffs	12,306,366
261	Qalaa Wooden Industries Company	12,275,898
262	Bisan Company for manufacturing and assembling electronic and electrical equipment and software	12,236,655
263	Al-Khairat International Company for importing transportation means and accessories	12,211,446

264	Alofok Alazrak Company for importing electrical and non-electrical devices and materials, their spare parts and electronic devices	12,178,295
265	Eshdaa Company for the manufacture of electronic and electrical devices	12,175,600
266	Al Rabie Al Jadid Company for Importing Foodstuffs	12,172,383
267	Anajm Assatea Company for importing machinery, heavy equipment, supplies and spare parts	12,152,220
268	Almaharat Alola Furniture Manufacturing Company	12,116,181
269	Al-Raed Alleeneeyah Company for importing foodstuffs, livestock and meat	12,109,637
270	Al-Riyadh Alleeneeyah Company for importing transportation means and accessories	12,095,846
271	Al-Shfan Company for importing agricultural machinery, supplies and spare parts	12,087,039
272	Nawfeth Group Company for importing medical equipment, medical preparations, and maternal and child supplies	12,041,434
273	Alwarak Alabyad Company for Paper and Cardboard Industries	11,900,680
274	Dar Al Katkout Company for unloading fertilized eggs and producing and raising chicks	11,863,145
275	Al-Roya Al-Mumayyaza Company for manufacturing and assembling electrical and electronic appliances	11,814,395
276	Al-Barq Al-Madha Company for importing maternal and child supplies	11,754,437
277	Al-Kout Al-Jadeed Company for importing heavy machinery and equipment, their supplies and spare parts, and factory equipment and supplies	11,746,200
278	Al-Sarraj Al-Aali Company for importing building materials, sanitary materials and accessories	11,742,491
279	Al Naseem Gardens Food Industries Company	11,735,796
280	Atahadee Aloal Furniture Manufacturing Company	11,722,920
281	Sawaed Al Baraka Foodstuff Industry Company	11,670,000
282	Marmara Al-Andalus Company for importing building materials	11,634,975
283	Al-Jazeera Al-Oula Company for importing tires and tables	11,631,433
284	Al-Wisal Company for the manufacture of asphalt and oil insulation	11,622,351
285	Narang Company for Importing Raw Materials	11,614,215
286	Mafazat Shamal Almotawaset Company for importing cars, their spare parts, oils and accessories	11,601,029
287	Everest Food Industries Company	11,599,833
288	Qordoba Mills and Feed Company	11,599,768
289	Alnekat AljadeedahCompany for importing agricultural machinery, supplies and spare parts	11,551,208
290	Lamar Benghazi Plastic Manufacturing Company	11,502,681
291	Atoroq Alhadethaa Company for the manufacture of asphalt and insulating materials	11,491,695

292	Al Mashed Company for importing electronic devices, accessories and spare parts	11,490,676
293	AsahelAlmotaqadem Company for Importing Foodstuffs	11,420,515
294	Al-Yusr Al-Awal Company for the manufacture of dairy products and its derivatives	11,416,500
295	Al-Raeda Al-Mumaytaz Company for importing foodstuffs, livestock and meat	11,378,141
296	General Company for the manufacture of building materials, paints, plastics and raw materials	11,246,780
297	Al-Rasheed Company for the manufacture of electronic and electrical devices	11,159,150
298	Al-Maddad Al-Mutaddam Company for importing electronic devices and accessories	11,146,134
299	Sama Al-Dhahabia Company for the manufacture of building materials, sanitary materials and ceramics	11,078,664
300	Aleqleem Aljadeed Company for Importing Raw Materials	11,022,822
301	allamsat aljadidat Furniture Manufacturing Company	11,003,312
302	AlImtiaz Al-Afdal Company for importing electrical and non-electrical appliances and materials and their spare parts	10,953,088
303	AlMaamoura Poultry Hatchery Company	10,830,615
304	alliybiat lil'aghdhiat Company for importing foodstuffs, livestock and meat	10,783,910
305	Arous Al-Bayda Company for importing livestock and meat	10,771,395
306	niu nishan Company for importing cars, their spare parts and supplies	10,720,605
307	Tamar Hind Company for importing cars and their spare parts	10,705,277
308	Almis Company for importing medicines, medical preparations, and maternal and child supplies	10,657,658
309	Alhadith Company Al Hadit for the manufacture of food products and soft drinks	10,602,980
310	Alsiraj aleali Company for importing electrical and non-electrical devices and materials and their spare parts	10,553,830
311	Almuqayad alsarie Company for importing oils, tires and tables	10,535,626
312	Shamal albuhayrat Tobacco Import Company	10,507,500
313	Marsin Company for Importing Household and Electrical Materials	10,485,216
314	Alsayl blast Company for Plastic Industries	10,445,473
315	Shams Al Majd Company for importing building materials	10,397,703
316	Alshuwf aljadida Company for Importing Foodstuffs	10,357,269
317	Arkan Libya Furniture Manufacturing Company	10,336,030
318	Altawasul al'awal company for paper industries	10,315,076
319	Zahrat dimashq Company for importing transportation means and accessories	10,313,570
320	Albawadi alkhadra Company for Feed Production and Grain Milling	10,280,500
321	Dawli Company for the manufacture of building materials, paints, plastics and raw materials	10,274,610

322	Aljanah almudi' Company for importing electrical and non-electrical devices and materials and their spare parts	10,214,070
323	Sanaw aldawliat Company for Importing Foodstuffs	10,211,815
324	Alwasl alliybiat Company for Mills and Feed	10,200,000
325	Aihtimam Company for importing medicines, medical preparations, and maternal and child supplies	10,169,127
326	Al'iinjaz International Company for importing heavy machinery and its spare parts	10,158,290
327	Altaariq Steel Industries Company	10,146,355
328	Sadrat alkhalij Company for Importing Transportation Means and Accessories	10,143,196
329	Ard aleata Food Industries Company Ltd.	10,129,690
330	Albarakat Oil Refining and Bottling Company	10,005,920
331	Alfakhamat aldhahabiat Company for Flour Mills and Feed Industry	9,998,833
332	Makamin al'uwlaaFurniture Manufacturing Company	9,965,717
333	lidran Company for importing foodstuffs, livestock and meat	9,960,357
334	Jawharat al'iiemar Company for the manufacture of mills and feed	9,940,000
335	Rua alealamiat Company for the manufacture of food, beverages and water bottling	9,930,590
336	Rajas alealamiat Kitchen Manufacturing Company	9,917,232
337	Majmueat almashiat alhayat Company for importing foodstuffs, livestock and meat	9,897,500
338	Alrafiq aldaamin Company for Metal and Plastic Industries	9,877,170
339	Alzaahir alliybiu Company for importing jewellery, precious stones and precious metals	9,867,342
340	Alnama' alsaafi al'awal Company for the manufacture of aluminium, PVC and glass	9,850,640
341	Althiqat aldaayima Company for Importing Foodstuffs	9,823,349
342	Nasim aldawlia Company for Importing Foodstuffs	9,762,512
343	Alllwlw alburaq Company for Cleaning Materials Manufacturing	9,711,000
344	El maruna Company for Importing Raw Materials	9,694,980
345	Al fakhamat aldawlia Company for Metal Furniture Manufacturing	9,687,320
346	Alqawia Company for Mills, Feed and Pasta Industry	9,684,963
347	Almajmueat alruwaad Company for Melting and Forming Metals	9,642,889
348	AlRabie Company for the manufacture of sponge, upholstery and mattresses	9,617,080
349	Alalshuwf Company for Importing Foodstuffs	9,610,579
350	Aleadaat Company for importing industrial machinery and equipment	9,604,996
351	Mazaya alghad Paper Industry Company	9,600,000
352	AlFadil Company for Importing Tires	9,588,629

252	Alfash Company for Mills and Food	0 572 062
353	AlFath Company for Mills and Feed	9,572,962
354	Al barakat alsaafiat Company for importing medicines, medical preparations, and maternal and child supplies	9,557,323
355	Tarabulus lilsajaad Company for the manufacture of carpets and rugs	9,556,206
356	Alwadaq Company for importing medical equipment and maternal and child supplies	9,504,078
357	Qimam alsaahi Company for importing electrical and non-electrical materials and their spare parts	9,479,796
358	Dirsaf libya Company for the manufacture of ceramic, porcelain and sanitary materials	9,468,000
359	Al-munqila Company for Importing Foodstuffs	9,445,130
360	Al-majmueat aitiqan Company for the manufacture of cleaning materials	9,429,930
361	Ads Company for importing electrical and electronic devices and accessories	9,404,261
362	Al-Wadi Company for Mills, Fodder and Cereals	9,401,900
363	Rukn almusit Company for the manufacture of electronic and electrical devices	9,398,000
364	Lamsat 'iibdae Company for the manufacture of clothing, fabrics and textiles	9,377,000
365	Almasar al'awal Company for Importing Raw Materials	9,375,504
366	Alrawdat Aluminum and PVC Manufacturing Company	9,287,255
367	Majmueat alaimtiaz Company for importing agricultural machinery, supplies and spare parts	9,260,665
368	Blatinyum Company for importing raw materials	9,259,119
369	Alnuwr altayibCompany for Food Industries and Grain Milling	9,217,765
370	Alnajm aldhahabii Company for Manufacturing Heavy Machinery and Equipment	9,172,950
371	Great Hopes Company for Importing Foodstuffs	9,106,930
372	Eimad albilad Company for importing building materials	8,995,667
373	Alraayidat company for importing electrical and non-electrical appliances and materials and their spare parts	8,990,455
374	Altahadiy alkhalid aljadid Company for Food Industries	8,980,601
375	Alfilisbar al'alminyum Industry Company	8,970,902
376	Brayt altaeawuniat Company for importing building materials, sanitary materials and their accessories	8,928,952
377	Albina' alfaniyi Company for importing building materials, sanitary materials and accessories	8,903,709
378	Aljawdat Company for the manufacture of feed and poultry farming	8,885,490
379	Albibus Plastic Industries Complex	8,876,608
380	Jawahir nafisat Company for the manufacture of foodstuffs	8,856,800
381	Alkalimat almuftahiat Company for Importing Electrical Appliances and Materials	8,854,684

382	Al'amal Company for Importing Transportation Means and Accessories, Limited Liability Company	8,849,579
383	Altaqadum alduwaliat Company for importing electrical and non-electrical devices and materials and their spare parts	8,846,049
384	Alsahra alduwaliat 'Food Industries Company	8,812,239
385	Alqimat Industry Company	8,775,000
386	Altahaluf Company for Importing Livestock and Meat	8,772,914
387	Majmueat alfakhamat Company for Metal Melting and Forming	8,752,992
388	Aldharat Company for importing agricultural supplies and spare parts	8,694,592
389	Najmat alfursanCompany for Importing Foodstuffs	8,665,549
390	Arits jurub Furniture Manufacturing Company	8,659,000
391	Ealam al'aman Company for Importing Foodstuffs	8,626,362
392	Al-Amal Company for importing medicines and medical equipment	8,625,404
393	Almutahidat lilmurkabat Company for importing transportation means and accessories	8,577,588
394	kunuf Aluminum Manufacturing Company	8,554,149
395	Al-Rimal Company for importing maternal and child supplies	8,548,988
396	Altufayli alwataniat Company for unloading and raising poultry	8,546,238
397	Wahat alkhayr Company for importing electronic devices	8,473,300
398	khayrat aljud Company for importing agricultural machinery, supplies and spare parts	8,423,286
399	Awya aldawliat Aviation Company	8,414,538
400	Matahin rama Company	8,401,725
401	Tarabulus Company for Insulating Materials Manufacturing	8,400,529
402	Alliybiat aljadidat Company for Importing Cars and their Spare Parts	8,383,356
403	Alnaqa' alduwaliat Company for Importing Building Materials and Water	8,371,224
404	Al-Andalus Company for Refining and Packing Vegetable Oils	8,363,596
405	Majmueat alaitisalat aljadidat Company for importing raw materials	8,342,523
406	Al-Hakim Company for Importing Medicines and Medical Supplies	8,324,331
407	Alnajah Company for the manufacture of insulating panels and prefabricated houses	8,181,097
408	Mujmae matahin alkhuir, Feed and Food Industries Complex	8,175,000
409	Aldursaf Company for Marble and Granite Manufacturing	8,156,000
410	Watan almajd Company for Importing Foodstuffs	8,036,887
411	Alwaed Al-Mutamayez Company for importing electronic and household electrical materials	8,023,938
412	Aljirat alealamiatCompany for importing foodstuffs, livestock and meat	8,006,552

	1	
413	Matahin albawadi and Feed Company	7,992,050
414	Almaemurat alkubraa Company for importing foodstuffs, livestock and meat	7,970,000
415	Hutun Company for Importing Foodstuffs	7,965,444
416	Subar almiemariat Company for importing sanitary building materials and accessories	7,956,463
417	Afnan Company for importing jewelry and precious metals	7,905,920
418	Alnahj aliathimal Company for Food Industries	7,871,315
419	Altilal alliybiat Company for Importing Foodstuffs, Limited Liability	7,866,937
420	Tijan Company for the manufacture of electrical and electronic devices and materials	7,848,750
421	Alruwyat alhadithat Company for importing raw materials	7,846,683
422	Atimar almutahidat Company for Importing Foodstuffs	7,840,446
423	Alluwlw alealamiat Company for importing jewellery, precious metals and gemstones	7,839,268
424	Alluwlw alealamiatCompany for the manufacture of flour, fodder and rice mills	7,789,839
425	Dibaj almadinat Company for Importing Clothes and Textiles	7,755,000
426	Ajawid alkhayr Company for importing building materials and sanitary materials	7,750,000
427	Alfayidat aldhahabiCompany for Food Industries	7,707,161
428	Jrin land Company for importing agricultural machinery and equipment	7,666,641
429	Zahrat al'amal Company for importing agricultural machinery, supplies and spare parts	7,617,825
430	Diqat al'iikhtiar Company for importing electrical and non-electrical devices and materials and their spare parts	7,613,176
431	MaysanFood Industries Company	7,548,744
432	Rawafid almustaqbal Company for Importing Foodstuffs	7,545,295
433	Alrimal al'uwlaa Company for the manufacture of feed and its derivatives	7,500,823
434	Al'asas althaabit Company for General Contracting and Real Estate Investment	7,491,664
435	Alzaytunat aleasilat Company for Importing Foodstuffs	7,480,607
436	Al'amal altibiyat Company for importing medicines, medical equipment, preparations, and maternal and child supplies	7,455,435
437	Alnieam alealamiat Food Industries Company	7,455,000
438	kunuz libya Company for Mills, Feeds and Rice Mills	7,430,768
439	kunuz alsaahil Company for importing foodstuffs, livestock and meat	7,418,186
440	Almihrath alziraeii Company for importing agricultural machinery, supplies and spare parts	7,399,174
441	matahin adiwa' Flour Mills Company	7,353,320
442	Al'iitqan mubayil Company for importing electronics, electrical materials and spare parts	7,350,442
443	Rimas alliybiat Company for importing medicines and medical equipment	7,337,721

444	Masnae alrafieat lisinaeat al'abwab walshababik aluminum and PVC doors and windows	7,331,881
445	Ghaliat Food Industries Company	7,326,267
446	Bustan al'amalCompany for importing agricultural machinery, supplies and spare parts	7,313,140
447	Al'umam almutahidat Company for Printing, Publishing, Media, Paper Industries, and Packaging	7,275,517
448	Majmueat althiqat aldaayimat Company for importing foodstuffs, livestock and meat	7,271,107
449	Alyaqut lil'iintaj Company for Agricultural and Animal Production	7,232,056
450	Alliybiat alsarieat Company for Civil Aviation, Handling and Air Cargo	7,217,973
451	Siajma Company for the manufacture of building materials, paints, plastics and raw materials	7,210,500
452	Al'iintilaqat Company for importing workshop and factory equipment of all kinds	7,202,821
453	Albarqa Al-Bayda Oil Services Company	7,200,000
454	Raghad alhayaat Company for importing household materials, electrical and electronic appliances, and their accessories	7,186,644
455	Al-Iqut Food Industries Company	7,186,585
456	Alrihab Company for importing cars and their spare parts	7,185,148
457	Almaeali alwataniat Furniture, Doors and Windows Manufacturing Company	7,152,491
458	khayrat alwadi Company for importing agricultural machinery, supplies and accessories	7,140,940
459	Alrafieat Factory for Wooden Industries	7,107,038
460	Alyusr Company for Importing Raw Materials	7,093,050
461	Alyasamin Food Industries Company	7,064,289
462	Shueae al'iiemar Company for General Contracting and Real Estate Investment	7,035,000
463	Almiqdad Company for Importing Foodstuffs	6,999,918
464	Najm altalaqAl-Raqi Company for importing agricultural machinery and supplies	6,971,902
465	Alzahra Company for Importing Foodstuffs	6,961,292
466	Al'arij almutaqadimat Company for Importing Building Materials	6,948,300
467	Alyarmuk alhadith Factory for Aluminum and PVC Manufacturing	6,908,698
468	Alhayrat Company for the manufacture of electronic and electrical devices	6,877,476
469	Al'iinsha'at althaabitat company for the manufacture of kitchens and furniture	6,874,774
470	Alhisad aldaamin Company for importing machinery, agricultural supplies and spare parts	6,867,246
471	Alqaysar Company for importing building materials, sanitary materials and accessories	6,833,925
472	Almawadi alsihiyat Company for Sanitary Cotton Manufacturing	6,822,193
473	Al-Zahraa Foodstuff Industry Company	6,819,715
474	Alrahmat Company for importing medical equipment, medical preparations, and maternal and child supplies	6,811,952

475	Tatra alduwliat Steel Industries Company	6,761,363
476	Bular star Company for importing electrical and household materials and appliances	6,698,080
477	Arm tarabulus Company for importing foodstuffs, livestock and meat	6,674,213
478	Alsaahil almutahid Company imports heavy machinery and various means of transportation	6,671,140
479	Almasat Company for Importing Foodstuffs	6,664,484
480	Iilaf alealamiat Company for Importing Clothes and Shoes, a subsidiary of Elaf Al Oula Company	6,625,003
481	Al'iibdae Company for the manufacture of detergents, soap and their supplies	6,623,840
482	Al'anzimat almutaqadimat Company for importing electronic devices, their accessories and spare parts	6,618,986
483	Aklil Company for importing medicines and medical equipment	6,600,070
484	Alyam Company for Importing Foodstuffs	6,594,479
485	Gharb albahr al'abyad almutawasit Company for Importing Cleaning Materials	6,552,089
486	Alsafwat Company for importing electrical and non-electrical devices and materials, their spare parts and electronic devices	6,535,728
487	Alturbat almatin Company for Steel Industries	6,521,254
488	Shams aljazirat Company for importing electronic, electrical and non-electrical devices, their spare parts and accessories	6,511,285
489	Dar aleanud alliybiat Company for importing agricultural machinery, supplies, and other parts	6,503,341
490	Almutawasit Company for Feed Industry and Mills	6,450,000
491	Dar Al Salam Company for Importing Raw Materials	6,441,120
492	Al-Burhan Al-Awal Company for importing raw materials	6,440,256
493	Altamad Poultry Breeding and Hatchery Company	6,422,346
494	Alsaaqiat alhadithat Water Desalination and Bottling Company	6,419,300
495	Alnajah factory for making mesh sheets	6,393,735
496	Almukhtar Food Company for importing foodstuffs	6,355,743
497	Albina' almithalii Company for importing electrical and non-electrical devices and materials and their spare parts	6,331,643
498	Alhubub aldhahabiatCompany for the production of flour and its derivatives	6,330,000
499	Majmueat alkhalij alzaahir Company for Importing Foodstuffs	6,321,398
500	Alsaafi Company for importing electrical and non-electrical devices and materials, their spare parts and electronic devices	6,285,929
501	Tawasul alealam Company for importing electronic devices, their accessories and spare parts	6,275,227
502	Riad Libya Company for importing food supplies	6,263,356

503	Al maran Furniture Manufacturing Company	6,254,509
504	Zahrat alyasamin Company for importing agricultural equipment	6,236,743
505	Alastithmariat Company for Engineering Industries and Metal Forming	6,234,208
506	Maraya Food Company for importing food, livestock and meat	6,229,215
507	Alkhayl aldhahabiat Company for importing building materials, sanitary materials and accessories	6,198,316
508	Alnabd aljadid Company for importing raw materials	6,166,182
509	Alllyth aldhahabi Company for the manufacture of cleaning materials	6,160,524
510	Alazur Company for importing electrical and non-electrical devices and materials and their spare parts	6,158,180
511	Guraji Company for importing transportation means and accessories	6,150,832
512	Isaedi Company for Agricultural and Animal Production	6,145,287
513	Alraayid aldhahabiat Company for importing medical equipment, medical preparations, and maternal and child supplies	6,143,709
514	kian almumayaz Aluminum Industry Company	6,132,682
515	Najmat alsaahil Company for importing agricultural machinery, supplies and spare parts	6,123,067
516	Jawahir afriqia Company for importing foodstuffs, livestock and meat	6,117,624
517	Aljuhd Company for manufacturing and assembling pumps	6,110,850
518	Al'iietizan al'awal Company for importing factory spare parts and supplies	6,045,300
519	Alsamiq al'akhdar Company for importing agricultural machinery, supplies and spare parts	6,022,450
520	Shamal afriqia Company for Soap and Cleaning Materials Manufacturing	6,018,105
521	Ajyad libya al'uwlaa Company for importing building materials, sanitary materials and their accessories	6,016,014
522	AlrayisFactory manufactures wood furniture	5,970,356
523	Alnukhbat Company for the manufacture of dairy products and its derivatives	5,952,000
524	Almaqam alfarid Company for importing raw materials	5,949,756
525	Danat al'iibdae Company for importing maternal and child supplies	5,944,002
526	Majmueat almarwat Company for Mills, Feed Mills and Rice Mills	5,942,857
527	Aldalil alealamii Company for Food Industries	5,909,500
528	Suruh albahr al'abyad almutawasitCompany	5,895,532
529	Tamam albina' Company for the manufacture of building materials	5,889,800
530	Alzahra' Company for importing cleaning materials and perfumes	5,889,264
531	Alyaqin alduwliat Company for importing jewellery, precious metals and gemstones	5,877,147

532	Janan alkhayr Company for Importing Foodstuffs	5,871,391
533	Alfawakih almawsimiatcompany for the manufacture of agricultural equipment	5,859,150
534	Altawafuq alealamiat Company for importing electrical and electronic devices and accessories	5,850,000
535	Alsaarib Company for importing agricultural machinery and its spare parts	5,849,667
536	Luran Company for importing foodstuffs, livestock and meat	5,846,400
537	Qararat Company for importing jewellery, precious stones and precious metals	5,829,456
538	Mufaz muturz Company for importing transportation means and accessories	5,820,168
539	Sama alfakhamatCompany for Kitchen Manufacturing	5,816,308
540	Alzahra' alliybiat Food Industries Company	5,813,723
541	Mediterranean Star Company for Importing Raw Materials	5,796,120
542	Zad Company for importing raw materials	5,781,980
543	Eahd almahabat Company for Importing Foodstuffs	5,764,966
544	Alaimtiaz alhadithat Company for importing building materials, sanitary generators and their accessories	5,724,617
545	Takaful Company for importing raw materials	5,722,474
546	Gharghar Agricultural and Animal Investment Company	5,717,746
547	Wasal Company for importing electronic devices, electrical and non-electrical materials, and mobile phones	5,702,207
548	Al-Munir Company for importing cars and other parts	5,694,203
549	Alnuwran Company for Electronic and Electrical Industries	5,683,975
550	Alwadi lileuturat Company for importing foodstuffs, livestock and meat	5,612,054
551	Ruaa altaqadum Company for importing foodstuffs, livestock and meat	5,608,994
552	Wadi alkabir Company for importing seeds and agricultural supplies	5,580,000
553	Alqaleat Company for manufacturing aluminum and PVC doors and windows	5,568,983
554	Al-Mandar Al-Awal Company for the manufacture of feed and its derivatives	5,563,880
555	Qitiys Company for importing electrical and non-electrical devices and materials, their spare parts and electronic devices	5,561,371
556	Sadarat aljadidat Company for Importing Foodstuffs and Fresh Fruits	5,561,053
557	Al'aradi almarwiat Company for Importing Foodstuffs	5,559,921
558	AleimadCompany for importing medicines, equipment, medical preparations, and maternal and child supplies	5,544,468
559	Aljawharat Company for Importing Cleaning Materials, Limited Liability	5,538,519
560	Matin Company for Importing Cleaning Materials	5,521,757

564		F F04 042
561	Alaitihad alwatanii Company for Building Materials, Pipes and Steel Industries	5,504,043
562	Ajawid Company for importing agricultural machinery, supplies and spare parts	5,478,600
563	Albadil almumtaz Company for importing electronic, electrical and non-electrical devices, their spare parts and accessories	5,476,785
564	Labika Food Industries Company	5,474,427
565	AlmikyalCompany for manufacturing and assembling electronic, electrical and computer devices	5,464,490
566	Aljubil Company for Importing Raw Materials	5,460,096
567	Afaq almajarat Company for importing livestock and meat	5,438,735
568	Dar alyusr Food Industries Company	5,437,420
569	Sama' albahr al'abyad almutawasit Company	5,433,272
570	Al Wasl Al Munir Company for importing electrical and non-electrical devices and materials and other parts	5,430,837
571	Buyut aleizi jurub Company for importing building materials and electrical sanitary materials	5,406,073
572	Alduwliat Company for Importing Electrical and Household Materials	5,398,853
573	Tabuk Company for the manufacture of electrical and electronic devices and materials	5,393,200
574	Al-Fajr Al-Jadeed Company for grinding grains, flour manufacturing, and rice mills	5,375,000
575	Almajal alzaakhi Company for importing electrical and non-electrical devices and materials, their spare parts and electronic devices	5,369,400
576	Alsadadat Company for Agricultural and Livestock Production and Investment	5,361,550
577	Alqaleat alhadithat Company manufactures building materials, plastics and raw materials	5,325,100
578	Albarakat alduwliatCompany for importing foodstuffs, livestock and meat	5,320,605
579	Nahj aleasimat Furniture Manufacturing Company	5,320,102
580	Alhilal alduwliat Company for importing livestock and meat	5,316,349
581	Al jirat Company for importing foodstuffs, livestock and meat	5,309,000
582	Afaq General Trading Company	5,266,130
583	Bustan libya Company for Importing Foodstuffs	5,252,782
584	Anwar aleasimat Company for manufacturing cardboard of all kinds	5,215,500
585	Qasr alhamrayat Company for importing foodstuffs, livestock and meat	5,198,750
586	Alsadaqat alduwaliat Company for importing various means of transportation and their spare parts according to category No. 7	5,196,174
587	Alhadthat Company for information technology services and systems installation	5,158,831
588	Sultan Contracting and Supply Company	5,146,115

589	alraawy Company for the manufacture of dairy products and its derivatives	5,133,924
590	al'abnus Company for the manufacture of water hoses	5,121,331
591	Sarman Al-Khair Company for the manufacture of feed and its derivatives	5,121,300
592	Albadil aljadid Company for importing transportation means and accessories	5,104,000
593	Alhadayiq alhadithat Company for importing agricultural equipment	5,097,977
594	Aleafiat Company for importing medicines and medical equipment	5,064,906
595	Almuthalath lil'iinsha'at and Electrical Works Joint Stock Company	5,032,450
596	Rahbat Al Baraka Company for Importing Foodstuffs	5,025,971
597	Rawan al'amal Company for importing foodstuffs, livestock and meat	5,011,324
598	Albidae Company for importing electrical and non-electrical devices, materials, spare parts and electronic devices	4,982,255
599	Albidae Company for Importing Foodstuffs, Livestock and Meat	4,981,243
600	Altumuh alearabii Company for importing foodstuffs and fresh fruits	4,976,255
601	Atlas layinz Company for importing electrical and non-electrical devices and materials, their spare parts and electronic devices	4,973,700
602	Alziraeiat alduwaliat Company for importing agricultural equipment and supplies	4,970,798
603	Alealam almudi Company for importing electrical and non-electrical devices and materials and their spare parts	4,968,764
604	Altasnim Company for Importing Foodstuffs	4,960,824
605	Al-Sanda Wooden Industries Company	4,944,181
606	almubarmaj alhadith Company for importing electronic and electrical devices and accessories	4,931,004
607	almizan alwafi Steel Industries Company	4,923,540
608	aknu Company for Importing Foodstuffs	4,920,509
609	Aldaar alearabiat Company for importing foodstuffs, livestock and meat	4,909,125
610	Altaemir Company for importing building materials, sanitary materials and accessories	4,896,162
611	Alwathiqun almutadamin Company for importing electronic devices, their accessories and spare parts	4,879,998
612	Alwathiqun almuetadimin Company	4,875,000
613	Almurabiy factory for feed industry	4,864,000
614	Alwiqayat Company for importing medical equipment, medicines, medical preparations, and maternal and child supplies	4,858,716
615	Alrawaaqat Food Industries Company	4,820,519
616	Al badiat Company for the manufacture of building materials	4,788,643

647		4 705 274
617	Jud dayim Company for Kitchen Manufacturing	4,785,371
618	Jabal alnuwr Company for Importing Foodstuffs	4,771,796
619	Alaitisalat Factory for Wooden Industries	4,755,517
620	lilaf almutahidat alealamiat Company for importing clothing, footwear, textiles and leather goods	4,750,000
621	Alfayid Paper Industries Company	4,736,832
622	Qimat al'iibdae Company for Kitchen Manufacturing	4,671,652
623	Alianfiraj Food Industries Company	4,638,800
624	Zayn aldhahab Company for Contracting and Real Estate Investment	4,609,600
625	lisqat Libya International Plastic Industries Company	4,596,250
626	Alsinad Al-Awwal Furniture Manufacturing Company	4,583,350
627	Alghaydat Company for Importing Foodstuffs	4,577,597
628	Almasar Company for importing transportation means and accessories	4,558,559
629	Awasul alghad Company for Importing Foodstuffs	4,551,189
630	Alfirdaws Company for importing tractors, agricultural machinery and equipment	4,530,831
631	Tazweed Libya Company for Importing Foodstuffs	4,516,738
632	Jrin fild Company for importing agricultural machinery, supplies and spare parts	4,506,121
633	Alsaaqiat Company for importing foodstuffs, livestock and meat	4,492,739
634	Alsawaeid alsamra Company for importing building materials, sanitary materials and accessories	4,483,257
635	Al rawnaq Wooden Industries Factory	4,467,790
636	Aleawafi Company for Importing Foodstuffs	4,439,779
637	Alwahat almutajadidat Company for Importing Foodstuffs	4,427,997
638	Alsaahil algharbii Company for importing agricultural machinery, supplies and spare parts	4,416,972
639	Aleayn al'uwlaa Foodstuff Import Company	4,413,984
640	Alhuqul al'uwlaa Company for importing agricultural machinery, supplies and spare parts	4,405,825
641	Sama altaqadum Company for manufacturing doors, windows and decorations made of aluminium, PVC, wood and gypsum board.	4,368,446
642	Durub albayda' Company for importing agricultural machinery, supplies and spare parts	4,325,000
643	Al'usturat aldhahabiat Aluminum Industry Company	4,318,743
644	Hadayiq aljabal Company for manufacturing feed and grinding grains and their derivatives	4,305,000
645	Najmat almajarat Company for importing livestock and meat	4,297,089
646	Almayidat aljadidat Company for Importing Foodstuffs	4,256,694

647	Altiknulujia alealamiat Company for importing medicines and medical supplies	4,256,399
648	Suhul libya Company for importing foodstuffs, livestock and meat	4,253,722
649	Uwya aleulya Company for importing medical equipment	4,242,841
650	Almaediniat alliybiat Company for Steel Industries and Hangers	4,210,167
651	Jisr alkhalij Company for Importing Livestock and Meat	4,196,839
652	Shuruq libya Company for Importing Foodstuffs	4,155,883
653	Alsahm alealamiat Arrow Company for importing raw materials	4,154,445
654	Al'ufuq alealamiatCompany for importing decorative materials, hardware, and cleaning materials	4,148,313
655	Qimat aljabal Company for Electronic and Electrical Industries	4,148,075
656	Mayidat banghazi alkhayr Company for Food Industries and Grain Milling	4,140,000
657	Libya aljadidatCompany for importing cars and their spare parts	4,122,679
658	Almadinat misratat Company for the manufacture of paints, pastes and construction chemicals, affiliated with Al Madina Misurata Holding Company	4,119,364
659	Zuhur tarabulus Company for importing foodstuffs, livestock and meat	4,108,000
660	Anwar misratat Company for importing electrical and non-electrical devices and materials and their spare parts	4,094,844
661	Alqaleat alkubraa Company for importing agricultural supplies and spare parts	4,089,041
662	Rif Company for Importing Foodstuffs	4,062,111
663	al'alminium ealiat alkafa'a Company	4,060,945
664	Samana Company for Technical and Information Technology Services	4,052,850
665	Alshamal altibiyatCompany Limited for importing medicines and medical equipment	4,043,993
666	Al-Andalus Company for the manufacture of feed and its derivatives	4,040,877
667	Al-Etiraj Company for importing electronics, electrical and non-electrical materials, and mobile phone devices	4,037,773
668	Anabib misrata Company for manufacturing plastic pipes and accessories	4,023,793
669	Alwaha Company for the manufacture of paints, pastes and their supplies	4,013,958
670	Dalil albahr al'abyad almutawasit Company for Importing Livestock and Meat	3,999,385
671	Nabtun Company for the manufacture of paints and pastes	3,987,360
672	Samana Wooden Industries Company	3,986,420
673	Alkhibrat alsaydalaniatCompany for importing medicines and medical equipment	3,986,073
674	Abu budbus Factory for Manufacturing Plastic Empty and Household Materials	3,984,673
675	Alnukhbat alfarqiat Company for the manufacture of cleaning materials	3,983,050

676	Al'amir alliybiat Food Industries Company	3,968,635
677	Alrukn alhandasii Company for importing electrical materials	3,967,006
678	Asil Al-Muttamkin PVC Manufacturing Company	3,965,144
679	Uwniks Company for the manufacture of building materials, paints, pastes, plastics and raw materials	3,960,144
680	kimya' Company for the manufacture of building materials, paints, plastics and raw materials	3,953,664
681	Alhuqul Company for Importing Foodstuffs	3,920,978
682	Hiblu alealamiat Shipping Agencies Company	3,920,516
683	Almanarat Company for Equipment of Hospitals and Hotels	3,910,544
684	Alnibras Company for importing foodstuffs, livestock and meat	3,906,396
685	Alkian Company for Printing, Paper Industries, Packaging and Advertising Industry	3,898,010
686	Albadiat aleariqat Food Industries Company	3,890,072
687	Alyamamat Company for importing information technology and communications equipment	3,887,801
688	Almal almithalii lilghad for the aluminum industry	3,882,909
689	Easr albayinatCompany for importing building materials and accessories	3,862,440
690	Altasmim Company for importing electrical and non-electrical devices and materials and their spare parts	3,859,762
691	Al'abraj aleimlaqat Aluminum Manufacturing Company	3,851,941
692	Salalat Furniture, Doors and Windows Manufacturing Company	3,846,745
693	Almaraei alkhadra Company for food industries, grain milling and rice milling	3,840,000
694	Diwan alhubub Company for grinding grains and rice mills	3,800,000
695	Siul alkhayr Furniture Manufacturing Company	3,797,912
696	Almadar Company for importing agricultural machinery, supplies, equipment, spare parts, and irrigation and desalination systems	3,793,193
697	Nasim albahrMisurata Food Industries Company	3,792,750
698	Aljawdat alhadithat Company for Food Industries	3,791,600
699	Misahat aleamal Company for Aluminum Industry	3,790,516
700	Emal libia Grain Milling Company	3,783,000
701	Aemar factory for cutting and shaping marble	3,768,364
702	Alrimal Company for importing building materials	3,758,323
703	Al-Najm Al-Rifi Company for importing electronic and electrical devices	3,717,590
704	Nasaem Libya Company for importing decorative materials, hardware, and cleaning materials	3,715,621
705	Al-Aseel Food Industries Company	3,706,652

706	United Group Company for Importing Foodstuffs	3,697,552
707	New Taliah Feed Industry Limited Liability Company	3,690,000
708	Unique Communication Company for Importing Electrical Appliances and Household Materials	3,689,830
709	Al-Zain International Company for Importing Foodstuffs	3,687,624
710	Jusoor Al Nahda Company for importing foodstuffs, livestock and meat	3,684,463
711	Abu Shanab Company for Importing Foodstuffs	3,655,295
712	New Al-Zain International Company for importing medical supplies and equipment	3,646,121
713	International Company for Importing Medicines and Medical Equipment	3,615,171
714	Luminous Elite Company for manufacturing wooden and metal furniture and accessories	3,611,154
715	Royal Golden Company for importing electrical and non-electrical devices, spare parts and devices	3,609,500
716	Al-Najma Company for the manufacture of soap and cleaning materials	3,607,263
717	Al-Quds Company for the manufacture of plastic tanks and pipes	3,598,560
718	Al-Naseem Company for importing household and electrical materials	3,594,653
719	Al-Ittihad Al-Falahi Company for importing electrical materials and spare parts	3,583,821
720	Al-Adaraaj International Company for Building Materials Manufacturing	3,575,000
721	Nour Al Taqadum Company for Importing Foodstuffs	3,562,973
722	Al Maeda Al Raqiyya Company for Importing Foodstuffs	3,557,104
723	Southern Mediterranean Food Development Company	3,543,391
724	New Summit Company for Plastic Industries	3,536,426
725	Al-Mansour Company for the manufacture of asphalt and petroleum derivatives	3,535,432
726	Al-Rehana Food Industries Company	3,528,149
727	Twitter Company for importing electronics, electrical and household materials	3,517,795
728	Al-Kof Company for Importing Foodstuffs	3,506,927
729	Sama Libyan Company for importing foodstuffs, livestock and meat	3,506,508
730	White Sheets Company for Building Materials Manufacturing	3,502,279
731	New Desert Engine Company for importing transportation means and accessories	3,495,500
732	Rimal Libya Company for Communications and Information Technology	3,489,310
733	Libyan Specialized Medical Services Company	3,478,565
734	International Chemical Industries Company	3,472,951
735	Sama Baghdad Foodstuff Industries Company	3,439,400
736	Al-Marj Group Company for importing foodstuffs, livestock and meat	3,404,918
737	Al-Istiklal Company for Importing Foodstuffs	3,402,115

738	Al-Watan Fields Company for importing agricultural machines and their spare parts	3,390,633
739	Clear Future Company for importing maternal and child supplies	3,389,226
740	Al-Burj International Company for importing transportation means and accessories	3,386,120
741	Al-Nawafed Al-Asriya Company for the manufacture of PVC and aluminum	3,381,904
742	Sultan Al-Khair Company for Importing Foodstuffs	3,355,000
743	Delta United Company for the manufacture of packaging materials	3,347,795
744	Complete processing company for building materials industry	3,314,440
745	Sultan Al Baraka Company for Importing Foodstuffs	3,311,930
746	Comprehensive Motors Company for importing transportation equipment and accessories	3,309,548
747	Al-Atayeb Company for importing foodstuffs, livestock and meat	3,306,389
748	African Company for Importing Medicines, Medical Supplies and Equipment	3,297,952
749	Al-Takamul Al-Damen Company for importing foodstuffs, livestock and meat	3,290,136
750	Libya Mountains Company for importing heavy machinery and equipment, their spare parts, and factory equipment and equipment	3,289,063
751	Golden Galaxy Company for Foodstuff Manufacturing and Packaging	3,280,000
752	Brilliant Alabaster Company for importing raw materials	3,221,208
753	Al Sadd Al Jadid Company for the manufacture of feed and its derivatives	3,216,460
754	Jisr Al Wadi Company for Drinking Water Technology and Desalination	3,214,830
755	Aqwat Al Khair Food Industries Company	3,205,400
756	White Light Company for importing electronics and electrical materials	3,200,000
757	Excellence Company for assembling and manufacturing electronics, various programs and systems	3,193,130
758	Axir Al Afia Company for importing medical equipment and maternal and child supplies	3,188,880
759	Taqwa Company for importing equipment, devices, medical preparations, and maternal and child supplies	3,166,057
760	Al Rusayl Furniture Manufacturing Company	3,151,792
761	Golden Pill International Company for importing agricultural machinery and supplies, crops, fertilizers, harvesting and plowing	3,145,860
762	Mas Plastic Industries Company	3,144,250
763	Triangle Food Industries Company	3,140,296
764	Venus Oil Operations and Well Drilling Services Company	3,125,655
765	First Farms Company for importing livestock and meat	3,119,523
766	Optimal Mediterranean Company for Importing Heavy Machinery and Equipment	3,108,800

767	Lipo Plast Company for manufacturing molds, covers and food packaging materials	3,104,501
768	Al-Mustamal Company for Importing Foodstuffs	3,089,836
769	Burj Al Reef Company for importing building and sanitary materials	3,073,770
770	Libyan Express Aviation Services Company	3,073,764
771	Qalam Al-Mutamayzoon Company for importing stationery and office supplies	3,072,000
772	Toyor Al Jannah Company for importing books and stationery	3,062,168
773	Modern Horizon Company for importing raw materials	3,060,385
774	Yader Motors Company for importing transportation means and accessories	3,053,330
775	Al-Maawal Agricultural Company for importing agricultural machinery, supplies and spare parts	3,045,316
776	Al Funun Company for Importing Books and Stationery	3,017,012
777	Talia company for importing foodstuffs	3,012,125
778	Bin Taher Factory, manufacturing home and office furniture	3,005,092
779	Modern Advanced Company for the manufacture of software devices and training centers	2,999,450
780	Al-Hazel Al-Mutamayez Company for the manufacture of sponge and mattresses is a limited	2,996,056
	liability company	
781	New Steel Industries Company	2,994,498
782	Al-Taqadum International Company for Cleaning Materials Manufacturing	2,989,345
783	Al Lamsa Company for importing building materials, sanitary materials and accessories	2,985,200
784	Qemat Al-Izdihar Company for importing maternal and child supplies	2,982,233
785	Zahrat Al-Sidr Foodstuffs Manufacturing Company	2,978,050
786	Jerusalem Gate Company for the manufacture of feed, flour and grain milling	2,975,000
787	Al-Reyadah Steel Industries Company	2,969,647
788	Al-Yarmouk Company for Importing Foodstuffs	2,967,411
789	Sharjah Company for Importing Perfumes and Cosmetics	2,940,000
790	Al-Zad Al-Ala Company	2,933,948
791	Atlal Beladi Company for importing building materials	2,927,080
792	Ard Al Khairat Coffee Industry Company	2,920,992
793	Al-Qaisum Company for importing agricultural equipment and accessories	2,915,703
794	Sabeel Cleaning Materials Manufacturing Company	2,908,000
795	Karam Al-Khair Company for the manufacture of beverages and juices	2,900,000
796	Middle East Developer Company for Management Consulting, Training and Qualification	2,893,600
797	Aali Sidra Building Materials Company	2,884,312
798	Raboua Al Asimah PVC Manufacturing Company	2,880,290

799	Al-Rateel and Partners Company for manufacturing building materials and plastic pipes	2,879,911
800	Ajyal United Company for Importing Electronics	2,876,798
801	Al Rajas Agricultural Company for importing agricultural machinery, supplies and spare parts	2,872,923
802	Naeem Beladi Company for importing foodstuffs	2,869,671
803	Quality assurance company for importing foodstuffs, livestock and meat	2,864,709
804	Modern Coast Company for Importing Livestock and Meat	2,853,024
805	Al-Jawhara Industrial Company for the manufacture of aluminum and PVC	2,848,437
806	Shahad Al Madina Food Industries Company	2,834,779
807	Al-Mimar Al-Tam Company for importing electrical appliances and materials	2,811,754
808	Batta Company for importing electrical and non-electrical devices and materials, their spare parts and electronic devices	2,799,025
809	Al Sarkh Al Libyan Company for importing agricultural machinery, supplies and spare parts	2,793,450
810	Pharmacists Company for importing medicines and medical supplies	2,766,251
811	Amwaj Al Muheet Foodstuff Industry Company	2,763,180
812	Arzaq Mediterranean Company for importing foodstuffs, livestock and meat	2,753,216
813	Trabelsi Company for importing clothes, fabrics and textiles	2,742,057
814	Panorama Libya Feed Industry Company	2,740,000
815	Al-Ibriq Company for importing gold and precious metals	2,738,890
816	Al-Ghout Company for importing clothing, textiles and leather goods	2,722,563
817	Al-Nag Al-Kabir Company for importing foodstuffs, livestock and meat	2,701,785
818	Alam Al-Athqan Iron Manufacturing Company	2,700,000
819	Heart of the Ocean Company for importing foodstuffs, fruits, livestock and meat	2,697,486
820	Belhaj International and Partners Company for importing electrical and non-electrical devices and materials and their spare parts	2,683,934
821	Lareen Company for importing agricultural machinery, supplies and spare parts	2,676,230
822	Al-Zahra Company for importing medical equipment, medicines, medical preparations, and maternal and child supplies	2,669,099
823	Al-Mashreqa Company for Importing Animals and Birds	2,662,850
824	Al Fajr Company for Importing Foodstuffs	2,655,635
825	United Insurance Joint Stock Company	2,646,872
826	Knouf Aluminum Manufacturing Company	2,642,793
827	Sayed Food Company for importing foodstuffs, livestock and meat	2,633,052
828	Wahat Al Omar General Contracting Company	2,631,902

829	Libyana Company for importing medicines and equipment	2,631,487
025	New Communication Company for the manufacture of doors, windows and decorations made	2,001,107
830	of aluminium, PVC and wood	2,620,025
831	Aqar Al-Shifa Company for importing medicines and medical equipment	2,609,073
832	Al-Mawashi International Company for importing foodstuffs, livestock and meat	2,593,136
833	Al-Rabie Company for the manufacture of diapers, health care supplies and organizations	2,590,414
834	Rama Libyan Plastic Industries Company	2,588,600
835	Middle Tower Company for importing transportation means and accessories	2,572,718
836	Sila Foodstuff Industry Company	2,570,001
837	Al-Yaqeen Al-Khadraa Company for importing agricultural machinery, supplies and spare parts	2,567,385
838	International Prefabricated Buildings Company	2,567,344
839	Modern Babylon Company for importing clothes, textiles, shoes and leather goods	2,563,942
840	National Advance Company for importing building materials, sanitary materials and accessories	2,559,400
841	Qalaat Al-Mukhtar Company for importing computers and accessories	2,556,896
842	Nour Al-Kanari Company for egg hatching, breeding and poultry production	2,553,947
843	Wadi Bannour Food Industries Company	2,546,000
844	Titan Company for importing clothes, shoes, leather goods, textiles and carpets	2,522,913
845	Al Ain Al Sahra Company for Importing Foodstuffs	2,502,397
846	Al-Kays Plastic Industries Company	2,498,454
847	Al-Awael Group Company for the manufacture of home furniture	2,469,711
848	Dorsaf Company for importing building materials, sanitary materials and accessories	2,467,000
849	International Company for the manufacture of sweets and foodstuffs	2,464,404
850	Promising Falcons Company for importing foodstuffs, fresh fruits, livestock and meat	2,461,600
851	Delta Al Khair Company for importing building materials, sanitary materials and accessories	2,428,002
852	United Libyan Company for Wood Products Manufacturing	2,424,998
853	United Company for Aluminum, PVC and Decoration Manufacturing	2,397,614
854	Al-Saraya International Wooden Industries Company	2,393,693
855	Al Masar Libyan Company for importing foodstuffs, livestock and meat	2,391,049
856	Al Khairat Farms Company for Fodder Manufacturing and Grinding	2,370,000
857	World Technology Company for the manufacture of paper and plastic cups	2,360,450
858	Al Kail Al Wafi Company for importing foodstuffs, livestock and meat	2,360,344
859	Dana Metal Furniture Manufacturing Factory	2,352,207
860	Al Sahel Al Akhdar Company for Mills and Feed	2,345,855

	Al Dibuan Al Ithali Company for importing row materials fortant and in a second	
861	Al-Ribyan Al-Ithali Company for importing raw materials, factory operating equipment and supplies	2,334,020
862	Al Qalaa Company for Importing Agricultural Supplies, a joint stock company	2,329,630
863	Mediterranean Panorama Mills and Feed Company	2,328,000
864	Al-Fakherah Company for importing foodstuffs and fruits	2,320,244
865	Al-Joud International Company for Building Materials Manufacturing	2,300,523
866	Granada International Company for importing foodstuffs, livestock and meat	2,296,185
867	Al Wafeer Foodstuff Industry Company	2,292,304
868	Al-Salsal Company for importing foodstuffs and fresh fruits	2,282,325
869	Al-Anhar Company for importing electrical and non-electrical devices and materials, their spare parts, electronic devices, etc	2,271,028
870	Qarza Company for importing food supplies and fresh fruits	2,266,898
871	Al-Eithar Al-Dameen Company for importing foodstuffs, livestock and meat	2,249,213
872	Safe Frame Company for importing tires and tires	2,222,566
873	Sah Technology Company for importing stationery and tools	2,216,298
874	Al-Sandan Al-Mutaliq Company for the manufacture of foodstuffs and soft drinks	2,208,740
875	Al Ain Company for Food Industries, Water and Juice Bottling	2,205,592
876	Durub Al Rakhaa Company for importing food supplies	2,192,248
877	Bashaer Al-Zahraa Company for the manufacture of foodstuffs and soft drinks	2,181,150
878	Mediterranean Gardens Company for the manufacture of fodder, mills and rice mills	2,180,564
879	United Group Company for the assembly and manufacture of electronic and electrical devices	2,180,348
880	New company for importing raw materials	2,174,529
881	Al-Tarabut Company for the manufacture of doors, windows and geometric shapes	2,132,872
882	Cordoba First Company for PVC and Aluminum Manufacturing	2,131,420
883	Al-Zawia Nafz Company for importing oils and car accessories	2,123,900
884	Al-Bustan Al-Mazhar Company for importing foodstuffs, livestock and meat	2,122,361
885	Al-Asas Al-Raqi Al-Jadeed Company for importing building materials, sanitary materials and their accessories	2,118,500
886	Al Yusr Al Afdal Company, Las Vegas	2,105,427
887	Developers Group Company for Aluminum PVC Manufacturing	2,102,556
888	Al-Bareeq International Company for importing industrial raw materials	2,100,000
889	Al-Bashaer Company for Importing Electrical Materials	2,089,951
890	Elite Company for Industrial Investment and Packaging Materials Manufacturing	2,085,707

891	Arwad Company for importing automobile oils and greases	2,071,338
892	Directory of Places Company for importing electrical and non-electrical devices and materials, their spare parts and electronic devices	2,068,113
893	Al-Rateel Factory for Plastic Pipes Manufacturing	2,067,125
894	United Arab Company for Cleaning Materials Manufacturing	2,054,535
895	Hittin Company for importing transportation means and accessories	2,048,705
896	Al-Baskel Company for Importing Electrical and Household Materials	2,048,175
897	Al-Qalam Company for installation, maintenance and development of all types of systems	2,047,600
898	Al-Ghad Company for the assembly and manufacture of electronics, various software and their spare parts	2,033,118
899	Maida Al-Rahman Company for importing foodstuffs	2,019,490
900	Al-Bareeq International Company for the manufacture of electronic and electrical devices	2,015,000
901	Amazon International is the first to import electronic, electrical and non-electrical devices and accessories	2,015,000
902	Healthy Food Company for Importing Foodstuffs	2,012,045
903	Al-Taj Al-Mumayaz Company for Food Industries and Grain Milling	2,011,192
904	Afia Food Industries Company	2,002,000
905	Nile Basin Company for the manufacture of feed, mills and rice mills	2,000,488
906	Al-Laith Al-Oula Company for importing agricultural machinery, supplies and spare parts	1,997,150
907	Al-Barq Al-Sata International Company for the manufacture of building materials, sanitary materials and their accessories	1,992,900
908	Golden Treasures Company for grinding flour and its derivatives	1,989,000
909	International Textile Company for the manufacture of carpets and rugs	1,979,214
910	Integrated Communication Company for Importing Building Materials	1,974,537
911	Al-Marbi Company for manufacturing and grinding feed and its derivatives	1,969,500
912	Barqa Libya Holding Company	1,968,005
913	Sultan Plastic Industries Company	1,967,479
914	Shams Al Zahraa Food Import Company	1,965,569
915	Al-Founder Company for Importing Electrical Appliances, Materials and Spare Parts with limited liability	1,962,956
916	Al-Risha Al-Bayda Company for Animal and Poultry Investment	1,960,000
917	Manara Wazen Company for Food and Beverage Industry	1,954,001
918	New Al-Ghairan Furniture Import Company	1,948,256

919	Ras Al Magen Factory for manufacturing doors, windows and geometric shapes from aluminum and PVC	1,948,243
920	Dar Al-Tijara Company for importing foodstuffs, livestock and meat	1,947,209
921	Abu Waila Factory for Manufacturing Plastic Household Items	1,946,563
922	Al Safar Company for importing agricultural machinery, supplies and spare parts	1,938,350
923	Al-Daniya Al-Kubra Company for importing household and electrical materials	1,937,274
924	Al-Haram Company for the manufacture of paint and metal plastic containers	1,924,329
925	Modern Vision Company for importing household materials, appliances, electrical and non- electrical materials and spare parts	1,922,265
926	Al Harith Company for importing agricultural machinery, supplies and spare parts	1,917,825
927	Kayan International Company for Information Technology, Communications Systems, Systems and Technical Consultations	1,912,000
928	Sons Factory in Al-Hajj for manufacturing aluminum and PVC doors and windows	1,906,847
929	Jabal Al-Auras International Company for Building Materials Manufacturing	1,900,542
930	Golden Crown Food Company for importing food, livestock and meat	1,886,286
931	Al-Shehab Company for Importing Foodstuffs	1,884,078
932	Life Pharma Company for importing medical equipment	1,878,100
933	Qemat Al Sahab Feed Industry Company	1,869,700
934	Al-Sarai Factory for manufacturing aluminum doors and windows	1,867,750
935	Al-Jawhara Factory for the manufacture of plastic pipes	1,860,675
936	Akam Company for importing medical equipment and maternal and child supplies	1,850,761
937	Afif Company for Importing Foodstuffs	1,836,349
938	Al-Omran Company for the manufacture of iron in all its types and shapes	1,832,602
939	Al Haramain Perfume Company for importing foodstuffs and fresh fruits	1,832,422
940	Al-Abanos Furniture Manufacturing Company	1,830,088
941	Arzaq Al-Khair Foodstuff Industry Company	1,828,110
942	Taj Aviation Company	1,825,903
943	Thamarat Al Khair Company for importing food supplies, livestock and meat	1,816,302
944	Al-Tariq Company for importing agricultural supplies	1,811,993
945	Al-Rawas Modern Company for Manufacturing Building Materials	1,805,934
946	Union Electronics Company for importing electronic and electrical devices	1,804,775
947	Al-Wisal Modern Food Industries Company	1,800,000
948	Elaf International Company is the first to import clothing, textiles and leather goods	1,800,000

949	Al-Murshed Group Company for Importing Transportation Means and Accessories Limited	1,799,312
950	Bir Lias Company for importing agricultural machinery, supplies and spare parts	1,799,009
951	Ahdath Almoharekat Company for importing various means of transportation and their spare parts	1,797,400
952	Al Mazraa International Company for Importing Foodstuffs	1,783,600
953	Silver Shine Company for importing electrical and non-electrical devices and materials and their spare parts	1,761,750
954	Al-Afdal Company for Feed Industry	1,758,900
955	Al-Ejmaa Company for importing household and electrical materials	1,756,795
956	Al-Laqeel Company for importing electrical and non-electrical materials and their spare parts	1,752,007
957	Atlas Company for importing electronic, electrical and household appliances	1,748,961
958	Al-Salwa Company for Food Industries, Water Technology, and Plastic Moldings Manufacturing	1,740,357
959	Libya Poultry Company for raising, packing and marketing poultry	1,736,030
960	Al-Omran Al-Baher Company for importing building materials, sanitary materials and accessories	1,734,651
961	Modern Idea Company for Importing Foodstuffs	1,732,471
962	Al-Wessam Health Company for importing medical equipment	1,713,104
963	Aramex Libya Courier Services Company	1,705,274
964	Al Wahad Company for Importing Medical Equipment	1,702,648
965	Al-Quwairi Steel Industries Company	1,691,750
966	Four Directions Company for Importing Medical Equipment	1,683,357
967	Silver Pill Company for importing agricultural machinery, supplies and spare parts	1,675,000
968	Future Vision Company for Importing Foodstuffs	1,672,320
969	Sadeem International Company for importing foodstuffs, livestock and meat	1,668,101
970	Matale Al Fajr Company for importing medicines, medical preparations, and maternal and child supplies	1,667,943
971	Silver Pill International Company for importing agricultural machinery and supplies, harvesting, fertilisers, harvesting and plowing	1,656,000
972	Al-Ragheed International Company for importing foodstuffs, fruits, livestock and meat	1,654,629
973	First luxury construction company for manufacturing building materials	1,650,750
974	Sahel Al-Fadil Abu Omar Company for importing agricultural machinery, supplies and spare parts	1,646,859
975	That Al-Rimal Company for Importing Foodstuffs	1,645,557

976	Baraem Al-Zahraa Company for importing agricultural materials, machinery, supplies and spare	1,644,989
570	parts	כטכ,דדט,ו
977	Engineering Development Company for Trailer Manufacturing	1,640,604
978	Al-Batnan Company for Importing Veterinary Medicines	1,635,481
979	Al-Bayader Al-Khadra Company for importing various means of transportation and their accessories	1,634,557
980	Healthy Paths Company Lasti	1,631,224
981	Al-Sanabel Al-Khadraa Company for Iron and Corrugated Steel Industries	1,630,380
982	Al-Radwan Company for Importing Medicines	1,628,099
983	Al-Basha Company for importing foodstuffs, livestock and meat	1,615,785
984	Al-Morouj Kitchen Manufacturing Company	1,615,349
985	Al-Zahaa Company for Importing Foodstuffs	1,615,188
986	Al-Qafila Insurance Joint Stock Company	1,604,557
987	Al-Adhamah International Company for Importing Livestock and Meat	1,604,503
988	Al-Ahram Libyan Company for PVC Manufacturing	1,600,122
989	Perfect Family Food Industries Company	1,599,321
990	Akakus Al Janoub Company for Importing Medical Equipment	1,596,372
991	Agricultural Competition Company for importing agricultural machinery, supplies and spare parts	1,593,790
992	Al Narges International Company for importing maternal and child supplies	1,583,551
993	Dar Al-Joud Company for the manufacture of cardboard, bags and paper envelopes	1,581,640
994	Al-Jawhara Feed Industry Company	1,575,000
995	Renewed Cadres Company for the manufacture of kitchens	1,572,315
996	Al-Sabil Al-Masoma Company for importing agricultural machinery and its spare parts	1,569,404
997	Orient Perfume Company for importing cleaning materials	1,565,654
998	Biological Sciences Company for Medical and Laboratory Services Shareholding	1,562,828
999	Al-Dakka Al-Amna Company for importing transportation means and accessories	1,562,609
1000	Rahma Libya for manufacturing agricultural machinery, equipment and supplies, assembling and installing electrical generators	1,548,065
1001	Al-Tajdid Company for the manufacture of PVC	1,544,358
1002	Mateen Company for importing maternal and child supplies	1,543,735
1003	Advanced Scientific Technologies Company for importing scientific devices, laboratories and equipment	1,538,748

1004	Al-Khair Al-Rafi Company for Kitchen and Furniture Manufacturing	1,529,034
1005	Fares Networks and Information Technology Company	1,528,225
1006	Cavalos Shipping Agencies Company	1,526,095
1007	International Factory for Tile Manufacturing	1,525,614
1008	The first Libyan National Company for Wooden Industries and Furniture Manufacturing of all kinds	1,524,168
1009	Ajyal Food Industries Company	1,520,000
1010	Fares Distinguished Company for importing equipment, medicines, medical preparations, and maternal and child supplies	1,518,700
1011	Al-Maham Company for Importing Foodstuffs	1,506,977
1012	Darb Al Safia Company for importing medical equipment	1,502,431
1013	Kastmouni Wooden Industries Company	1,500,700
1014	Oslin Company for importing medical equipment, devices, preparations, and maternal and child supplies	1,496,578
1015	Al-Tamayoz Al-Arabi Company for importing building materials, sanitary materials and their accessories	1,492,831
1016	Al Buhaira Company for Importing Cleaning Materials	1,491,375
1017	Rand Food Industries Company	1,489,867
1018	Development Company for importing petroleum machinery and equipment	1,478,907
1019	New Companions Company for importing agricultural machinery, supplies and spare parts	1,476,004
1020	International Distinguished Company for Importing Transportation Means and Accessories	1,474,010
1021	Al-Khaleej Al-Zahir Foodstuff Industry Company	1,472,411
1022	Burniq Company for Technical and Information Technology Services	1,471,407
1023	Jisr Al Thahab Group Company for General Contracting and Real Estate Investment	1,470,000
1024	Lathron Company for the manufacture of cosmetics and household chemicals	1,463,042
1025	Al-Remas Medical Company for importing medical equipment	1,456,005
1026	Al-Diaa International Company is the first to import electrical and non-electrical devices, materials, spare parts and machinery	1,451,246
1027	MAFCO General Contracting and Real Estate Investment Company	1,449,505
1028	Andra Company for manufacturing cleaning materials	1,449,455
1029	Al-Kawthar Company for importing cleaning materials, decorative materials, and hardware	1,443,890
1030	Libyan Group Company for importing air conditioning and heating systems	1,442,034
1031	Wild Flower Company for importing agricultural materials, machinery, supplies and spare parts	1,436,726
	1	

1032	That Al-Buruj Aluminum Manufacturing Company	1,430,134
1033	Al Khayyam PVC Manufacturing Company	1,429,758
1034	United Arab Company for importing medical equipment and supplies	1,425,846
1035	Mafakhrat Al Ard Company for importing transportation means and accessories	1,418,730
1036	The first global vision company for the manufacture of agricultural and iron equipment	1,416,472
1037	Manara Shahat Aluminum Factory	1,415,071
1038	Gulf Shoes Manufacturing Factory	1,413,738
1039	Marhaba Company for Importing Foodstuffs	1,406,341
1040	Next Generation Company for importing medicines and medical equipment	1,404,854
1041	My paint manufacturing factory	1,396,575
1042	Beyout Al Ezz Company for Building Materials Manufacturing	1,394,633
1043	Al-Sunbula Al-Fariqa Company for Importing Foodstuffs	1,381,799
1044	Hittin International Company for importing raw materials	1,378,000
1045	Nour Trabes Company for the manufacture of doors, windows, aluminum, PVC and accessories	1,373,062
1046	Shams Al Khaleej Golden Company for importing foodstuffs, livestock and meat	1,369,497
1047	Al-Ejtihad Company for importing electrical and non-electrical appliances and their spare parts	1,360,028
1048	Al-Manhal Company for importing medicines, medical preparations, and maternal and child supplies	1,358,936
1049	Golden Farm Company for Agricultural and Animal Investment and Production	1,357,345
1050	Crochi Company for Aluminum and PVC Manufacturing	1,350,413
1051	Essam and Partners Coffee Manufacturing Company	1,336,869
1052	Nour Al-Istaqama Company for importing medicines, preparations, medical equipment, and maternal and child supplies	1,336,772
1053	Tadawul Financial and Electronic Brokerage Company	1,335,775
1054	Al Majdoub Factory for Cutting and Shaping Marble	1,333,040
1055	Jusoor Trading Company for importing food supplies and live animals	1,331,276
1056	Libya International Company for the manufacture of aluminum and PVC doors and windows	1,327,264
1057	Jawharat Ourika Company for importing foodstuffs, livestock and meat	1,322,031
1058	Bait Al-Corn Paper Industries Company	1,320,774
1059	Al-Shifa Company for importing medicines and medical equipment	1,315,829
1055		
1060	Renewed Golden Eagle Company for importing electrical and household materials	1,311,218

1062	Al-Emkiyat Company for importing electrical and non-electrical devices and materials, their spare parts and electronic devices	1,306,831
1063	Seoul Steel Industries Factory	1,300,557
1064	Al-Mansour Company for the manufacture of baby diapers	1,293,040
1065	Royal Palace Company for importing medical equipment, medicines, medical preparations, and maternal and child supplies	1,288,679
1066	New Icon Company for Importing the Manufacture of Mobile Hooks and Boots	1,288,271
1067	Rabie Libya Al-Zahir Company for importing transportation means and accessories	1,283,040
1068	Kona Company for Importing Foodstuffs	1,262,137
1069	Friends Company for preparing and assembling engines, trucks and trailers	1,256,945
1070	Fayoumi Feed Industry and Grain Milling Company	1,253,411
1071	Danube Company for Importing Foodstuffs	1,253,070
1072	Good Benghazi Company for Importing Foodstuffs	1,246,608
1073	Marjan Al Bahr Company for importing frozen fish, livestock and meat	1,246,564
1074	Badia Al Sahara Company for importing transportation means and accessories	1,244,996
1075	Al-Zawia Oil Company for mixing and bottling mineral oils	1,241,194
1076	Ahl Al Dar Company for importing building materials	1,240,700
1077	Across the World Company for Importing Building Materials	1,239,739
1078	Libya Fashion Company for clothing, haberdashery and leather goods	1,238,686
1079	Azad Company for Importing Medical Equipment	1,238,422
1080	Abwab Al Fath Company for importing stationery and office supplies	1,235,673
1081	Verona Company for importing foodstuffs, livestock and meat	1,231,242
1082	Al-Masdar Al-Akeed Company for importing foodstuffs, livestock and meat	1,229,575
1083	Al Amal Medical Group Company for importing medicines and medical equipment	1,215,876
1084	Al-Muhit Company for importing electrical and non-electrical devices and materials and their spare parts	1,212,291
1085	Al-Ettijahat Company for Mills and Feed	1,210,266
1086	Shams Al Badiyah Paint Industry Company	1,204,731
1087	Quwat Al-Fulad Company for manufacturing hangars, prefabricated houses, and metal forming	1,200,810
1088	Al Sahm Al Lamaa Company for importing building materials and sanitary materials	1,194,976
1089	Libyan Ocean Company for importing building materials, sanitary materials and accessories	1,186,591
1090	Al-Bonyan Al-Aali Company for the manufacture of steel, aluminum and PVC doors and windows	1,183,910

1091	Arzaq Al Watan Company for importing foodstuffs, fruits, livestock and meat	1,182,401
1092	International Group Company for Importing Medical Equipment	1,179,250
1093	Wadi Arm International Company for importing cars and their spare parts	1,173,766
1094	Dar Al Khebra Company for importing cars and their spare parts	1,159,718
1095	Amjad Al Thani Factory for Cleaning Materials Industry	1,158,420
1096	Sorouh Libya Company for importing foodstuffs, livestock and meat	1,157,100
1097	First International Food Industries Company	1,155,388
1098	Rabei Al-Darb Company for importing transportation means and accessories	1,151,683
1099	Al-Kof Company for the manufacture of all kinds of furniture	1,143,179
1100	Mafaza Petrochemical Industries Company	1,139,833
1101	Al-Azima Company for Importing Foodstuffs, a joint-stock company	1,130,693
1102	Al-Burhan International Company for Importing Foodstuffs, Livestock and Meat, Limited Liability Company	1,125,710
1103	Nokta altawsel Company for Informatics and Technology	1,125,000
1104	Al-Namaa Al-Falahi Company for importing agricultural materials, supplies and spare parts	1,119,149
1105	Al-Saba Al-Khadraa Company imports agricultural supplies and machinery	1,115,000
1106	Magmuat alkaleg Company for Building Materials and Clinker Grinding	1,109,366
1107	Al-Kahf Company for importing foodstuffs, livestock and meat	1,093,979
1108	Tadawul Electronic Technology Joint Stock Company	1,092,728
1109	Almadaq alaker Company for importing foodstuffs, fruits and vegetables	1,092,533
1110	Roh libya Company for importing medicines, equipment, medical preparations, and maternal and child supplies	1,092,209
1111	Al-Dafniyah Factory for manufacturing drip irrigation hoses	1,090,571
1112	Beit Al-Ezz Company for importing electronic devices	1,085,160
1113	Alsanneun almutamizon Company for Foodstuffs Manufacturing	1,085,050
1114	Al-Ayadi Company for Building Materials Manufacturing	1,081,521
1115	Alwateqa alasela company for importing means of transportation and their accessories	1,079,672
1116	Al-Tabadal Company for importing means of transportation and equipping workshops	1,078,814
1117	Afaq Al Tatweer Company for Aluminum and PVC Manufacturing	1,066,111
1118	Al-Sata Company for importing transportation means and accessories	1,065,039
1119	Alshames alsata Food Industries Company	1,060,000
1120	Altanmia Company for Plastic Pipes Manufacturing	1,056,449
1121	Alroia alalamia Coatings and Pastes Company	1,050,861

1122	Najma Al Diyaa Paper Industries Company	1,050,000
1123	Najma Al Diyaa Company for importing food supplies	1,050,000
1124	Branch of albaher almotawset Aviation Company Limited / Maltese	1,048,765
1125	Almahseel alzeria Company for importing food materials	1,042,964
1126	Al-Abbar Company for the manufacture of fibres, synthetic fibers and furnishings	1,036,463
1127	Alamem alebda Medical Equipment Company	1,036,154
1128	Kubara altaqnia Company for importing communications and computer equipment	1,035,848
1129	Magmut Al-Safrani Company for the manufacture of doors and home furniture	1,033,517
1130	Rukn Al-Diaa Company for importing electronic devices and electrical materials	1,030,125
1131	Mourouj Libya Company for importing agricultural machinery, supplies and spare parts	1,030,000
1132	Al-Takamul Factory for the manufacture of corrugated sheet metal	1,029,335
1133	Hittin International Company for the manufacture of gold, silver and precious metals	1,027,076
1134	Hten alalamia Company for Paints and Pastes	1,021,799
1135	Wahat Al-Asimah Company for Importing Foodstuffs	1,018,310
1136	Al-Bahra Company for Building Materials Manufacturing	1,015,588
1137	Al Dhafra Company for importing medical equipment and maternal and child supplies	1,011,442
1138	Alkadra Zaytouna Company for importing agricultural machinery, supplies and spare parts	1,011,360
1139	Al-Rowad Factory for Aluminum and P.V.C	1,011,037
1140	Aghadia Libya Company for importing livestock and meat	1,006,198
1141	Al-Hajj factory for manufacturing mats and accessories made of plastic and aluminium	1,003,841
1142	Al-Jusoor Company for importing agricultural machinery, supplies and equipment	1,001,354
1143	CAPS Company for Importing Raw Materials	1,000,550
1144	Altaqseet almorah Company for importing building materials	1,000,000
1145	Silfium Company for Importing Medical Equipment	995,485
1146	Najmat Al Sahel Company for the manufacture of agricultural and plastic equipment and supplies and corrugated sheet metal	993,209
1147	Qarnab Company for importing cars, their spare parts, oils and greases	992,650
1148	Aber alalem Furniture Manufacturing Company	992,106
1149	Al Madaen PVC Manufacturing Company	990,215
1150	Mansoura Company for Importing Foodstuffs, a joint stock company	976,903
1151	Al Rabie Factory for Cleaning Materials Manufacturing	972,125
1152	Libya Hurra Company for importing generators, electrical machines, equipment and their spare parts	971,005

1153	Alraqem alawl Company for Importing Electrical and Electronic Appliances	971,000
1154	Atlas alalmia Company for Importing Medicines	963,821
1155	Al Rayyan Al Fakher Company for Importing Foodstuffs	962,530
1156	Afaq Al-Ghad Wooden Industries Company	960,728
1157	Remas aldawlia Company for importing gold, silver, jewelry and precious metals	960,184
1158	Al-Nisr Company for importing medicines and medical equipment	956,043
1159	Alenma alhadita Company for the manufacture of glass, aluminum and PVC	953,319
1160	Al Mizan al Thahabial alhadeta Company for Building Materials Manufacturing	949,274
1161	Toobe Company for importing various means of transportation and their accessories	945,000
1162	Alasema alalmia Company for importing cars and their spare parts	945,000
1163	Al-Fardas Company for Importing Foodstuffs	943,442
1164	Libya Baytna Company for importing building materials, sanitary materials and accessories	941,491
1165	Belhaj alalamia Company for the manufacture of doors, windows and decoration supplies	941,117
1166	Argan Company for importing medicines, medical preparations, and maternal and child supplies	938,809
1167	Qasr Al-Sadir Company for importing ceramics and building materials	938,623
1168	Russell Food Industries Company	938,183
1169	Al-Rasika Company for importing building materials, sanitary materials and accessories	933,891
1170	Al-Qastas Company for importing foodstuffs, livestock and meat	930,979
1171	Al-Mushafir International Company for Information Technology and Protection Systems	930,750
1172	Sovana Company for importing foodstuffs, livestock and meat	930,516
1173	Al-Rimal Company for importing foodstuffs, livestock and meat	930,298
1174	Mega Sport Company for importing clothes and shoes	923,736
1175	Almalika aldahabia Company for importing maternal and child supplies	923,261
1176	Al Sharq Company for importing electrical and non-electrical appliances and materials and their spare parts	922,096
1177	Visa Libya Company for importing generators, electrical and non-electrical devices and equipment	920,000
1178	Al-Waleed Company for importing foodstuffs, livestock and meat	915,380
1179	Al-Samt Company for importing medicines, medical equipment, medical preparations, and maternal and child supplies	913,626
1180	Al-Shamala Al-Oula Company for importing medical equipment, medical preparations, and maternal and child supplies	905,328
1181	Al Reyadah International Company for Importing Building Materials	902,968

1182	Attar Al-Ward Company for Chemicals and Cleaning Materials Industries	896,080
1183	Al-Sadaqa Al-Rasika Company for importing agricultural machinery, supplies and spare parts	892,500
1184	Al Dhahia Mills and Feed Company	892,000
1185	Al-Sari International Communications and Technology Services Company Limited	888,931
1186	Al-Wadi Company for importing building materials and sanitary materials	885,062
1187	Qasr Al Mahmoud Company for importing foodstuffs, livestock and meat	880,393
1188	Emaar Steel Industries and Corrugated Sheet Company	879,485
1189	Mutalaa Communications and Technology Company	873,305
1190	Donia seha Company for importing medicines, medical preparations, and maternal and child supplies	872,624
1191	Al Nahda Clothes Factory	871,520
1192	Almenteg alawel Company for importing livestock and meat	870,842
1193	Al-Ghazala Libyan Company for Importing Foodstuffs	862,197
1194	Gulf Company for Importing Clothes, Textiles and Leather Goods	856,541
1195	Gama Libya Company for importing and distributing electrical equipment and its spare parts	855,404
1196	Al-Tahadin Company for importing books and stationery	855,028
1197	Sipes Libya Coatings Co., Ltd	853,538
1198	Carthage International Company for Importing Foodstuffs	847,758
1199	Al-Fath Company for Importing Agricultural Supplies	847,474
1200	Al-Arif Company for importing electrical and non-electrical appliances, spare parts, electronic devices, etc	844,883
1201	Azki Company for importing transportation means and accessories	840,760
1202	Manahel Al-Mimar Company for importing building and sanitary materials	838,629
1203	Alwtania almuthaeda Company for Importing Foodstuffs	835,442
1204	Alebia algadeda Metal Industry Company	835,040
1205	Al Qaws alalmia Company for importing transportation means, accessories, oils and greases	832,120
1206	Adwaa Akakus Company for importing food supplies	830,133
1207	Al-Dafniyah Modern Steel Industries Company	822,120
1208	Al-Manara Al-Oula Steel Industries Company	820,563
1209	Al Hilal Company for importing electrical and non-electrical devices and materials and their spare parts	820,406
1210	Aficia aljadeda alula company for importing foodstuffs, livestock and meat	812,299
1211	Wahat Al-Gharb Company for importing electronic devices, telephones and accessories	812,000

1212	Rond Building Materials Manufacturing Company	810,575
1213	Al-Manara aldewaia Company imports medicines, medical equipment, and maternal and child supplies	810,244
1214	Al-Aws Company for Technical Services and Security Protection	795,974
1215	Almagmua alkwania Company for importing foodstuffs, fruits, meat and live livestock	795,884
1216	Al-Reem Company for importing medicines and medical equipment	791,931
1217	Shamal africa aldawlia Company for importing electrical generators and their spare parts, electrical appliances and equipment, etc	791,337
1218	Bin Faraj Company for Importing Tires and Tables Ltd	790,700
1219	Magharebia Pharma Company for importing medicines, medical preparations, and maternal and child supplies	787,340
1220	Ruia alraqmia Company for importing foodstuffs, livestock and meat	783,743
1221	Havana Company for installing and maintaining systems of all kinds	782,500
1222	Donia alseha Company for importing veterinary medicines, serums and vaccines	780,302
1223	Al-Nahda alwatania Company for importing transportation means and accessories	778,473
1224	Zahrat Al-Madina Al-Jadeeda Company for importing medicines, medical preparations, and maternal and child supplies	775,841
1225	Shamal Libya Company for Importing Oil Equipment	770,881
1226	alsuleb factory for the manufacture of corrugated sheet	770,458
1227	Al Reyadah dewaia Company for importing medical equipment and medicines	760,385
1228	Al-Hadata aldawlia Company for importing transportation means, spare parts, tires and tables	759,768
1229	Dania aljadida Company for importing foodstuffs, livestock and meat	757,325
1230	Victoria Food Import Company	756,770
1231	Hadrian Company for importing cars and their spare parts	756,679
1232	Misk Al Madina Travel and Tourism Company	754,000
1233	Al-Qunduz Factory for Aluminum Mat Manufacturing	753,376
1234	Al-Tariaq Pharmaceutical Company for importing medical equipment, medicines, medical preparations, and maternal and child supplies	749,233
1235	Vision Company for the manufacture of engines and their spare parts	743,176
1236	Medica Company for importing medicines, medical preparations, and maternal and child supplies	741,793
1237	Modern Castle Company for Importing Foodstuffs	736,352
1238	Libya almutamezon Company for Metal Manufacturing and Forming	733,940
	· · · · · · · · · · · · · · · · · · ·	

1239	Taqnia Libya Software and Information Technology Limited Liability Company	727,157
1240	Al Dhafra Company for importing foodstuffs, livestock and meat	723,674
1241	Alsared factory for blank box making and metal slicing	723,000
1242	Al-osor Company for importing clothing, textiles and leather goods	720,120
1243	Al-Akleel Company for importing decorative materials, hardware, and cleaning materials	719,861
1244	Rahma Company for importing transportation means and accessories	709,611
1245	Aldeiafa alibya Company for Food and Beverage Manufacturing	708,150
1246	Altaqnia aljadeda Company for importing medicines, medical equipment, and maternal and child supplies	704,828
1247	Al-Mezn Company for importing matches, accessories and lighters	702,100
1248	Alomq Oil Services Company	701,918
1249	Al-Intilaqah alhura Standing Company for importing cars and their spare parts	701,850
1250	Al-Nayazak Al-Dhahabiya Company for importing foodstuffs, livestock, meat and fresh fruits	699,741
1251	Alnukba almudia Company for importing building materials, sanitary materials and accessories	694,325
1252	Ward Al Gharb Company for importing decorative materials, hardware, and cleaning materials	693,954
1253	Al-Maddad Company for Building Materials Manufacturing	692,244
1254	Libya Al-Ataa Company for Importing Foodstuffs	689,535
1255	Al-Rafiq Al-Daim Company for importing cars and their spare parts	688,298
1256	Al-Sharq Company for importing foodstuffs, livestock and meat	687,120
1257	Raneen Al Awwal Communications and Technology Company	685,421
1258	Qasr Al Manara Furniture Import Company	685,397
1259	Al-Atar Company for importing transportation means and accessories	682,756
1260	Al Qalaa Soap and Cleaning Materials Manufacturing Company	682,461
1261	Al Jadwa International Company for importing clothing, textiles and leather goods is a limited liability company	672,535
1262	Al-Mistag Company for importing maternal and child supplies	667,750
1263	Morena Pharma Company for importing medicines, maternal and child supplies, and medical equipment	663,982
1264	Rabwat Al Gharb Company for Importing Foodstuffs	663,378
1265	Al-Hikma Al-Oula Company for importing electrical and non-electrical devices and materials and their spare parts	662,180
1266	Eshbila aljadeda Company for importing cars and other parts	660,400
1267	Aman Al-Ghad Company for importing foodstuffs, livestock and meat	660,057

1268	Fine Sponge and Salon Manufacturing Company	657,868
1269	Al Resala Company for Importing Foodstuffs	657,000
1270	Shababik alasima Company for Importing Foodstuffs	650,026
1271	Al-Bayader aldawlia Company for importing fodder, agricultural machinery, supplies and spare parts	650,000
1272	Alethad alarabi Company for importing medical equipment and supplies	648,067
1273	Kubtan libya Company for importing foodstuffs, livestock and meat	644,872
1274	Albenduqia Company for Importing Foodstuffs	643,075
1275	Al-Inara Company for importing electrical and non-electrical devices, spare parts, electronic devices, etc	641,130
1276	Al-Badr Al-Mudhay Company for importing foodstuffs and meat	639,900
1277	Areej algeda Company for importing foodstuffs	636,504
1278	Etal Company for importing electrical, non-electrical and electronic devices, materials, accessories and spare parts	630,460
1279	Al-Arjoun Company for importing foodstuffs, livestock and meat	624,890
1280	Al-Diwan Company for importing medicines, medical equipment and supplies	624,622
1281	Al-Mozn Company for importing foodstuffs, livestock and meat	623,044
1282	Adrak Company for Importing Foodstuffs	614,503
1283	Najmat Biladi Company for the manufacture of aluminum, PVC and accessories	611,252
1284	Wadi Al-Namaa Company for importing agricultural machinery, supplies and spare parts	607,665
1285	Al-Baqa Company for Importing Clothes and Textiles	607,261
1286	Darat Company for importing foodstuffs, livestock and meat	606,500
1287	Al-Taqadum Company for Metal and Plastic Industries	605,331
1288	Al-Ghazala Company for importing building materials, sanitary materials and accessories	602,430
1289	Rama aldawlia Company for importing building materials, sanitary materials and accessories	601,608
1290	Bab Africa aljadeda Company for Food Industries	593,824
1291	Al-Fath Al-Mubin Company for Manufacturing Brochures and Paper Products Ltd	592,685
1292	Alwadni aldawlia Company for importing medicines, medical equipment, medical preparations and medical supplies	591,505
1293	Adweat Libya Company for importing medicines and medical equipment	590,658
1294	Morgana Food Industries Company	590,402
1295	Al-Morouj Al-Samiya Company for importing medicines, medical preparations, and maternal and child supplies	589,796

	Libyia alasria company for importing medicines, equipment, medical preparations, and	
1296	maternal and child supplies	588,825
1297	Kat alahlam Company for Importing Foodstuffs	587,764
1298	Al Majal Al Raqi Company for importing meat and live livestock for the purpose of slaughter	587,114
1299	Mansoura Libya Food Industries Company	586,929
1300	Bel-Hajj factory for manufacturing car coolers	583,680
1301	Kaber almualeg Company for importing building materials, sanitary materials and accessories	575,643
1302	Shamoa alenshat Company for Industries	573,037
1303	Aldeyafa alibya alula company for manufacturing, packing and wrapping foodstuffs	572,342
1304	Al-Karam Company for importing cars and their spare parts	571,570
1305	Al-Essami paint factory	570,892
1306	Al-Manar Company for Importing Agricultural Machinery and Supplies	566,352
1307	Al-Rasekh Construction Company for importing building materials, sanitary materials and accessories	563,553
1308	Atyab Taste Company for food industries, cheeses and their derivatives	563,451
1309	Yashfin aldwlia Company for importing veterinary medicines and serums	561,940
1310	Magmut alhawtef aldhabia Company for importing electronic devices and mobile phones	561,000
1311	Alnahda alibyia Company for the manufacture of cardboard and paper products	560,952
1312	Al-Wadi Al-Dhahabi Company for importing foodstuffs, fresh fruits and livestock	558,793
1313	Al Nawaa Al Oula Company for importing electrical and non-electrical appliances and their spare parts	558,255
1314	Al Nakheel Food Industries Factory	557,067
1315	Tareq Al Nour Company for importing building materials, sanitary materials and accessories	556,830
1316	Al-Metal Company for importing building materials and sanitary materials	554,295
1317	Al-Fannia Company for Aluminum Industry	552,244
1318	Al-Amana Al-Sadiqa Company for importing foodstuffs, livestock and meat	551,250
1319	Al Diyar Al Arabiya Company for importing building materials, sanitary materials and accessories	548,325
1320	Al-Ekhwa factory for manufacturing aluminum doors and windows	548,169
1321	Atayeb Alzad Food Industries Joint Stock Company	548,016
1322	Al-Mathali Al-Hadith Company for importing electrical and non-electrical devices and materials and their spare parts	544,926
1323	Wadi Al Hayat Company for importing transportation means and accessories	542,500
,		

1324	Samid alula Challenge Company for Food Industries	540,650
1325	Tamween alwatane Supply Company for Foodstuff Industry	539,886
1326	Marmar Libya Company for Importing Foodstuffs	535,350
1327	Al-Jawhara Al-Lamaa Company for importing building materials, sanitary materials and their accessories	531,942
1328	Taj Al-Affa Company for importing foodstuffs and food supplies	523,500
1329	Nada tarables Company for Livestock, Meat and Foodstuffs	518,870
1330	Al Majd Company for importing electrical and non-electrical devices and materials and their spare parts	518,812
1331	Al-Tilal Company for importing agricultural machinery, supplies and spare parts	516,084
1332	Tibesti First Company for Importing Foodstuffs	515,084
1333	Almotatera Company for importing electrical appliances and their spare parts	513,466
1334	Aldiafa alibyia Company for Importing Foodstuffs	513,114
1335	Al Shatha Company for importing medicines and medical equipment	512,128
1336	Al-Zahia Company for importing medicines, equipment, medical preparations, and maternal and child supplies	510,213
1337	Al-Miqdam Steel Industries Company	508,725
1338	Jebal Kordofan Company for importing foodstuffs, meat and livestock	505,800
1339	Al-Safnat Original Company for importing transportation means and accessories	500,776
1340	Mediterranean Shipping Company	500,000
1341	Al-Tasami Company for importing medicines, equipment, medical preparations, and maternal and child supplies	499,080
1342	Marmar Libya First Company for importing building materials and sanitary materials	499,020
1343	Libyan hura Company for Medical Services	498,693
1344	Samno Company for the manufacture, packaging and processing of foodstuffs, legumes, nuts and coffee, with limited liability	497,624
1345	Nodem alteknologa alahadeta Company for computer and information technology services	496,650
1346	Hilal Al-Qamar Company for importing electronic, electrical and non-electrical devices, their spare parts and accessories	496,140
1347	Al-Kawader alalamia Company for importing meat and live livestock for slaughtering purposes	494,187
1348	Almawared almotahida Company for Importing Foodstuffs	491,213
1349	Al-Masdar alalmia Company for Importing Foodstuffs	490,780
1350	Sultan Company for Food Industries, Water Bottling and Beverages	489,971

1351	Aale almotwaset Shipping Agencies Company	488,000
1352	Al Lamaa Company for importing medicines, medical equipment and dental supplies	486,710
1353	Al-Abram Company for Importing Foodstuffs	486,213
1354	Al-Hawdaj Al-Aali Company for importing medical products	486,102
1355	Almostaqbel Factory for Plastic Industries	486,000
1356	Nepal Company for Importing Transportation Means and Accessories	484,677
1357	Dar Al-Khebrah Company for importing electrical and non-electrical devices and materials, their spare parts and electronic devices	484,618
1358	Al Mumtaz Shipping Agencies Company	474,162
1359	Taif Al-Wafa Company for Importing Foodstuffs	473,700
1360	Lin alamia Company for Importing Foodstuffs	468,287
1361	Sandra Company for importing foodstuffs, livestock and meat	464,720
1362	Dades Company for Mills, Feeds and Rice Mills	464,276
1363	Nessma Company for importing air conditioning and heating systems	463,510
1364	Emaar Al-Modon Company for manufacturing building materials and cement bricks	463,060
1365	Alshareka alalamia alula Company for General Contracting and Real Estate Investment	458,649
1366	Haiti alalamia Company for importing medicines, medical equipment and supplies	458,159
1367	Al-Modi Company for importing household and electrical materials	457,800
1368	Al-Dardfi factory for the manufacture of corrugated sheet metal	457,080
1369	Sana Company for manufacturing wooden and metal furniture of all kinds	455,993
1370	Al-Fawares Company for importing cars and their spare parts	455,921
1371	Zahrat Al-Akleel Company for importing medical equipment, medicines, medical preparations, and maternal and child supplies	455,685
1372	Al-Tawfiqia Libyan Company for importing various means of transportation and their accessories	455,486
1373	Alethad alarabi Company for Feed Industry and Grain Milling	455,000
1374	Al-Wahaj Company for importing foodstuffs, livestock and meat	454,818
1375	Al-Manakh Al-Sharqi Company for Importing Foodstuffs	452,178
1376	Haded libia alwatania Company for Steel Industries	450,035
1377	Shamous algeda Company for importing food, livestock and meat	449,726
1378	Almalab alalamia Company for importing sports equipment and tools	448,561
1379	Nouran aldawlia Company, the first to import medicines and medical equipment	448,318
1380	Jomana Company for Plastic Industries and Bags	447,480

1381	Lazord Company for importing building and sanitary materials	445,942
1382	Almawed algaded company for importing foodstuffs	443,475
1383	Al Ain Plastic Industries Factory	441,450
1384	Magmut alsonuber aljadeda Company for importing foodstuffs, livestock and meat	438,818
1385	Alqetat alhadeta Company for Aluminum Industry	438,265
1386	Babylon aljadida Plastic Industries Company	438,188
1387	Alhandasia lelamal Company for Electromechanical Services and Works	434,688
1388	Jawher libya Company for importing foodstuffs, livestock and meat	434,097
1389	Almawga alalmia Company for importing computers and electronic accessories	433,558
1390	Rawnaq Libya Company for importing medical equipment, medicines and medical supplies	433,000
1391	Homi Distribution and Packaging Company	431,550
1392	Nawi Al Nakhla Company for importing foodstuffs, meat and dairy products	430,336
1393	Sheba Company for Importing Foodstuffs	429,614
1394	Etar alhadeta Company for importing cars and their spare parts	428,123
1395	Al-Shorouk alalmia Company for importing foodstuffs, livestock and meat	427,963
1396	Sumoud Al Abraj Company for importing building materials, sanitary materials and accessories	427,752
1397	Etehad alazya Company for importing clothing, leather goods and haberdashery	426,306
1398	Tameer almabani Company for importing building materials, sanitary materials and accessories	424,581
1399	Kwkab aldahabe Company for importing electronic devices, their accessories and spare parts	422,995
1400	ALmukab Information Systems Company	418,694
1401	Remas Al-Raed Company for importing building materials, sanitary materials and accessories	416,683
1402	Bena algahad Company for importing building materials, sanitary materials and accessories	415,890
1403	Al-Safaa Al-Kamel Company for the manufacture of aluminum, PVC and accessories	415,768
1404	Al Ofoq Company for importing medical equipment, medicines, medical preparations, and maternal and child supplies	415,763
1405	Al Tatweer Company for manufacturing PVC and aluminum doors and windows	413,804
1406	Al-Noor Al-Oula Company for Food Industries	412,516
1407	Raya Al-Nasr Company for importing food supplies and fresh fruits	411,883
1408	Al-Afdiyah Al-Dameya Company for importing foodstuffs, livestock and meat	411,750
1409	New Nouran Company for Importing Foodstuffs	410,850
1410	Badr Al Samaa Company for importing foodstuffs, fruits, livestock and meat	410,329
1411	Al-Joud aldwalia Modern Company for importing foodstuffs, livestock and meat	409,690
1412	Kuzafia company for importing building materials and sanitary materials	409,593

1413	Al-Yaqeen Al-Mumayaz Company for importing foodstuffs, livestock and meat	409,530
1414	Taqniat aletsalat for Communications and Data	408,405
1415	Madelat algeda Company for importing food, livestock and meat	408,300
1416	Alukul alkadra Company for Importing Agricultural Equipment and Supplies	408,043
1417	Asas alalmia Company for importing decorative materials, hardware, and cleaning materials	407,628
1418	Alagniha alula Company for importing foodstuffs, livestock and meat	406,915
1419	Al Sanabel Al Khadraa Company for Importing Foodstuffs	405,308
1420	Magmuet Mtala Al Fajr Company for importing electrical and non-electrical devices, materials, spare parts and mechanical devices	404,182
1421	Almasr alhadet Company for importing transportation means and accessories	401,598
1422	Bait Al Izdihar Company for Furniture and Kitchen Industry	397,163
1423	Elixir Al-Saha Company for importing medicines and medical equipment	396,483
1424	Al-Hojar Company for importing building materials, sanitary materials and their accessories	394,296
1425	Alankabut alibi Company for Information Technology	393,850
1426	Leptos Company for importing household and electrical materials	393,330
1427	Almusanada alibyia Company for importing transportation means and accessories	391,180
1428	Wahat Al-Teb Company for importing medical equipment	390,000
1429	Al-Marfa Company imports marine fishing equipment	387,720
1430	Giant aldwlia Company for importing building materials, sanitary materials and accessories	387,500
1431	Rawaa Industrial Company for the manufacture of soap and cleaning materials	387,000
1432	Tamtoum Company for importing electrical and household materials	386,927
1433	Al Fahd Al Ostoori Company for importing foodstuffs, livestock and meat	385,543
1434	Al Nour alhadita Company for Importing Foodstuffs	383,427
1435	Sultana Company for importing foodstuffs, livestock and meat	382,885
1436	Al-Anwan Company for Importing Food	381,957
1437	Al Mada Passenger Transport Company	380,800
1438	Al-Himma Company for importing medicines and medical equipment	380,147
1439	Lula alebda altebi Company for importing medicines, medical equipment, and maternal and child supplies	378,015
1440	Altaj elbi Company for Importing Foodstuffs	377,892
1441	Al-Kawader Company for importing building materials, sanitary materials and accessories, affiliated with Al-Bustan Holding Company	372,800
1442	Tenere aldwalia Oil and Gas Company	372,544

1443	Altefal aljaded Company for importing medicines, medical preparations, and mother and child	371,178
	supplies	
1444	Al-Qalta Engineering Industries Company	370,278
1445	Elsewedy Electric Inter National Business Company in the Emirates	369,791
1446	Almalek aljaded Company for importing foodstuffs, fresh fruits, vegetables, livestock and meat	369,724
1447	Sima Al Mumayya Company for importing foodstuffs, livestock and meat	367,133
1448	Touer almuhagera Company for Importing Foodstuffs	366,408
1449	Alnama almudia Company for Importing Transportation Means and Accessories, affiliated with Al-Najma Holding Group	366,150
1450	Al-Mashatel alalmia Company for importing medicines, medical preparations, and maternal and child supplies	363,381
1451	Al Masa aldawlia Company for importing medical equipment, medicines, medical preparations, and maternal and child supplies	362,368
1452	Al-Nebras Company for importing agricultural machinery, supplies and spare parts	362,270
1453	Hezam alzerae Company for importing agricultural machinery, supplies and spare parts	361,816
1454	Al Asala Al Mageeza Company for Importing Furniture	360,150
1455	Al Yamamah alalmia alula Company for importing foodstuffs, livestock and meat	360,000
1456	Sama Libya Feed Industry Company	359,263
1457	Al-Bashri Company for importing medical equipment, supplies, and maternal and child supplies	359,226
1458	Alalmas aljadida Company for importing foodstuffs, meat and livestock	357,839
1459	Jabal Al Nour Company for importing clothing, textiles and leather goods	357,298
1460	Sula Company for importing pumps and agricultural equipment	357,129
1461	Al Nour Al Abyad Company for importing agricultural machinery and supplies	350,000
1462	Altanmia alhdita Company for the manufacture of PVC sheets, plumbing and pipes	349,674
1463	Crystal Al-Jabal Company for food industries, mills, mills and oil refining	348,000
1464	Al-Itqan Company for Carton and Packaging Industry	346,410
1465	Wafirah Food Company for importing foodstuffs	345,600
1466	Almutader aljaded company for importing building materials, sanitary materials and accessories	345,247
1467	Manarat Al Sahel Company for Importing Foodstuffs	341,250
1468	Al-Oqla Aluminum Manufacturing Company	340,969
1469	Alethad alarabe Factory for Manufacturing Aluminum Doors and Windows	340,700
1470	Ghout San Vaz Food Industries Company	339,938
1471	Alektiar algmeel Company for importing decorative materials and hardware	338,717

1472	Alembratur Agricultural Company for importing agricultural machinery and supplies	337,374
1473	Al-Mohabah Company for Security and Safety	336,000
1474	Al-Huda Company for Plastic Bags Manufacturing Limited Liability	335,024
1475	Rakan almutwaset Company for Importing Foodstuffs Limited Liability	334,156
1476	Al-Masar Al-Hadeeth Company for importing heavy machinery and equipment, their supplies, spare parts, and factory and workshop equipment	334,100
1477	Almutahed Chemical Industries Company	333,000
1478	Themar Al-Jabal Company for Importing Foodstuffs	332,280
1479	Atlas aldwalia Company for importing transportation means and accessories	330,669
1480	Al-Mahri Al-Sariye Company for Goods Transport Ltd	330,000
1481	Nojoom Company in Hajj for importing heavy machinery and equipment, their supplies, spare parts, equipment and supplies	329,386
1482	Canary Company for Veterinary Pharmaceuticals and Pharmaceuticals	329,259
1483	Ital aldwalia Company for importing building materials, sanitary materials and accessories	327,074
1484	Kunooz Libya Company for importing cleaning materials	326,846
1485	Danube Company for importing medicines, medical preparations, and maternal and child supplies	324,289
1486	Wahiba and Partners Company for importing foodstuffs, livestock and meat	322,254
1487	Al Nada Company for the manufacture of dairy products and its derivatives	319,873
1488	Rehab Al-Madina Al-Fadila Company for importing foodstuffs, livestock and meat	319,200
1489	Brilliant Wings Company for importing electrical and non-electrical devices and materials, their spare parts and electronic devices	317,326
1490	Abyat almutwset Company for importing building materials, sanitary materials and accessories	315,121
1491	Jibal Al Safwa Company for importing building materials, sanitary materials and accessories	313,144
1492	Al Fares aldwali Company for importing foodstuffs, livestock and meat	309,639
1493	Ain Al-Haqqa Company for Importing Foodstuffs	309,019
1494	Al Sanea Pipe Manufacturing Company	306,900
1495	Al-Rafah altbe Company for importing medical supplies and equipment	306,500
1496	Alalmia alhadita Company for importing medicines and medical equipment	305,720
1497	Zad Al-Aseel Company for Importing Foodstuffs	305,164
1498	Al-Saraya Factory for manufacturing aluminum doors and windows	304,325
1499	Al-Yaqeen International Company for importing foodstuffs, livestock and meat	301,200
1500	Alfadiyat Company for importing electronic devices	300,000

_		
1501	zuhal aljadida Company for importing transportation means and accessories	298,674
1502	Swani Food Industries Company	298,581
1503	Nour Al Sharq Company for importing foodstuffs, livestock and meat	298,500
1504	Al Maysam aldwalia Company for importing clothing, textiles and leather goods	293,833
1505	Bareeq Pharmaceuticals Company for importing medicines and medical equipment	290,755
1506	Al-Fath Al-Dhahabia Company for Electrical Industries	288,156
1507	Rama Engineering Industries Factory of aluminum from PVC	286,520
1508	Altanmia Company for Importing Building Materials	284,068
1509	Al-Salama Company for the manufacture of hangers and corrugated sheets	283,500
1510	Zahrat Al-Fardous Company for importing food supplies	282,766
1511	Group zein Company for importing electrical appliances and materials	280,961
1512	Al Majd Company for importing transportation means and accessories	280,395
1513	altaqatea Company for Importing Electrical and Electronic Appliances	280,074
1514	Al-Israa alhadita Company for importing foodstuffs, livestock and meat	278,479
1515	Al-Muthamarah Company for Importing Foodstuffs	274,880
1516	Delta almutahada Company is the first to import medicines, medical preparations, and maternal and child supplies	271,642
1517	Belhaj alalmia Company for Refrigerant Manufacturing	270,498
1518	Polymers Company for Importing Raw Materials	269,927
1519	alkalig Company for Importing Transportation Means and Accessories	269,183
1520	Karzaz Company for importing building and sanitary materials	268,264
1521	Alada alale Company for Importing Building Materials	268,028
1522	Nour Al-Amana Company for importing medicines and supplies	268,000
1523	Al-Riyada Company for Importing Agricultural Supplies	265,889
1524	Al Buhaira Company for Importing Foodstuffs	265,100
1525	Delta Company for Cleaning Materials Manufacturing	263,315
1526	Al-Qunduz Company for the manufacture of furniture, doors, windows and accessories	262,550
1527	Al-Fafouz Al-Zahir Company for importing transportation means and accessories	261,301
1528	Sirin Medical Company for importing medical equipment and maternal and child supplies	260,115
1529	Memaar Libya International Company for General Contracting and Real Estate Investment	259,680
1530	Sehatak aldewaia Company for importing medical equipment, medicines, medical preparations, and maternal and child supplies	258,758

1531	Al-Sadaqa Al-Raqiyya Company for importing building materials, sanitary materials and their	257,902
1551	accessories	237,902
1532	Al-Tawafuq Al-Dameen Company for Importing Foodstuffs	257,786
1533	Qimma Mazaya Plastic Industries Company	255,725
1534	Desan aldawlia Company for Importing Foodstuffs, Livestock and Meat	255,719
1535	Future Doors Company for importing building materials	253,979
1536	Al-Dakka Automated Company for importing foodstuffs for livestock and meat	252,924
1537	Al-Rafqa Company for importing building materials and sanitary materials	252,624
1538	Al-Majarra alwatania Company for Mills, Feeds and Rice Mills	251,100
1539	Al-Saqi Company for bottling and wrapping water, oils, drinks and all foodstuffs	250,530
1540	Elaf aldawlia Company for the sale and distribution of household items, accessories, clothing, textiles and perfumes	250,077
1541	Al-Sahm Public Transport Joint Stock Company	250,000
1542	Trasblus Company for Animal Feed Production	249,931
1543	Philadelphia almutaheda Company for Importing Foodstuffs, Livestock and Fruits	248,227
1544	Al Badil Al Akher Company for importing factory and workshop equipment and supplies	247,329
1545	Al-Qarya Company for Importing Foodstuffs	247,082
1546	Almasder alwhed company for importing clothing, textiles and leather goods	246,536
1547	Adrar Akakus Company for Importing Heavy Machinery and Equipment with Limited Liability	245,259
1548	Al-Mukhasa Company for importing medical equipment and supplies	244,120
1549	Al-Shohour Company for Importing Building Materials	242,976
1550	Mayas Company for importing various means of transportation and their accessories	239,460
1551	Al-Afdal Al-Dhahabi Company for importing construction and sanitary materials	239,064
1552	Bir Hazwa Company for importing foodstuffs, livestock and meat	235,680
1553	Al-Amiral Company for importing cleaning materials, decorations, and hardware	234,200
1554	Al Mataa Company for importing fodder, grains, and milling supplies	234,100
1555	Al-Omran Al-Sata Company for importing raw materials	234,015
1556	Al-Wissaya Company for Importing Foodstuffs	233,266
1557	Al-Lioth Company for importing foodstuffs, livestock and meat	232,094
1558	Janub almutaswt Electromechanical Company	231,530
1559	Profimi albaher almutawset Feed Industry Joint Stock Company	231,530
1560	Karam Al Diyafah Libyan Company for Food and Sweets Industries	231,507
1561	clean alalamia Company for importing decorative materials, hardware, and cleaning materials	231,027

1562	Al-Mustaqbal Al-Rasekh Company for Importing Foodstuffs	229,750
1563	Alwaqet aldahbi Company for importing watches and accessories	229,355
1564	Al Marjan aldwalia Company for Importing Foodstuffs	228,827
1565	Alaradi alkasba Company for importing agricultural machinery and supplies	228,000
1566	Al Rabie Al Oula Company for importing medicines and medical equipment	226,041
1567	Shareq alawset Company for importing building materials and supplies	225,355
1568	Aslak Company for importing electrical, non-electrical and household appliances and materials and their spare parts	224,348
1569	Al-Sada Al-Mutamayoz Company for Food Industries	224,018
1570	Azaria Company for the manufacture of furniture, decorations and various offices is a limited liability company	223,848
1571	Hamouda factory for manufacturing corrugated sheet metal	220,000
1572	Alenara albida Company for importing electrical appliances, materials, spare parts, electronic devices and accessories	219,976
1573	Daima alryada in importing medical equipment and supplies according to Category No. 2	218,093
1574	Al-Sunbula Al-Rafia Company for importing agricultural supplies	217,889
1575	Farasin Company for Importing Foodstuffs	217,452
1576	Alethad alraeed company for importing furniture	216,885
1577	Bareeq Al-Asr aldwlia Company for importing building and sanitary materials and accessories	216,780
1578	Alhadeta almutamiza Company for Grinding Coffee and Grains	216,480
1579	Azdo Company for importing medical equipment, medicines, medical preparations, and maternal and child supplies	215,116
1580	Al-Raya Company for importing laboratories and medical laboratories	212,664
1581	Al-Khair Al-Waid Company for pressing and bottling olive oil	211,850
1582	Alafdel alalmia Company for General Contracting and Real Estate Investment	210,576
1583	Lammat Al-Ekhwa Company for importing foodstuffs	210,000
1584	Al-Mawaddah alhadita Company for importing electrical and non-electrical devices and materials and their spare parts	208,378
1585	Al-Mukhtar Insurance Joint Stock Company	208,289
1586	Misurata Factory for Plastic Pipes Manufacturing	207,500
1587	Tamam Company for Importing Clothes, Textiles and Leather Goods, Limited Liability	206,231
1588	Alekawa almtahdun Company for importing materials, household equipment, appliances and electrical materials	204,570

1589	Al-Raed Al-Hadith Company for importing transportation means and accessories	204,340
1590	Prima Tex Company for the manufacture of synthetic foam and mattresses	203,618
1591	My Perfume Company for importing decorative materials, hardware, and cleaning materials	203,098
1592	Al-Shati Information Systems Company	202,647
1593	Zain Al-Jawaher Company for Importing Foodstuffs	202,525
1594	Al-Shifa Al-Afi Company for importing agricultural equipment and supplies	201,152
1595	Condor Libya Company for importing electrical and non-electrical appliances, their spare parts, electronic devices and salt	200,930
1596	Almutakases factory for manufacturing aluminum and PVC doors and windows	200,831
1597	Asia Company for Importing Medicines and Medical Equipment	200,200
1598	Rama Plastic Industries Company	200,200
1599	Al-Wathiqun Al-Mutamayez Company for importing electrical appliances, materials and spare parts	200,000
1600	Al-Zaytouna Al-Tayba Company for importing foodstuffs, livestock and meat	198,450
1601	Elixir Al-Alam Company for importing medical equipment, medicines, medical preparations, and maternal and child supplies	197,677
1602	Qout Al-Youm Foodstuff Industry Company	196,916
1603	Tobacts factory for sponge manufacturing	195,800
1604	Shams Al Khaleej Company for importing medical equipment	195,044
1605	Jisr Africa Company for importing agricultural equipment and supplies	194,853
1606	Al Basma altbia Company for importing medicines and medical supplies	194,589
1607	Akakus Libya Electromechanical Services Company	194,492
1608	Al Marjan Packaging Materials Manufacturing Company	193,746
1609	Shorouk Misrata Company for the manufacture of metal structures and mobile homes	192,601
1610	Mahadet Almarai for poultry and breeders	192,540
1611	Dalas Company for importing gold, silver and precious metals	188,700
1612	Dar Al Karam Company for importing medical supplies and equipment	188,036
1613	Abu Bakr Salem Malouk Paper Industry Factory	187,200
1614	Tatweer Libya Company for importing building materials, sanitary materials and accessories	186,984
1615	Alkebrat alibia Company for Importing Oil Equipment	186,199
1616	Al-Eithar Al-Jadeed Company for importing foodstuffs, livestock and meat	186,111
1617	Al-Mutawakel Company for Plastic Materials Manufacturing	184,140
1618	Dox Company for importing means of transportation and accessories	182,740

1619	Al-Darb Company for importing building materials, sanitary materials and accessories	182,340
1620	Shoaa alawel Company for Manufacturing Building Materials and Sanitary MaterialsS	182,080
1621	Modern Company for Importing Foodstuffs	180,547
1622	Atta almtaqdem Company for importing foodstuffs, livestock and meat	180,000
1623	Al-Sabaq Company for importing transportation means and accessories	179,419
1624	Al-Amra Company for importing cars and their spare parts	179,333
1625	Anwar Al-Shoula Company for importing electrical materials	178,850
1626	Taj Topaz Company for importing medicines, equipment, medical preparations, and maternal and child supplies	178,208
1627	Al-Tafawuq Company for importing electrical and non-electrical devices and materials and their spare parts	176,535
1628	Alsalma almahania Company for safety, road and environmental equipment	175,322
1629	Al-Najila Plastic Industries Company	174,680
1630	Al-Mina Company for Importing Medical Equipment	173,648
1631	Libya Coast Company for Importing Foodstuffs, Meat, Limited Liability	172,840
1632	Alqua azarqa Company for importing welding supplies and workshop equipment	171,627
1633	Alhandasia factory for manufacturing metal crafts and equipping hangars	171,292
1634	Al-Rabie Company for the manufacture of paints and pastes	171,000
1635	Imtiaz aljadida Company for importing transportation means and accessories	170,883
1636	Al Amal Al Zaher Food Packaging Company	170,500
1637	Abraj Trading Company for Importing Foodstuffs	170,006
1638	Al-Hadaf Medical Group Company for importing medicines and medical equipment	169,672
1639	Bashaer Al-Fath Company for importing goods and foodstuffs	168,785
1640	Alakadmia alibyia for Communications and Informatics Company, affiliated with the Libyan Post, Telecommunications and Information Technology Company	168,058
1641	Alaqaria alhadita Real Estate Company for importing building materials, sanitary materials and accessories	167,758
1642	Libyan Harouge Company for importing transportation means and accessories	167,377
1643	Alfania alestrad company for importing medical equipment	166,611
1644	Al Nahda Factory for Prefabricated Housing Manufacturing	165,880
1645	Steel aldalyia Steel Industries Company	164,290
1646	Basariat trablus Company for importing optics and accessories	162,438
1647	Al-Rayhan Modern Company for importing foodstuffs, fresh fruits, livestock and meat	161,140

1648	Al-Tayeb Feed Industry Company	160,716
1649	Al-Amal Al-Mutaliq Company for Plastic and Aluminum Industries	160,667
1650	Al-Diyar aldwalia Company for Importing Foodstuffs	160,389
1651	Altandeem almamare company for aluminum works	159,612
1652	Biladi Al-Khair Food Industries Company	158,573
1653	Ithmar Company for importing agricultural machinery, supplies and spare parts	155,461
1654	Al Waseet alibi Company for Foodstuff Industry	155,263
1655	Al-Wafa Al-Safi Company for importing cars, machinery and their spare parts	154,977
1656	Ittihad Libya Company for Importing and Distributing Furniture	153,857
1657	Majmuet al adiyat Company for importing transportation means and accessories	153,437
1658	Alwaha aljadida Company for Importing Foodstuffs	153,180
1659	Al-Baidaa alhadeta Company for importing veterinary medicines and serums	152,195
1660	Magmuet alkubra Company for central air conditioning systems, accessories, and all electromechanical works	150,992
1661	Almutahed Paints Factory	150,700
1662	Colostrum factory, dairy industry and its derivatives	150,495
1663	Rajab Ibrahim Al Haj Ahmed clothing factory	150,460
1664	Sama Libya New Company for Importing Foodstuffs and Fresh Fruits	150,000
1665	Libya Al Majd Company for importing cleaning materials and hardware	148,965
1666	Al-Jafara Food Industries Company	148,176
1667	Casa Libya Company for importing food supplies	146,753
1668	Al-Andalus Ice Cream Manufacturing Company	146,680
1669	Al-Akeed Al-Akeed Medical Services Company	146,230
1670	Mina aldawlia Company for Importing Foodstuffs	145,608
1671	Al-Awras Trading Company for importing foodstuffs, livestock and meat	145,100
1672	Shamal AfricIa Company for Importing Medicines and Medical Equipment Limited Liability	144,896
1673	Al-Yaqeen Construction Company for importing electrical and non-electrical appliances and materials, their spare parts and electronic devices	144,199
1674	Aber Al Barari Company for importing transportation means and accessories	144,060
1675	Almagmuet almutakamel Company for Importing Foodstuffs	143,844
1676	Alalmia alkubra company for importing medicines and medical preparations	143,259
1677	Al-Tawakol Company for importing household and electrical materials	142,968
1678	Al Bustan Al Raqi Company for Importing Foodstuffs	142,000

1679	Zahrat Al-Bayt Furniture Import Company	141,523
1680	Sahara aljadida Steel Industries Company	141,452
1681	Al Shorouk alibyia Poultry Breeding and Hatching Company	141,071
1682	Qasr Al-Khalil Company for importing electrical and non-electrical devices and materials, electronic devices and their spare parts	140,805
1683	Shamal Africa Company for importing foodstuffs, livestock and meat	139,968
1684	Almustaned alrasek Company for Importing Foodstuffs	139,685
1685	Rawaa Al-Ebtikar Company for importing food supplies and fresh fruits	139,338
1686	Al-Mujaddid Company for importing home and office furniture	139,000
1687	Dari Company for importing electrical and non-electrical appliances and materials, their spare parts and electronic devices	138,686
1688	Sanafi Company for importing electrical and non-electrical appliances and their spare parts	138,682
1689	Almutasela alibya for Agricultural and Livestock Production, Development and Investment	138,190
1690	Al-Tariaq Al-Jadeed Company for importing medical equipment, medicines, medical preparations, and maternal and child supplies	137,972
1691	Nawar Food Industries Company	134,538
1692	Altatwer alzerae Company for importing agricultural machinery, supplies and spare parts	133,208
1693	Alkosuba Company for Importing Fertilizers	132,900
1694	Almazar alhadeta Company for importing agricultural machinery, supplies and spare parts	132,300
1695	Al Maharah alalmia Company for Importing Foodstuffs	130,000
1696	Al-Ertiqaa Medical Company for importing medicines, medical preparations, and maternal and child supplies	129,580
1697	New Kairouan Furniture Import Company	128,922
1698	Al-Rahma Factory for manufacturing aluminum doors and windows	128,614
1699	Al-Fakhama Group Company for importing clothes and textiles	127,792
1700	Azhar Al Rabeeh Paper Tissue Manufacturing Company is a limited liability company	126,400
1701	Taziz Company for Building Materials Industry	126,028
1702	Al-Amal Company for the manufacture of plastics and their derivatives	125,450
1703	Mansoura Furniture Import Company	124,530
1704	Al-Riyadah Company for Sponge and Mattresses Manufacturing	124,400
1705	Dar Al-Technah Company for importing communications and information technology supplies	124,129
1706	Al-Hadaf alsaidalia Company for importing medicines, medical preparations, and maternal and child supplies	123,868

1707	Alibia almutakasesa Libyan company for importing chemicals and agricultural supplies	123,290
1708	Al-Barina Company for importing medicines, equipment, supplies, laboratories, medical preparations, mother and child products	122,157
1709	Al-Sanwan Al-Jadeed Company for importing foodstuffs, livestock and meat	122,010
1710	Al-Kafi Company for importing medicines, medical equipment, and maternal and child supplies	121,464
1711	Souq Al-Khamis Company for Feed Industry	121,390
1712	Almanatq alhara Company for importing medicines and medical equipment	120,166
1713	Strine Company for importing electrical and non-electrical appliances, spare parts, electronic devices and salt	119,456
1714	Mian Modern Company for importing foodstuffs, livestock and meat	118,877
1715	Sama Al-Andalus Company for importing and distributing medicines	118,002
1716	Al-Ibriq Al-Dhahabi Company for importing household materials	117,175
1717	Al-Talaiah altbia Company for importing medical equipment and supplies	116,720
1718	Dar Al-Bunyan Decoration Works Company	115,819
1719	Khairat almutwaset alalamia Company for importing foodstuffs, livestock and meat	114,956
1720	Al-Abar aldwalia Oil Services Company is a subsidiary of NATCO Group for Trading and Investments Holding Company	114,885
1721	Al-Shatt Company for importing building materials, sanitary materials and accessories	114,761
1722	Gradual Horizon Company for Building Materials Industry	114,375
1723	Siraj Al-Athmal Company for importing transportation means and accessories	114,317
1724	SR Company Services and Environmental Solutions	114,255
1725	Al-Dakka alsehia Company for importing orthopedic devices, equipment and medical supplies	114,091
1726	Shams Al-Aseel Libyan Company for importing foodstuffs, livestock and meat	113,850
1727	Al-Jazeera Al-Kubra Company for the manufacture of aluminum and plastic windows	113,358
1728	Zein alalem Food Industries Company	112,725
1729	Almaxara alibiya Company for Poultry	112,352
1730	Aras Company for importing building materials, sanitary materials and accessories	112,055
1731	Al-Bustan Al-Awal Company for Importing Foodstuffs	111,482
1732	Al-Manar Food Industries Company	111,396
1733	Al Hadaf Al Sami Company for importing household and electrical materials	111,319
1734	Wadi Nalut Company for bottling water, beverages and foodstuffs	111,000
1735	Crystal alalmia Co., Ltd. for the manufacture of paint and its supplies	110,982

1736	Al-Fardous Complex Company for importing electronic, electrical and non-electrical devices	110,000
1/30	and their spare parts	110,000
1737	Afia alhadita Company for importing restaurant and cafe equipment and supplies	109,906
1738	Al Fakhama aljadida Company for importing building materials, sanitary materials and accessories	109,110
1739	Al-Riyadah Al-Kubra Company for importing modern cars	108,627
1740	Libyan Sparkle Company for importing furniture and its accessories	108,159
1741	Al Wasl aldawalia Building Materials, Sanitary Materials and Accessories Company Limited	108,000
1742	Alebda almtatwer Company for Importing Foodstuffs, Livestock and Meat	106,137
1743	Al-Qasr aldwalia Company for importing agricultural equipment	105,002
1744	Tamasi alalmia Food Industries Company	101,852
1745	Maamoura aljadida Company for Mills, Feeds and Rice Mills	100,800
1746	Alhawafer alibia Company for importing agricultural machines and their spare parts	100,325
1747	Al-Sira Al-Tayebah Company for Importing Foodstuffs	100,000
1748	Al-Maeda Al-Tayba Company for importing foodstuffs, livestock and meat	99,981
1749	Al-Andalus alula Company for Importing Raw Materials	99,872
1750	Asad Al-Thaghoor Company for Food Industries and Grain Milling	98,794
1751	Al-Rukn Al-Rafi'a Company for Importing Electrical Appliances and Materials, Limited Liability Company	98,650
1752	Qitaf Al Masiyah Steel Industries Company	98,638
1753	Al-Jawhara aldawlia Company for importing foodstuffs, livestock and meat	97,798
1754	Nugum algeda alibi Company for importing foodstuffs	97,472
1755	Al-Zajel Company for importing foodstuffs, livestock and meat	96,780
1756	Qosoukra Company for importing foodstuffs, meat and livestock	96,000
1757	Sarh Misrata Company for importing transportation means and accessories	93,050
1758	Zad Al Baraka Company for Importing Foodstuffs	92,800
1759	Aldawlia Tripoli Educational Services Company	92,750
1760	Namariq Al-Khair Company for importing decorative materials, hardware, and cleaning materials	92,512
1761	Al-Meeza International Company for importing building materials	92,000
1762	Aseel Al-Khair Company for Importing Foodstuffs	90,468
1763	Amatar Ghaim Company for importing foodstuffs, livestock and meat	89,378
1764	Almagmut alraida company for manufacturing cups and cafe supplies	89,100

1765	Sahara Arabia Company for importing smart, electronic and electrical devices and their accessories	88,500
1766	Alaser alhadet Company for importing foodstuffs, livestock and meat	86,811
1767	Al-Itqan Company for Aluminum and PVC Manufacturing	86,480
1768	Nawfed libya Company for importing foodstuffs, livestock and meat	86,400
1769	Madain Sheba Company for importing foodstuffs, livestock and meat	86,292
1770	Bawbet africai Company for importing transportation means and accessories	86,000
1771	Trablau alalamia Company for Importing Foodstuffs	85,523
1772	Al Douma Company for importing cars and their spare parts	83,339
1773	Adrar Libya Company for importing cleaning materials, decorative materials, and hardware	82,787
1774	Sakhrah Ghat Company for importing building materials, sanitary materials and accessories	82,387
1775	Amaq Al Mediterranean Company for importing building materials and sanitary materials	82,197
1776	Altour alamia Poultry Breeding Company	81,480
1777	Al-Majdoub Factory manufactures car exhaust parts	81,350
1778	Rabieh Company for importing foodstuffs, livestock and meat	81,200
1779	Al Bustan Food Industries Company	80,500
1780	Dari altegaria Company for importing transportation means and accessories	79,405
1781	Al-Asal altebia Company for disinfection, sterilization and infection control services	78,731
1782	Alalem aljaded Company for importing foodstuffs, livestock and meat	78,000
1783	Alalam alwatania Company for Food Industries	77,910
1784	Manar Al-Ghad Company for Importing Foodstuffs	77,846
1785	Jawharat Al-Um Company for importing maternal and child supplies	77,800
1786	Falcon Company for Importing Foodstuffs	77,350
1787	Trans-Saharan Communications and Informatics Company	74,500
1788	Bayader Al-Naama Food Industries Company	74,243
1789	Al-Mualachal Group Company for importing all kinds of insulating materials	73,995
1790	Rubia Company for importing medical equipment and supplies	73,736
1791	Al Mazari Company for importing foodstuffs, livestock and meat	72,420
1792	Dar tarablus Company for importing clothing, textiles and leather goods	72,365
1793	Alrefag aljuded Company for Importing Livestock and Meat	72,200
1794	Al-Hasad Company for poultry breeding, agricultural and animal production	71,699
1795	Al-Tafawuq Company for importing clothing, textiles and leather goods	71,543

1796	Alkafa alfaiqa Company for Installation and Maintenance of Electrical and Mechanical Equipment, Limited Liability	70,350
1797	Qitaf Company for importing medical equipment, medical preparations, and maternal and child supplies 10	70,221
1798	Quraish Company for Importing Building Materials	70,000
1799	Misk Al-Ghaba Company for importing foodstuffs and livestock	69,575
1800	fada Libya Company for Tourism Services	69,315
1801	Aletegah alawl Company for importing agricultural supplies	67,970
1802	Al-Tilal Company for Paper Manufacturing and Printing Supplies	67,640
1803	Al-Mashareq aldawlia Company for importing machinery, heavy equipment, supplies and spare parts	66,613
1804	Aqar Oil Services Company	66,000
1805	Shaheen Al-Jabal International Company for importing building materials	65,074
1806	Al-Bardi Company for the manufacture of soft and healthy paper	64,925
1807	Alaem almonadem Technology Systems Company	64,150
1808	Nebras Modern Building Company for importing building materials, sanitary materials and accessories	63,264
1809	Al Nasiriyah Company for importing medical equipment, medicines, medical preparations, and maternal and child supplies	63,069
1810	Tilal tebia Company for importing medical equipment, medicines, medical preparations, and maternal and child supplies	63,050
1811	Fanos Libya Company for importing and selling furniture and accessories	62,732
1812	Ayadi Al-Rowad Company for bottling and packaging detergents	62,200
1813	Kaleb almutawset aldahabi Company for importing foodstuffs, livestock and meat	61,627
1814	Mansoura Company for manufacturing, distributing and trading all cleaning materials	60,415
1815	Mashafi Company for importing medicines, medical equipment and supplies	60,293
1816	Burgan alhadeta Company for importing transportation means and accessories	58,201
1817	Al-Aseel Factory for Manufacturing Aluminum Doors and Windows	58,131
1818	Almugamet almutamez alhadita Company for importing foodstuffs, livestock and meat	58,080
1819	Taiba aldawlia Company for importing furniture and accessories	57,812
1820	Altanmia alebya Company for the Production of Animal and Agricultural Production Supplies LLC	57,812
1821	Al-Sameya Al-Safia Company for Importing Medical Equipment	57,699

1822	Qara Libya Group Company for importing transportation means, accessories and spare parts	57,668
1823	Al-Bayader Al-Jadeeda Company for importing home and office furniture	56,950
1824	Almasa aldawlia Company for the manufacture of sponge and mattresses	56,356
1825	Swaim Company for importing transportation means and accessories	56,246
1826	Kandy Company for importing foodstuffs, livestock and meat	55,800
1827	Al-Tawam Company for importing medical equipment, medicines, medical preparations, and maternal and child supplies	54,513
1828	Al-Raqqa Company for importing sports equipment and clothing	54,025
1829	Al-Buraq alburaq Company for importing transportation means, oils and their accessories	53,938
1830	Almarai Al Naameh Company for flour mills, feed industry and rice mills	52,695
1831	Al Sharara Company for importing building and sanitary materials	52,100
1832	Sahil Al-Henshir Company does not import household materials	51,996
1833	Al Dhabi Food Industries, Mills, Feed Mills and Rice Mills Company	51,013
1834	Al-Mashhar Company for importing building materials, sanitary materials and accessories	50,636
1835	Food Ship Company for Importing Foodstuffs	50,270
1836	Masaya Al-Sham Baking and Sweets Company	50,060
1837	Alnajem aldahabe Company for importing medical equipment and supplies	50,000
1838	Al-Anwaf Al-Jadeeda Company for importing transportation means, spare parts, tires, oils, and all their accessories	48,200
1839	Albehar alsaba Company for importing foodstuffs, livestock, meat, vegetables and fruits	47,556
1840	Nahj Al-Khair Company for importing foodstuffs, livestock and meat	47,104
1841	Al-Kaffaa Agricultural Company for importing agricultural machinery, supplies and spare parts	47,091
1842	Sanabel Al-Andalus Company for importing foodstuffs	46,954
1843	Al-Akil Company for Importing Foodstuffs	46,800
1844	Oya alalmia Company for importing medical equipment and supplies	46,575
1845	Alibia almutakamela Oil Services Company	46,466
1846	Bawabat Al Sharq Company for Importing Raw Materials	45,938
1847	Jawaher Sabratha Company for importing	45,791
1848	Alpha Chemical Industries Company	45,750
1849	Jinan Al-Wadi Food Industries Company	45,000
1850	Sharekat shalmal africia Company for electrical and non-electrical appliances and materials, their spare parts and devices	44,400
1851	Ghaida Company for Importing Chemicals	44,360

1852	Al-Argan Food Import Company	43,800
1853	Almasder alebia company for importing raw materials	43,750
1854	Badr Company for Paper Products Manufacturing and Printing	43,750
1855	Farm Company for importing agricultural machinery, supplies and spare parts	42,952
1856	Jawdet alasnaf Company for Importing Foodstuffs	42,642
1857	Al-Raqi Al-Jadeed Building Company for importing building and sanitary materials and their accessories	42,390
1858	Al-Reyadah alalmia Company for importing grains, seeds, fodder and agricultural supplies	41,988
1859	Al-Ahyaa Company for general cleaning, pest control, landscaping and catering services is a joint stock company	41,460
1860	Al-Sadeed Company for Importing Foodstuffs	41,443
1861	Alzee alwatani Company for importing foodstuffs, livestock and meat	40,654
1862	Al-Durar Company for importing maternal and child supplies	40,420
1863	Al-Wafa Chemical Industries Company	40,200
1864	Bawabet albena Company for the manufacture of aluminum and PVC	40,080
1865	Bait altam Company for importing foodstuffs	39,502
1866	Al-Istabraq Al-Dhahabi Company for importing raw materials	38,900
1867	Qowat alreah Company for importing machinery, heavy equipment, and factory and workshop equipment	37,708
1868	Darb Al-Imtiaz Company for importing means of transportation and their accessories	37,338
1869	Hadir Al Wadi Company for importing foodstuffs, livestock and meat	36,000
1870	Al Rawafed Al Arabiya Company for importing workshop and factory equipment, various means of transportation, other parts and raw materials	35,550
1871	Elegant Company for the manufacture of chocolate and sweets	34,896
1872	Al-Oula Company for the manufacture of trailers and truck bodies	34,780
1873	Qasr Al Fan Furniture Import Company	34,508
1874	Norseen Company for Importing Medical Equipment	34,405
1875	Karzaz aldalia Company for importing transportation means and accessories	33,558
1876	Al-Allama Company for importing medical equipment, medicines, medical preparations, and maternal and child supplies	33,082
1877	Al-Mesbar aldawlia Company for Communications and Information Technology	32,700
1878	Al-Maafah Medical and Health Services Company	32,653
1879	Ard Al-Khairat Al-Oula Company for importing foodstuffs, livestock and meat	31,104

1880	Al-Wadaq aldwalia Company for Importing Foodstuffs	30,500
1881	Al-Sabaa Company for importing clothes, shoes and leather goods	30,330
1882	Alsahen alfedi Company for importing foodstuffs, livestock and meat	29,374
1883	Tribulus Insurance Brokerage and Reinsurance Services Company	29,227
1884	Dougal International Oil Services Company	29,057
1885	Shihana Company for importing cleaning materials, perfumes and decorative materials	28,347
1886	Altaqnia altulatia Company for importing agricultural machinery and supplies	28,088
1887	Jawaret alsahra Company for importing poultry farm spare parts and supplies	28,024
1888	Al-Aman aldawlia Company for marketing oil, gas and all fuels	28,023
1889	Acement Tobacts Company for the manufacture of concrete mixtures	27,945
1890	Asdaf Company for importing building materials, sanitary materials and accessories	27,055
1891	Alhelal alibe Medical Company for importing medical equipment	26,325
1892	Al Adwaa Al Lamea Company for importing transportation means and accessories	26,303
1893	Al-Tahadin Paper Industries Company	26,265
1894	Al Majd Factory manufactures plastic bags	25,150
1895	Naya Company for importing building materials and supplies	25,000
1896	Al-Rehan Company for importing medical equipment, medicines, medical preparations, and maternal and child supplies	21,222
1897	Taiba Company for Importing Foodstuffs	21,086
1898	Alkobra alhadeta Company for Feed Industry	20,625
1899	Daqqa Al-Fardous Company for importing foodstuffs, livestock and meat	19,000
1900	Maleket albaher Company for importing building materials, sanitary materials and accessories	18,900
1901	Al-Alous Medical Services Company	16,935
1902	Al-Bahar aldawlia Company for Importing Medical Equipment	16,250
1903	Emaar almutawsed Company for importing building materials, sanitary materials and accessories	16,119
1904	Sawaed Al-Quwa Company for importing heavy equipment and machinery	16,091
1905	Al-Tarzi alebe Company for importing clothes, textiles, shoes and leather goods	13,726
1906	Hi class Communications and Technology Company	11,966
1907	Al-Deqqa Company for the manufacture of feed and its derivatives	10,800

By Goods or Services - Private Sector

From 1/1 - to 30/11/2023

Order.	Goods or services	Value in USD
1	Production and Operation Supplies	2,030,155,306
2	Miscellaneous Food Commodities	1,199,595,594
3	Essential Commodity Production Requirements	1,135,222,440
4	Feed	847,352,432
5	Building Materials and Construction Supplies	842,604,343
6	Electronic Equipment	783,466,947
7	Transportation, tires, batteries and spare parts	705,202,214
8	Machinery and Equipment	521,865,562
9	Live and frozen meat	458,883,417
10	Household and Household Electrical	391,733,493
11	Foodstuffs	379,664,852
12	Milk	329,999,639
13	Medicines	250,666,477
14	Milk, diapers and baby food	182,773,654
15	Furniture	160,814,500
16	Cheeses	148,970,497
17	Tobacco of all kinds and accessories	129,333,017
18	Cleaning Materials	123,070,265
19	Agricultural	88,873,918
20	Agricultural	65,104,047
21	ICT Services	65,052,986
22	Fruits and Vegetables	64,035,041
23	Various navigational services	45,770,326

24	Gold import transfer	42,233,983
25	Cleaning Materials	39,642,425
26	Airlines Transfers	31,929,419
27	Production and Operation Services	30,669,122
28	Clothing and Shoes	30,239,230
29	Sanitary materials	27,520,331
30	Special requests for Libyan Wings Company	25,602,967
31	Stationery	19,616,354
32	Butter	9,366,544
33	Fish and Marines	9,102,606
34	Ghadames Airlines Company	8,131,246
35	Oia Airlines expenses	7,679,613
36	Carpets and Textiles	7,382,294
37	Libyan Air Transport Company	7,140,673
38	Ghee	5,257,944
39	Insurance Companies Transfers	3,487,265
40	Veterinary Medicines	3,469,023
41	Miscellaneous	3,361,997
42	Sama Mediterranean Airlines Company	2,382,497
43	Costs of Tourist Services	1,939,086
44	United Insurance Company	1,194,315
45	Goods for public services	1,019,922
46	Medical	884,284
47	Iron and Steel Plant Operating Requirements	732,366
48	Training Course Transfers	611,613
49	Libyan Airlines Requests	485,195

Accepted Coverage Requests According to Country of Origin - Private Sector From 1/1 - to 30/11/2023

Order.	Country of origins	Value in USD
1	Turkey	2,263,062,379
2	Egypt	1,703,001,622
3	China	1,236,297,546
4	Russian Federation	848,939,048
5	India	638,609,078
6	Tunisia	453,544,938
7	Brazil	399,148,435
8	United Arab Emirates	375,924,945
9	Italy	360,795,388
10	Germany	269,402,287
11	Netherlands	218,260,143
12	Thailand	202,806,058
13	Argentina	191,072,170
14	Ukraine	190,199,599
15	Ireland	169,824,241
16	Spain	168,683,603
17	South Korea	113,055,086
18	Belgium	109,506,900
19	United States	108,769,097
20	New Zealand	89,958,246

21	Indonesia	87,100,487
22	Saudi Arabia	86,913,174
23	France	86,787,648
24	Japan	69,970,222
25	Europe	69,447,403
26	Algeria	67,692,188
27	Ecuador	59,268,294
28	Poland	55,566,282
29	Austria	45,195,834
30	Sweden	39,642,565
31	Greece	39,138,141
32	Switzerland	38,453,971
33	Sri Lanka	35,254,565
34	United Kingdom	34,678,698
35	Romania	32,940,836
36	Oman	28,511,800
37	Hungary	26,115,875
38	Morocco	26,024,905
39	Jordan	24,903,547
40	Bulgaria	17,765,736
41	Taiwan	17,754,922

42	Denmark	17,488,515
43	Portugal	16,997,539
44	Canada	16,209,102
45	Colombia	15,379,508
46	Slovenia	11,776,232
47	Viet Nam	10,153,526
48	Lithuania	7,232,534
49	Asia	6,455,450
50	Gabon	6,254,867
51	Uruguay	5,849,222
52	Malaysia	5,612,862
53	Slovakia	5,504,019
54	Australia	4,976,834
55	Malta	4,317,487
56	Finland	4,211,355
57	Serbia	3,027,753
58	Costa Rica	2,664,566
59	Cyprus	2,178,978
60	South Africa	1,898,251
61	Norway	1,850,208
62	Bahrain	1,783,654
63	Moldova	1,674,000
64	Croatia	1,656,384
65	Equatorial Guinea	1,608,024
66	Lebanon	1,599,160

67	Paraguay	1,470,000
68	Luxembourg	1,227,500
69	Namibia	1,088,582
70	Qatar	1,072,350
71	Europe	1,052,014
72	Pakistan	979,940
73	Guatemala	878,400
74	Czech Republic	791,458
75	Nigeria	612,803
76	Bosnia and Herzegovina	535,423
77	Estonia	516,532
78	Bangladesh	456,877
79	Latvia	368,920
80	Singapore	366,463
81	Mexico	319,002
82	Chile	313,404
83	Congo	268,805
84	Saint Lucia	149,948
85	Ethiopia	140,544
86	Benin	122,500
87	Kenya	57,100
88	Ghana	50,400
89	Tanzania	40,040
90	Macu	38,015
91	Former Yugoslav Republic of Macedonia	26,682
92	Sierra Leone	1,647

Accepted Coverage Requests According to Beneficiary Country - Private Sector From 1/1 - to 31/10/2023

Order.	Beneficiary Country	Value in USD
1	United Arab Emirates	3,955,241,999
2	Egypt	1,206,731,623
3	Turkey	1,066,387,255
4	United Kingdom	643,116,305
5	Switzerland	641,894,948
6	Tunisia	544,469,902
7	Italy	398,349,629
8	China	375,828,949
9	Austria	304,363,095
10	Spain	257,013,873
11	Netherlands	212,876,616
12	Japan	170,190,170
13	Germany	158,519,111
14	South Korea	158,276,423
15	Thailand	153,246,634
16	Canada	113,629,144
17	France	104,347,549
18	Hong Kong S.A.R.	63,816,819
19	New Zealand	49,863,019
20	India	45,257,353
21	Malta	44,695,241
22	Могоссо	38,279,125
23	Belgium	37,503,853
24	Jordan	36,849,019

_		
25	Indonesia	31,791,557
26	Saudi Arabia	30,866,415
27	United States	30,467,195
28	Hungary	29,435,459
29	Oman	27,516,665
30	Cyprus	27,358,762
31	Ireland	26,890,143
32	Denmark	25,162,840
33	Romania	23,531,290
34	Sweden	22,675,874
35	Sri Lanka	20,466,884
36	Poland	18,535,704
37	Mauritius	18,245,368
38	Ukraine	15,459,675
39	Algeria	15,425,765
40	Greece	15,378,106
41	Portugal	11,663,972
42	Singapore	11,559,342
43	Luxembourg	9,991,047
44	Slovakia	9,897,500
45	Slovenia	9,758,572
46	Estonia	6,964,191
47	Bahrain	5,419,600

48	Australia	5,078,734
49	Lithuania	5,034,909
50	Brazil	4,637,788
51	Bulgaria	4,530,140
52	Finland	4,010,871
53	Viet Nam	3,946,652
54	Serbia	3,027,753
55	Malaysia	2,647,143
56	Qatar	2,200,790
57	South Africa	1,723,943
58	Lebanon	1,432,763
59	Andorra	1,251,423
60	Pakistan	958,735
61	Taiwan	646,067
62	Liechtenstein	617,222
63	Uruguay	605,625
64	Colombia	604,380
65	Nigeria	482,825
66	Albania	453,336
67	Bosnia and Herzegovina	434,187
68	Latvia	429,349
69	Gabon	267,996
70	Costa Rica	225,990
71	Czech Republic	214,645
72	Croatia	165,138
73	Bangladesh	155,480
74	Ethiopia	140,544
75	Norway	80,798
76	Кепуа	57,100
77	Sierra Leone	21,375

List of all entities - Public Sector

From 1/1 - to 30/11/2023

Order.	Entity Name	Value in USD
1	Libyana Mobile Phone Company	320,049,413
2	Libyan Iron and Steel Company	168,101,689
3	Almadar Aljadid Company	134,111,709
4	Administrative Centres Development Authority	58,928,103
5	General Authority of the Social Solidarity Fund	51,900,000
6	Arab Union Contracting Company J.S.C	45,586,990
7	Libya Telecom and Technology Company J.S.C	44,477,818
8	Hatef Libya Company	35,518,887
9	Afriqiyah Airways	23,799,029
10	Aljeel Aljadded Technology Company	14,802,960
11	Libyan International Telecommunications Company	14,585,302
12	Misurata Free Zone	11,162,584
13	Libya Insurance Company	10,419,983
14	National Mills and Feed Company	8,975,846
15	Libyan Airlines	8,693,221
16	General Electricity J.S.C	8,039,172
17	Al Ahlia Cement J.S.C	7,712,632
18	Social Security Fund	7,252,964
19	Housing and Utilities Projects Implementation Authority	5,323,320
20	Muamalat Financial Services Company	5,077,319
21	Tunisair Branch	4,420,000

22	General Company for General Cleaning Services Tripoli	3,290,127
23	Authority for the Construction and Maintenance of Ports a	2,315,300
24	Libyan Ports Company	2,162,894
25	Alenma Electric Investment Company	2,153,150
26	General Water Conversion Company	2,013,448
27	General Company for Paper and Printing	1,994,750
28	High Commission for the Care of People with Special Neec	1,949,824
29	Social Welfare Fund at the Ministry of Interior	1,300,694
30	Pediatric Hospital Benghazi	1,200,000
31	Libyan Federation of Insurance Companies	1,026,533
32	Civil Status Department	1,013,636
33	Systems Company for Electrical Construction J.S.C	907,019
34	University Hospital Tripoli	740,896
35	State Company for Importing Security Goods J.S.C	578,825
36	Ras Ajdir Musaed new highway project Implementation	498,751
37	Libyan Accreditation Centre	443,290
38	Libyan Ground Services Company	394,619
39	Libya Post Company	245,865
40	University of Benghazi	174,977
41	Trucks and Buses Company	117,120
42	Applied Research and Development Authority	112,348
43	Libyan Anama Insurance Company J.S.C	30,203
44	Tatweer Real Estate and Tourism Investment Company	14,000
45	Libyan Numbering Association	6,116
46	National Agricultural Aviation Authority	1,829

According to Goods or Services - Public Sector

From 1/1 - to 30/11/2023

Order.	Goods or services	Value in USD
1	Libyana Mobile Phone Company Requirements	214,704,346
2	Iron and steel plant operating requirements	166,078,710
3	Almadar Aljadid Requirements	119,082,794
4	Communications and IT Services	114,963,361
5	Production and operation requirements	91,108,840
6	Electronic Devices	53,592,925
7	General Authority of the Social Security Fund	51,900,000
8	Arab Union Contracting Company	28,941,250
9	Hatef Libya Company Operating Requirements	26,964,828
10	Airline Transfers	18,069,610
11	Building Materials and Construction Supplies	12,656,945
12	Insurance Company Transfers	11,200,156
13	Libya Telecom and Technology Company	10,736,434
14	Production and Operation Services	9,004,040
15	Feeds	8,425,000
16	General Electricity Company Supplies	8,365,340
17	Machinery and Equipment	8,305,440
18	Afriqiyah Airways	7,937,269

19	Social Security Fund	7,252,964
20	Libyan Airlines Requests	6,524,390
21	Medicines	5,629,344
22	Transportation, tires, batteries and spare parts	4,459,168
23	Tunisair	4,420,000
24	Housing and Utilities Projects Authority	4,061,781
25	Operating needs of Muamalat	3,924,351
26	Port operation and maintenance requirements	2,653,873
27	General Water Conversion Company Supplies	2,013,448
28	Stationery	1,994,750
29	Libyan Ports Company	1,809,209
30	Social Welfare Fund	1,300,694
31	Health Treatment Transfers	1,200,000
32	National Cement Company	920,337
33	Household and Electrical	813,828
34	Clothing and Shoes	755,974
35	Essential Commodity Production Requirements	675,815
36	State Company for Importing Security Goods	578,825
37	Insurance Companies Requests	182,873
38	Training Course Transfers	172,348
39	Miscellaneous	114,977
40	Libyan Federation of Insurance Companies	93,690
41	Port Operating Requirements	15,112
42	Tatweer Real Estate and Tourism Investment Company	14,000
43	Libyan Numbering Association	6,116

According to Country of Origin - Public Sector

From 1/1 - to 30/11/2023

Order.	Country of origins	Value in USD
1	China	378,931,368
2	Sweden	113,097,289
3	Brazil	74,027,618
4	Bahrain	59,635,709
5	Turkey	53,837,398
6	South Korea	51,900,000
7	Tunisia	43,052,862
8	United Kingdom	39,474,649
9	United States	31,463,967
10	Hong Kong S.A.R.	27,229,705
11	Italy	14,018,714
12	United Arab Emirates	13,040,514
13	Netherlands	12,836,313
14	Egypt	12,592,723
15	Germany	11,399,491
16	Finland	10,298,269
17	Europe	9,209,540
18	Russian Federation	8,838,000
19	Spain	5,560,455
20	Saudi Arabia	5,497,056
21	India	4,588,860
22	Belgium	4,237,831
23	France	4,234,993
24	Malta	3,256,181
25	Poland	2,968,378
26	Jordan	2,845,735
27	Thailand	2,202,548

28	Austria	1,805,254
29	Japan	1,570,037
30	Slovenia	1,435,519
31	Luxembourg	1,353,111
32	Greece	1,039,304
33	Ireland	946,238
34	Australia	774,468
35	Mauritius	731,746
36	Romania	625,131
37	Morocco	474,501
38	Malaysia	415,455
39	Switzerland	381,399
40	Portugal	333,731
41	Bulgaria	294,538
42	Lebanon	262,141
43	Norway	259,262
44	Oman	163,263
45	Algeria	110,850
46	Denmark	104,357
47	Bosnia and Herzegovina	91,140
48	Qatar	79,219
49	Europe	46,651
50	Canada	26,520
51	Kenya	10,400
52	Sierra Leone	4,539
53	Singapore	3,409
54	Hungary	2,993
55	Senegal	2,902
56	Ghana	911

According to Beneficiary Country - Public Sector

From 1/1 - to 30/11/2023

Order.	Country of origins	Value in USD
1	China	338,073,590
2	Sweden	114,025,798
3	United States	78,093,927
4	United Kingdom	63,947,610
5	Bahrain	59,635,709
6	Tunisia	53,266,493
7	South Korea	51,900,000
8	Turkey	48,162,157
9	Hong Kong S.A.R.	43,706,577
10	Austria	18,879,275
11	United Arab Emirates	17,416,981
12	Italy	13,945,995
13	Spain	13,904,819
14	Netherland	12,818,685
15	Egypt	12,620,186
16	Germany	12,430,870
17	Switzerland	10,755,608
18	Finland	9,792,604
19	Slovenia	6,505,508
20	Saudi Arabia	5,420,356
21	France	4,852,413

22	Belgium	4,493,207
23	India	3,478,014
24	Malta	3,465,716
25	Jordan	3,072,675
26	Denmark	1,574,264
27	Ireland	1,282,812
28	Japan	1,231,000
29	Mauritius	731,746
30	Greece	697,554
31	Slovakia	578,825
32	Norway	489,904
33	Morocco	474,501
34	Malaysia	358,756
35	Portugal	333,731
36	Bulgaria	294,538
37	Lebanon	262,141
38	Luxembourg	183,111
39	Europe	148,592
40	Algeria	110,850
41	Singapore	81,814
42	Qatar	79,219
43	Canada	26,520
44	Kenya	10,400
45	Sierra Leone	4,539
46	Senegal	2,902
47	Poland	2,663

Accepted Coverage Requests - Banking Sector

From 1/1 - to 30/11/2023

"Descending order"

Order.	Bank	Value in USD
1	First Gulf Libyan Bank	14,015,551
2	United Bank for Commerce and Investment	3,193,939
3	Aman Bank for Trade and Investment	2,784,330
4	Andalus Bank	2,214,297

According to Goods and Services - ${\bf Banking\,Sector}$

Order.	Goods or Services	Value in USD
1	Profit Transfer to the Foreign Partner - First Gulf Bank of Li	14,015,551
2	Profit Transfer to the Foreign Partner - The United Bank	3,193,939
3	Protection System Costs	993,999
4	Visa raw cards	532,519
5	Payment of a guarantee value	500,000
6	Financial guarantee MasterCard	450,000
7	Display screens	414,033
8	Purchase of system licenses	337,733
9	Payment of the guarantee value	300,000
10	Paper Counting Machines	284,539
11	20 ATM machines and spare parts	274,077
12	System Support Services - Banks	267,696
13	External transfer	200,000
14	Android Devices	126,763
15	400 POS devices	101,410
16	Air Conditioning	56,990
17	Foreign Transfer	20,000
18	Multiple Documentation - Maintenance	20,000
19	Reimbursement of SWIFT expenses	19,496
20	Programming	19,191
21	Renewal of technical support services	17,158
22	Renewing Services Fee	12,772
23	Prepaid Cards	11,750
24	Review of the SWIFT system	5,788
25	Software Products and Services	4,944
26	External transfer	4,944
27	System Licenses	4,944
28	Subscription Fees	4,944
29	Oracle software customization	4,500
30	Payments for products	4,200
31	Subscription fees	2,237
32	ATM Cards	2,000

According to Country of Origin - Banking Sector From 1/1 - to 30/11/2023

"Descending order"

Order.	Country of origin	Value in USD
1	United Arab Emirates	14,471,164
2	Bahrain	3,193,939
3	Canada	1,000,000
4	Morocco	993,999
5	China	642,206
6	Spain	532,519
7	United States	527,391
8	France	284,539
9	Hungary	274,077
10	India	144,500
11	South Korea	56,990
12	Belgium	38,992
13	Lebanon	25,788
14	United Kingdom	22,013

According to Beneficiary Country - Banking Sector

Order.	Beneficiary Country	Value in USD
1	United Arab Emirates	15,019,578
2	Bahrain	3,468,016
3	United States	1,450,000
4	Morocco	1,222,172
5	Spain	532,519
6	France	284,539
7	India	144,500
8	Belgium	38,992
9	Lebanon	25,788
10	United Kingdom	22,013

Accepted Coverage Requests Foreign Transfers - Salaries From 1/1 - to 30/11/2023

"Descending order"

Order.	Entity	Value in USD
1	Embassy of the Republic of Turkey - Visa Fees Costs	21,731,052
2	Salary transfers for foreigners (102)	1,517,343
3	Flight Transfer - Transfer of surplus sales to Tunisian services	1,155,779
4	Embassy of the State of Qatar - Visa Fees Costs	3,083

According to Beneficiary Country - Foreign Transfers (Salaries)

Order.	Beneficiary Country	Value in USD
1	Turkey	21,774,035
2	Tunisia	1,217,933
3	Ukraine	253,432
4	India	205,107
5	Poland	185,437
6	Egypt	145,850
7	Bulgaria	135,736
8	Jordan	102,315
9	Philippines	91,661
10	Canada	43,510
11	Moldova	41,340
12	Sudan	41,000
13	United Arab Emirates	34,010
14	Germany	19,580
15	Syria	19,500
16	Bangladesh	18,796
17	Slovakia	14,000
18	Cameroon	11,890
19	Italy	11,402
20	Qatar	10,083
21	United States	10,000
22	Hungary	9,700
23	Iraq	6,740
24	France	4,200