# Central Bank of Libya

# Commercial Banks' Uses of Foreign Exchange

**During (1/1 – to 31/12/2023)** 



Banking and Monetary Supervision Department



# Foreign Exchange Expenditures' Movement Analysis

# From 1/1 – to 31/12/2023

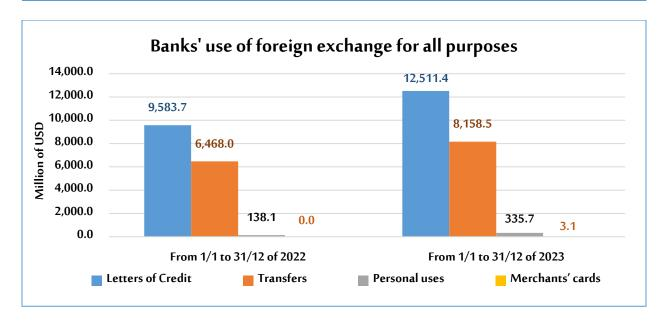
The total uses of foreign exchange by banks from 1/1 - to 31/12/2023 amounted to about \$21,008,707,117 compared to \$16,189,752,858 during the same months of 2022, with an increase of about \$4,818,954,319 at a rate of 29.8%.

The letters of credit accounted for **59.6**% of total bank uses of foreign exchange, personal purposes accounted for **38.8**% of total bank uses of foreign exchange, while transfers accounted for only **1.6**% of total uses.

#### The actual banks' uses of foreign exchange for all purposes

" in USD "

Expense	From 1/1 to 31/12 of 2022	From 1/1 to 31/12 of 2023	Change in value	Percentage change
Letters of Credit	9,583,657,504	12,511,393,122	2,927,735,618	%30.5
Transfers	138,106,683	335,690,316	197,583,633	%143.1
Personal uses	6,467,988,670	8,158,523,739	1,690,535,069	%26.1
Merchants' cards	-	3,100,000	3,100,000	-
Total	16,189,752,858	21,008,707,177	4,818,954,319	%29.8





#### Amounts sold to banks in foreign exchange for all purposes:

Within the framework of the Banking and Monetary Supervision Department's follow-up to the accepted purchase requests for letter of credits and remittances, submitted by commercial banks through the system for following-up requests for coverage, and foreign exchange sales for personal purposes, in accordance with the decision of the Board of Directors of the Central Bank of Libya No. (1) of 2020 regarding amending the exchange rate of the Libyan dinar and Banking and Monetary Supervision Department Circular No.(2020/9).

According to the table below, which illustrates the values sold of foreign exchange by banks, it is clear that National Commercial Bank was the most bank purchased foreign exchange from 1/1 — to 31/12/2023 with a market share of 13.9%, as the total amounts of foreign exchange purchased was about \$2,916,536,247, followed by Jumhouria Bank with a value of \$2,474,861,396, then was Wahda Bank in the third place with a value of \$2,393,449,360. Then Aman Bank for Trade and Investment was ranked fourth with a value of \$2,102,187,762, then the following banks come in terms of relative importance in order: Nuran Bank, Yaqeen Bank, the United Bank Libyan, Islamic Bank, Libyan Islamic Bank, and Sahara Bank. of the banks as shown in the table below, which also contains the order in which they were Banks during the same period last year 2022.

# Ranking of banks according to the total amounts sold of foreign exchange.

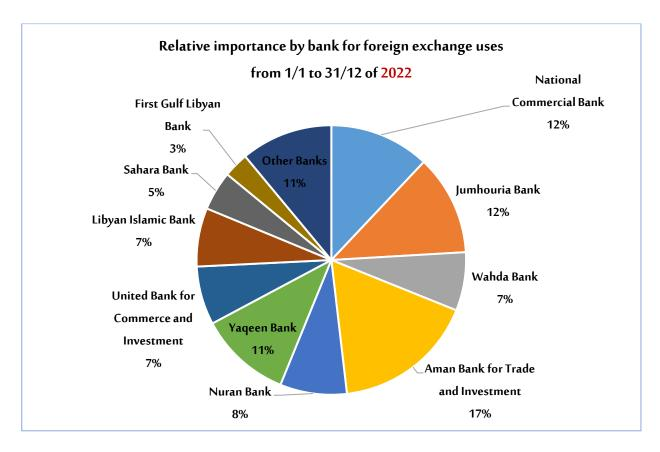
	F	rom 1/1 to 31/12 of <mark>2</mark> 0	)22	From 1/1 to 31/12 of 2023			
Bank	Order	Value in USD	Market Share	Order	Value in USD	Market Share	
National Commercial Bank	2	2,034,585,577	12.6%	1	2,916,536,247	13.9%	
Jumhouria Bank	3	2,029,331,697	12.5%	2	2,474,861,396	11.8%	
Wahda Bank	8	1,081,352,095	6.7%	3	2,393,449,360	11.4%	
Aman Bank for Trade and Investment	1	2,702,660,262	16.7%	4	2,102,187,762	10.0%	
Nuran Bank	5	1,287,920,698	8.0%	5	1,931,594,985	9.19%	
Yaqeen Bank	4	1,759,652,203	10.9%	6	1,632,794,918	7.8%	
United Bank for Commerce and Investment	7	1,088,414,262	6.7%	7	1,493,331,473	7.1%	
Libyan Islamic Bank	6	1,176,385,451	7.3%	8	1,447,552,124	6.9%	
Sahara Bank	9	759,834,453	4.7%	9	1,075,420,608	5.1%	
North African Bank	12	366,955,625	2.3%	10	718,732,747	3.4%	
First Gulf Libyan Bank	10	552,339,670	3.4%	11	625,512,858	3.0%	
Andalus Bank	16	123,330,179	0.8%	12	478,769,341	2.3%	
Assaray Trade and Investment Bank	11	387,199,550	2.4%	13	448,530,943	2.1%	
Bank of Commerce and Development	19	6,903,675	0.0%	14	409,200,382	1.9%	
Alwaha Bank	15	153,407,016	0.9%	15	252,070,056	1.2%	
Alwafa Bank	14	233,171,881	1.4%	16	230,763,994	1.1%	
Tadhamon Bank	17	116,706,646	0.7%	17	225,675,168	1.1%	
Libyan Foreign Bank	13	274,362,543	1.7%	18	91,179,028	0.4%	
Mediterranean Bank	18	55,239,375	0.3%	19	60,543,786	0.3%	
Alejma'a Alarabi Bank	20	0	0.0%	20	0	0.0%	
Total	-	16,189,752,858	%100.0	-	21,008,707,177	%100.0	

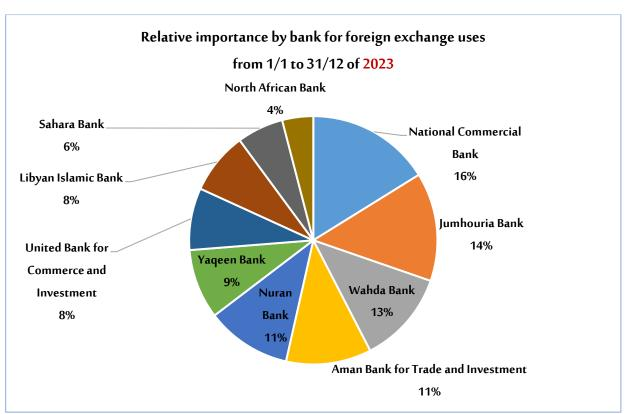


# Amounts sold to banks in foreign exchange - According to purpose.

"In Millions of USD"

		Letters of	Credit	Trai	nsfers	Personal	Purposes	Mercha	nts' cards
Order	Bank	From 1/1 to	From 1/1 to	From 1/1 to	From 1/1 to	From 1/1 to	From 1/1 to	From 1/1 to	From 1/1 to 31/12
		31/12 of 2022	31/12 of 2023	31/12 of 2022	31/12 of 2023	31/12 of 2022	31/12 of 2023	31/12 of 2022	of 2023
-1	National Commercial Bank	741,691,107	1,528,139,378	9,085,532	5,467,410	1,283,808,938	1,380,729,460	-	2,200,000
-2	Jumhouria Bank	1,238,485,079	1,408,973,217	9,452,118	54,253,179	781,394,500	1,011,635,000	-	0
-3	Wahda Bank	830,672,461	2,016,011,914	3,734,378	943,419	246,945,256	376,494,027	-	0
-4	Aman Bank for Trade and Investment	516,509,724	694,166,545	0	5,595,690	2,186,150,538	1,401,625,527	-	800,000
-5	Nuran Bank	1,140,075,173	1,546,611,754	10,183,910	38,779,785	137,661,615	346,203,445	-	0
-6	Yaqeen Bank	1,218,852,144	812,864,588	4,101,570	14,105,286	536,698,488	805,725,045	-	100,000
-7	United Bank for Commerce and Investment	471,735,002	517,607,984	4,898,493	3,377,258	611,780,767	972,346,231	-	0
-8	Libyan Islamic Bank	983,338,415	1,038,436,315	32,440,176	50,926,104	160,606,859	358,189,705	-	0
-9	Sahara Bank	322,010,848	433,891,766	9,054,791	12,465,347	428,768,814	629,063,496	-	0
-10	North African Bank	319,756,728	376,855,582	28,997,535	45,455,212	18,201,363	296,421,952	-	0
-11	First Gulf Libyan Bank	538,427,250	592,676,099	13,838,320	31,563,269	74,100	1,273,490	-	0
-12	Andalus Bank	122,365,446	424,173,656	964,732	8,663,874	0	45,931,812	-	0
-13	Assaray Trade and Investment Bank	382,600,298	404,858,400	0	31,812,119	4,599,252	11,860,424	-	0
-14	Bank of Commerce and Development	0	5,700,000	0	1,977,416	6,903,675	401,522,966	-	0
-15	Alwaha Bank	98,337,254	145,401,797	726,311	1,882,932	54,343,451	104,785,327	-	0
-16	Alwafa Bank	231,454,901	226,446,199	0	0	1,716,980	4,317,795	-	0
-17	Tadhamon Bank	116,706,646	225,675,168	0	0	0	0	-	0
-18	Libyan Foreign Bank	263,173,606	61,879,331	10,628,817	28,422,018	560,120	877,680	-	0
-19	Mediterranean Bank	47,465,421	51,023,430	0	0	7,773,954	9,520,357	-	0
-20	Alejma'a Alarabi Bank	0	0	0	0	0	0	-	0
	Total Grand	9,583,657,504	12,511,393,122	138,106,683	335,690,316	6,467,988,670	8,158,523,739	-	3,100,000

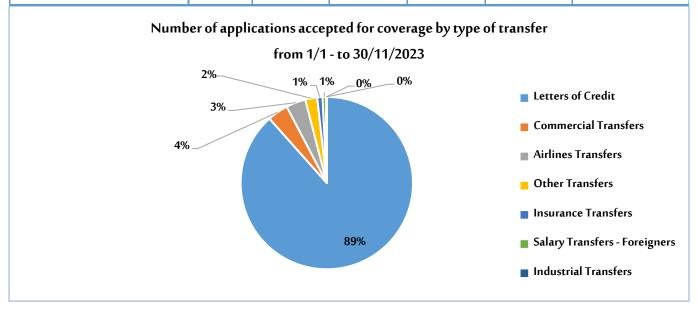




# Second: Accepted bank requests to cover Letters of Credit and transfers, except for personal purposes, from 1/1 - to 31/12/2023:

The number of companies, factories, public entities, and other entities whose applications were approved to purchase foreign exchange from 1/1 - to 31/12/2023 has reached (2,198), with a number of total requests amounting to 16,429 applications. Most of these applications were made in purpose to cover letters of credit, which were 14,627 applications, 89.0% of the total applications, as shown in the following table:

		Number	of requests			Relative
Transfer type	Private	Public	Banking	Various	Total	Importance %
	Sector	Sector	Sector	Entities		importance 70
Letters of Credit	14,272	347	8	-	14,627	89.0%
Commercial Transfers	539	67	-	4	610	3.7%
Airlines Transfers	49	368	36	2	455	2.8%
Other Transfers	48	278	2	3	331	2.0%
Insurance Transfers	42	128	-	-	170	1.0%
Salary Transfers - Foreigners	-	-	-	106	106	0.6%
Industrial Transfers	98	-	-	-	98	0.6%
Gold Importing Transfers	32	-	-	-	32	0.2%
Total	15,080	1,188	46	115	16,429	100%



# Firstly: Requests to all Sectors:

#### Banks' requests to cover letters of credit and transfers - all sectors

#### 1- According to the most beneficiary countries

The table below shows the values of banks' requests made by all sectors to purchase foreign exchange from 1/1 — to 31/12/2023, the table highlights the value in terms of **beneficiary countries**, the table shows that 32.0% of bank transfers to cover letters of credit or other transfers were to the United Arab Emirates, whereas Egypt was in second place with a rate of 9.6%, followed by Turkey, United Kingdom and China with rates of 9.5%, 6.1%, and 6.0%, respectively. The following table shows the important twenty beneficiary countries during 2022 and 2023.

#### Banks' requests to cover letters of credit and transfers — all sectors

(According to the top twenty beneficiary countries)

#### **During 2022 and 2023**

Order.	Beneficiary Country	2022
-1	United Arab Emirates	3,645,405,874
-2	Turkey	1,064,397,455
-3	Switzerland	825,079,622
-4	Tunisia	683,491,785
-5	United Kingdom	429,317,224
-6	Italy	378,531,096
-7	China	289,925,302
-8	Austria	281,443,501
-9	Spain	249,184,663
-10	Egypt	167,638,696
-11	United States	152,162,797
-12	South Korea	150,610,511
-13	Germany	146,051,595
-14	Oman	143,483,151

Order.	Beneficiary Country	2023
-1	United Arab Emirates	4,364,172,569
-2	Egypt	1,303,904,882
-3	Turkey	1,300,093,491
-4	United Kingdom	834,148,642
-5	China	816,147,914
-6	Switzerland	705,460,502
-7	Tunisia	650,791,522
-8	Italy	467,755,437
-9	Austria	349,865,688
-10	Spain	296,090,662
-11	Netherlands	245,679,726
-12	South Korea	230,088,376
-13	Germany	189,807,389
-14	Japan	185,837,684

-15	Thailand	132,529,779
-16	France	122,541,922
-17	Netherlands	116,824,424
-18	Japan	103,790,791
-19	Malta	76,451,716
-20	Bahrain	73,455,715

-15	Thailand	161,958,980
-16	Canada	148,709,620
-17	Sweden	138,957,365
-18	France	118,545,033
-19	United States	116,237,668
-20	Hong Kong S.A.R.	108,239,690

#### 2- According to the countries of origin for the goods or services

The table below shows the values of banks' requests madee by all sectros to purchase foreign exchange by **goods or services origins** from 1/1 – to 31/12/2023, it is clear that Turkey ranked first, as goods or services of Turkish origin accounted for 18.8% of the total accepted purchase requests. Imports of goods or services of Chinese origin came in second place, accounting for 13.53% of the total, and goods or services of Egyption origin accounted for 13.51% ranked third during the period, while goods and services of Russian origin accounted for 6.7%, and those of Indian origin accounted for 5.0%, while the goods and services of Brazilian origin accounted for 4.0% of the total. The following table shows twenty countries of origin for goods or services during 2022 and 2023.

#### Banks requests to cover letters of credit and transfers - all sectors

(According to the countries of origin for the goods or services)

#### **During 2022 and 2023**

"In USD"

Order.	Country of origins	2022
-1	Turkey	1,746,495,690
-2	Europe	1,207,043,816
-3	China	1,021,760,467
-4	Tunisia	923,144,819
-5	Egypt	747810066
-6	Russian Federation	452,524,252

Order.	Country of origins	2023
-1	Turkey	2,565,308,676
-2	China	1,846,591,986
-3	Egypt	1,844,850,377
-4	Russian Federation	914,490,723
-5	India	688,944,432
-6	Brazil	540,721,661

-7	United Arab Emirates	386,618,568
-8	Brazil	342,763,917
-9	Italy	338,059,020
-10	India	282,764,164
-11	Oman	244,714,148
-12	Thailand	214,849,032
-13	Ukraine	193,655,249
-14	Germany	142,828,208
-15	Argentina	126,536,691
-16	Spain	125,073,034
-17	South Korea	123,838,349
-18	United States	102,443,977
-19	Netherlands	76960201
-20	Saudi Arabia	73,906,573

Tunisia	537,012,137
United Arab Emirates	454,691,588
Italy	430,021,069
Germany	308,912,892
Netherlands	261,402,212
Thailand	228,498,482
Ukraine	207,821,124
Argentina	203,738,910
Spain	198,070,399
Ireland	189,757,377
South Korea	174,695,747
United States	168,618,176
Belgium	155,399,359
Sweden	154,995,547
	United Arab Emirates Italy Germany Netherlands Thailand Ukraine Argentina Spain Ireland South Korea United States Belgium

#### **Secondly: Requests According to Sectors:**

# Accepted bank requests to buy foreign exchange — According to sectors During 2023

Sector	Number of companies ,factories, or entities
Private Sector	2,035
Public Sector	49
Banking Sector	5
Foreigners (Salary Transfers)	115
Total	2,198

#### 1- Private sector:

Duing the period from 1/1 - to 31/12/2023, the number of private sector companies and factories were (2,035) whose requests foreign exchange to cover letters of credit and other transfers were approved. Banks' requests to purchase foreign exchange by the private sector to import production and operation requirements ranked first among total purchase requests during the period, accounting for 18.5% of total foreign exchange purchase requests. While the

requests to cover import of miscellaneous food commodities ranked second with relative importance of 10.1%, whereas the requests to cover essential commodity production requirements accounted for 9.3%, and the import of feed accounted for 7.3% of the total. The following table shows the purchase requests for commodities or services during 2022 and 2023.

# Purchase orders for the fifty most important goods or services - Private Sector

#### **During 2022 and 2023**

#### Descending order according to 2023

In USD			
Goods or services	2022	2023	
Supplies Production and Operation	1,135,788,142	2,325,955,998	
Miscellaneous Food Commodities	1,354,695,313	1,261,642,321	
Requirements Essential Commodity Production	1,562,383,226	1,171,504,990	
Feed	935,700,622	910,853,030	
Materials and Construction Supplies Building	413,931,450	886,531,476	
Equipment Electronic	405,284,005	831,864,473	
Transportation, tires, batteries, and spare parts	476,795,607	791,370,331	
Machinery and Equipment	274,877,274	606,198,053	
Foodstuffs	1,780,000	595,983,648	
Live and frozen meat	343,943,273	520,337,628	
Household and Household Electrical	288,590,997	417,418,654	
Milk	174,315,206	355,156,651	
Medicines	490,745,402	294,121,034	
Milk, diapers, and baby food	162,000,170	194,442,270	
Cheeses	129,139,434	165,001,239	
Furniture	151,602,146	162,247,794	
Tobacco of all kinds and accessories	95,011,165	148,475,217	
Cleaning Materials	135,947,715	134,682,161	
Agricultural	102,224,304	93,810,542	
Agricultural	0	92,542,273	
Fruits and Vegetables	57,717,171	69,337,736	
ICT Services	24,935,843	66,465,225	
transfer Gold import	0	55,170,912	
	Supplies Production and Operation Miscellaneous Food Commodities Requirements Essential Commodity Production Feed Materials and Construction Supplies Building Equipment Electronic Transportation, tires, batteries, and spare parts Machinery and Equipment Foodstuffs Live and frozen meat Household and Household Electrical Milk Medicines Milk, diapers, and baby food Cheeses Furniture Tobacco of all kinds and accessories Cleaning Materials Agricultural Agricultural Fruits and Vegetables ICT Services	Supplies Production and Operation 1,135,788,142  Miscellaneous Food Commodities 1,354,695,313  Requirements Essential Commodity Production 1,562,383,226  Feed 935,700,622  Materials and Construction Supplies Building 413,931,450  Equipment Electronic 405,284,005  Transportation, tires, batteries, and spare parts 476,795,607  Machinery and Equipment 274,877,274  Foodstuffs 1,780,000  Live and frozen meat 343,943,273  Household and Household Electrical 288,590,997  Milk 174,315,206  Medicines 490,745,402  Milk, diapers, and baby food 162,000,170  Cheeses 129,139,434  Furniture 151,602,146  Tobacco of all kinds and accessories 95,011,165  Cleaning Materials 135,947,715  Agricultural 0  Fruits and Vegetables 57,717,171  ICT Services 24,935,843	

24	Shoes Clothing and	34,241,341	54,923,552
25	navigational services Various	92,148,884	53,739,482
26	Materials Cleaning	40,090,932	46,447,746
27	Production and Operation Services	0	41,850,832
28	Airlines Transfers	1,640,242	34,561,356
29	Sanitary materials	40,596,548	29,918,769
30	requests for Libyan Wings Company Special	34,505,550	28,704,296
31	Stationery	16,001,136	20,743,592
32	Marines Fish and	6,361,800	9,778,346
33	Butter	10,824,777	9,475,098
34	Airlines Company Ghadames	877,394	8,724,084
35	expenses Oia Airlines	5,569,334	8,514,587
36	Textiles Carpets and	13,811,448	7,681,992
37	Ghee	12,705,157	7,154,906
38	Libyan Air Transport Company	0	7,140,673
39	Miscellaneous	208,532	4,085,741
40	Veterinary Medicines	3,117,445	3,856,657
41	Companies Transfers Insurance	4,197,756	3,521,727
42	Sama Mediterranean Airlines Company	14,508,802	2,382,497
43	Costs of Tourist Services	3,184,819	2,336,211
44	Burniq Air Requests	0	2,058,204
45	Medical	0	1,630,381
46	public services Goods for	1,946,693	1,194,315
47	Insurance Company United	193,456	1,019,922
48	Iron and Steel Plant Operating Requirements	2,100,469	926,994
49	Training Course Transfers	606,600	624,710
50	Libyan Airlines Requests	252,088	485,195
51	Goods Other	340,959	175,037
52	Tatweer Real Estate Investment Company	23,000	0
53	Water Well Drilling and Maintenance Rig	2,235,490	0
54	Alburaq Airlines Requests	1,506,054	0



#### Purchase orders according to the hundered most important companies - Private Sector

#### **During 2022 and 2023**

#### **Descending order according to 2023**

Order.	Company or factory	2022	2023
1	Al Naseem Food Industries	138,583,524	174,870,672
2	Toyota Libya Automotive and Spare Parts Trading and Import and Export	102,329,598	173,660,058
3	Wadi Al-Kouf Company for Mills, Feed and Rice Mills	80,880,783	142,387,665
4	Tareeq Alkara Company for Importing Foodstuffs	29,642,854	129,730,293
5	Africa Beverage Bottling Company	131,473,316	127,411,954
6	Doroob Libya Company for Importing Transportation Vehicles and Accessories	73,898,931	122,571,464
7	Al Mamoura Company for Importing and Distributing Foodstuffs	105,310,396	106,530,900
8	Alsharaq Allebee Company for Mills, Feed and Rice Mills	108,340,725	105,201,451
9	Sheryan Alhayah Company for importing all types of feed and supplements,	0	05 002 000
9	agricultural equipment, animal seeds and crawling grinding	U	95,982,090
10	Al-Jayed Food Industries Company	81,736,472	92,856,865
11	Al Bonyan Company for Smelting and Rolling Metals	70,950,397	83,482,558
12	Al-Rayhan Company for Food Industry	43,692,237	83,207,869
13	Trabulus Alkobra Company for the manufacture and packaging of tomatoes	15 712 404	83,027,012
13	and foodstuffs	15,712,481	03,027,012
14	Aljuda Alalameyah Alola Company for Feed Industry, Flour Mills and Food	18,899,962	70 204 002
14	Industries	10,099,902	79,201,882
15	Alwesam Adahabee Company for the manufacture of flour, mills, feed and rice	45,413,791	75,161,300
13	mills	45,415,791	73,101,300
16	Thel Ateen Company for the manufacture of dairy and its derivatives	3,000,000	67,452,000
17	Allebeyah Almotaheda Company for Bottling Beverages	10,155,000	67,023,763
18	Almotahed Aljadeedd Company for Importing Tobacco, Cigarettes and	0	62,096,914
10	Accessories	U	02,090,914
19	Sama Al-Riyaf Company for importing foodstuffs, vegetables, fresh fruits,	0	50 107 764
נו	livestock and meat	0	59,107,764
20	Ibtahj Atabeeaa Company for Importing Foodstuffs	0	57,816,120

	Al-Saraya Al-Raqi Company for importing foodstuffs, vegetables, fruits,		
21	livestock and meat	2,826,768	56,699,527
22	Alasalla Adahabyah Company for Mills and Rice Mills	40,604,308	55,311,351
	Al-Taj Alarekaah company for importing electronic and electrical appliances		
23	and their accessories and spare parts	27,373,655	55,204,553
24	Almasbobat Company for Building Materials Industry	0	54,400,880
25	Aljahez Company for Importing Foodstuffs	32,830,325	54,222,090
26	Al-Jaid Food Industries Company	59,822,952	53,856,275
27	Asawahel Adahabyah Company for Importing Foodstuffs	32,561,711	52,026,513
28	Saluk Company for the manufacture of feed of all kinds and mills	8,890,000	50,966,500
29	Al-Rafiq Al-Amthal Company for Building Materials Industry	0	49,815,863
30	Al-Anhar Flour Manufacturing Company	0	48,492,600
31	Al-Mawsim Company for Food Industries and Rice Mills	27,056,450	48,349,737
32	Alpha Company for Mills, Feed and Food Industries	18,808,248	48,265,579
33	Basmat Aljwada Company for Importing Foodstuffs, Livestock, Meat and Fruits	2,837,980	47,540,987
24	Adwaa Al Nayzak Company for importing electronic devices, electrical and	22,193,970	46,408,159
34	non-electrical devices and materials and accessories		
35	Alfateh Aljadeed Company for the manufacture of cleaning materials	0	46,197,317
36	Al-Itqan Almotaqadem Company for Flour Industry	0	45,860,270
37	Adwaa Afriqyah Company for the import of foodstuffs, livestock, and meat	0	45,666,569
38	Nebras Al-Khair Company for Feed Industry and Grain Milling	74,117,016	44,996,761
39	Tarbulus Alolaa Company for Mills and Fodder	0	42,417,490
40	Anaam Libya Company for Importing Feed and Supplements	0	41,850,000
41	Nawras Company for Feed Industry, Mills and Rice Mills	18,310,335	41,725,854
42	Nabth Alatlasee Company for Importing Livestock and Meat	18,098,210	40,888,373
43	Basmati Food Industries	0	39,877,779
44	Athemar Allebyah Company for Importing Foodstuffs	2,621,789	39,543,861
45	Jood Almosam Company for Aluminum Industry	0	39,533,500
46	Al Maisam Company for Importing and Maintaining Cars	22,267,297	38,870,302
47	Tajoura Al Hayat Food Industries	22,750,000	38,265,450
48	Al Mamoura Company for Food Industries, Mills and Feed	1,151,862	38,030,651

50	Al Mamoura Alola Company for Importing Foodstuffs	48,153,833	36,833,669
	Alrawabi Adahabeyah Company for Importing Building Materials and Sanitary		
51	Materials	3,006,234	36,662,436
52	Ishrakat Arabee Company for the manufacture and assembly of pumps	0	35,029,865
53	Asahel Company for Importing Livestock and Meat	17,202,722	34,829,985
54	Majmoat Al-Imtiaz Company for Importing Means of Transport and	9,506,132	34,614,538
34	Accessories	9,300,132	34,014,330
55	Al Sadd Alhadeeth Feed Manufacturing Company	67,490,159	34,587,777
56	Anwar Al-Madina Company for importing electrical and non-electrical	22,299,962	34,508,689
30	appliances and materials and their spare parts	22,299,902	34,300,003
57	Almostakshef Adoleyah Oil Services Company	0	34,503,073
58	Rawafed Algethaa Company for Importing Foodstuffs	125,720	34,470,473
59	Alboyoot Alkamelah Company for Importing Electronic Appliances	0	34,454,855
60	Al Taawun Factory for Feed Industry	17,635,500	33,964,656
61	Mabrouka Food Industries Company	0	32,648,294
62	Salouk Aljadeedah Company for Cement and Building Materials Industries	0	32,500,000
63	Gamma Plastic Industry Factory	7,012,910	32,360,016
64	Beta Cleaning Materials Factory	11,086,613	31,619,784
65	Safaa Al-Gouda Company for Flour Industry	0	31,600,250
66	Alqlaa Almotaaleqaa Company Building materials, paint, plastics, and raw	6,811,560	21 266 412
00	materials industry	0,011,500	31,366,412
67	Almadak Ateyeb company for importing foodstuffs, livestock, and meat	31,086,265	31,233,938
68	Al-Mashareq Aljadeedah Company for Importing Foodstuffs, Meat and Frozen	10,667,375	31,029,070
69	Al Mamoura Company for Agricultural and Animal Investment	17,052,606	30,842,837
70	Bustan Libya Company for Importing Foodstuffs	31,172,891	30,772,743
71	Haoth Shamal Afriqyah Company for the manufacture, desalination and	18,804,000	30,535,900
/ 1	bottling of drinking water	10,004,000	30,333,900
72	Judy Food Industries	0	30,476,818
73	Hadrian Food Import company Ltd.	29,654,774	30,296,717
74	Libyan Wings Aviation J.S.C	34,505,550	30,163,597
75	Al Rammah Food Import Company J.S.C	15,603,950	30,125,852
76	Al-Fadel Al-methalyah Company for importing raw materials	0	29,900,736

77	Lamsat Alhayah Company for importing medical equipment, medicines,	25,423,618	29,893,332
7 7	medical preparations, mother and child supplies	23,123,010	
78	Sama Almarai Company for Mills, Feed Industry and Rice Mills	18,741,115	29,286,238
79	Taif Food Import Company	17,448,217	29,104,738
80	Shamal Almotawaset Food Import Company	9,383,872	28,895,995
81	Mabrouka Food Import Company	0	28,887,065
82	Adri Company for Importing Transportation and Accessories	16,325,705	28,851,222
83	Ishbiliyah Company for Feed and Flour Industry	13,904,437	27,926,982
84	Ajwad Almoharekat company for importing cars	6,863,251	27,589,134
85	Alofok Company for Importing Mother and Child Supplies	22,612,756	26,890,951
86	Alsad Alalee Company for Electronic Devices Manufacturing	18,269,941	26,814,294
0.7	Alpha Company for Importing Medicines, Medical Equipment, Medical	42,004,220	26.754.404
87	Preparations and Mother and Child Supplies	12,891,330	26,754,491
00	Gethaa Aneel Company for Importing Foodstuffs, Vegetables, Fresh Fruits,	40 420 222	26 5 4 4 400
88	Livestock and Meat	48,438,332	26,544,400
89	Asawaead Company for Wood Industries	18,032,933	26,405,629
90	Riyada Company for Chemical Industries and Raw Materials	0	26,351,512
91	Alketarat Company for Importing Industrial Raw Materials	0	26,214,991
92	Jazan Alhadetahh Company for Importing Electrical and Non-Electrical	0	25 004 660
92	Appliances and Materials, Their Spare Parts, and Electro Appliances	U	25,801,668
93	Almethaq Alhadeeth Company for PVC Industry	7,607,560	25,527,023
94	Almajmoaa Almotaheda Company for Mills and Feed	107,326,840	25,427,523
95	Atahadee Asamed Company for Mills and Feed	3,666,252	25,409,660
96	Alertiqaa Almotamyez Company for Food Industries and Mills Rice Mills	13,373,186	25,341,959
97	Al Mamoura Poultry Hatchery Company	5,206,416	25,008,521
00	Shams Alwatan Alola Company for Importing Electrical and Electronic	0	24.044.274
98	Appliances, Accessories and Spare Parts	0	24,944,274
99	Al Samoud Company for Importing Household Materials	12,213,774	24,812,564
100	Al Dhafra Allebee Company for the manufacture of feed and grinding grains of	0.640.000	24622220
100	all kinds	8,640,000	24,633,330
	ı	1	

#### 2- Public Sector

The number of public sector entities whose requests for foreign exchange to cover letters of credits and other transfers were approved reached **49 entities** from 1/1 – to 31/12/2023. Where banks' requests to purchase foreign exchange Libyana Mobile Phone Company, ranked first from the total purchase requests during the reported period, accounting for 21.4% of the total foreign exchange purchase requests, while from Libyan Iron and Steel Company ranked the second with relative importance of 17.6%, whereas requests made by Communications and IT Services accounted for 11.34%, while the requests to cover Almadar Aljadid' requests accounted for 11.26%, and the requests to cover the import of Production and Operation Requirements accounted for 8.6%. The following table shows purchase requests made by the public sector.

#### Purchase orders by commodity or services - Public sector

#### **During 2022 and 2023**

#### Descending order according to 2023

"In USD"

Order.	Goods or services	2022	2023
1	Libyana Mobile Phone Company Requirements	372,821	226,047,103
2	Iron and steel plant operating requirements	269,049,064	186,545,844
3	Communications and IT Services	54,322,660	120,010,793
4	Almadar Aljadid Requirements	18,495,995	119,160,257
5	Production and operation requirements	101,614,345	91,108,840
6	Electronic Devices	26,860,959	56,682,673
7	General Authority of the Social Security Fund	0	51,900,000
8	Arab Union Contracting Company	0	28,941,250
9	Hatef Libya Company Operating Requirements	0	26,964,828
10	Airline Transfers	6,530,922	18,955,184
11	Insurance Company Transfers	8,503,978	12,942,050
12	Building Materials and Construction Supplies	59,021,775	12,656,945
13	Libya Telecom and Technology Company	47,156,122	10,736,434

14	Production and Operation Services	0	9,359,040
15	Feeds	18,683,735	8,425,000
16	General Electricity Company Supplies	16,410,088	8,365,340
17	Machinery and Equipment	100,733,506	8,305,440
18	Afriqiyah Airways	19,658,965	7,937,269
19	Social Security Fund	17,142,319	7,252,964
20	Libyan Airlines Requests	6,715,998	6,636,918
21	Medicines	1,603,829	5,629,344
22	Transportation, tires, batteries, and spare parts	3,418,540	4,936,418
23	Tunisair	8,723,688	4,420,000
24	Housing and Utilities Projects Authority	7,938,219	4,061,781
25	Operating needs of Muamalat	3,883,836	3,924,351
26	Port operation and maintenance requirements	0	2,653,873
27	General Water Conversion Company Supplies	0	2,013,448
28	Stationery	0	1,994,750
29	Libyan Ports Company	753,479	1,809,209
30	Social Welfare Fund	0	1,300,694
31	Health Treatment Transfers	0	1,200,000
32	State Company for Importing Security Goods	2,263,569	1,106,105
33	National Cement Company	717,826	963,807
34	Household and Electrical	1,036,583	813,828
35	Clothing and Shoes	24,116	755,974
36	Essential Commodity Production Requirements	110,422,995	675,815
37	Agricultural	0	456,693
38	Insurance Companies Requests	621,826	182,873
39	Training Course Transfers	1,180,441	172,348
40	Miscellaneous	0	114,977
41	Libyan Federation of Insurance Companies	0	93,690
42	Port Operating Requirements	30,877	15,112
43	Tatweer Real Estate and Tourism Investment Company	0	14,000
44	Libyan Numbering Association	0	6,116
45	Qafila Insurance Company	104,486	0

46	Airports Authority	8,635,515	0
47	General Services Company	294,043	0
48	Housing Projects Authority Requests	2,675,187	0
49	GS1 subscription fees	5,281	0
50	Goods for public services	613,273	0
51	Miscellaneous Food Commodities	106,650	0
52	Agricultural	249,115	0
53	Veterinary drugs	1,132,478	0
54	Awqaf General Authority	1,084,356	0
55	Tuition Fees Transfer	2,450	0

# Purchase requests by entities - Public sector

## **During 2022 and 2023**

## Descending order according to 2023

Order.	Entity Name	2022	2023
1	Libyana Mobile Phone Company	14,710,410	333,066,651
2	Libyan Iron and Steel Company	411,281,651	188,568,823
3	Almadar Aljadid Company	39,897,381	134,189,172
4	Administrative Centres Development Authority	55,494,545	58,928,103
5	General Authority of the Social Solidarity Fund	0	51,900,000
6	Libya Telecom and Technology Company J.S.C	61,322,662	47,567,566
7	Arab Union Contracting Company J.S.C	34,729,500	45,586,990
8	Hatef Libya Company	7,244,936	38,378,771
9	Afriqiyah Airways	26,293,130	24,404,383
10	Libyan International Telecommunications Company	15,440,877	15,097,989
11	Aljeel Aljadded Technology Company	8,367,739	14,802,960
12	Misurata Free Zone	13,644,282	11,645,834
13	Libya Insurance Company	7,446,855	11,095,594
14	Libyan Airlines	7,048,088	9,085,969
15	National Mills and Feed Company	41,136,521	8,975,846
16	General Electricity J.S.C	16,215,128	8,039,172

18         Social Security Fund         101,664,247         7,252,964           19         Housing and Utilities Projects Implementation Authority         10,613,406         5,323,320           20         Muamalat Financial Services Company         3,883,836         5,077,319           21         Tunisair Branch         8,723,688         4,420,000           22         General Company for General Cleaning Services Tripoli         4,267,272         3,639,127           23         Authority for the Construction and Maintenance of Ports and Fishing Harbours         0         2,315,300           24         Libyan Ports Company         1,605,512         2,162,894           25         Alenma Electric Investment Company         1,605,512         2,162,894           25         Alenma Electric Investment Company         0         2,013,448           26         General Water Conversion Company         0         1,994,750           26         General Company for Paper and Printing         0         1,994,750           28         High Commission for the Care of People with Special Needs         0         1,949,824           29         Social Welfare Fund at the Ministry of Interior         0         1,300,694           30         Libyan Federation of Insurance Companies         1,507,209         1,23	17	Al Ahlia Cement J.S.C	12,199,889	7,756,102
20         Muamalat Financial Services Company         3,883,836         5,077,319           21         Tunisair Branch         8,723,688         4,420,000           22         General Company for General Cleaning Services Tripoli         4,267,272         3,639,127           23         Authority for the Construction and Maintenance of Ports and Fishing Harbours         0         2,315,300           24         Libyan Ports Company         1,605,512         2,162,894           25         Alenma Electric Investment Company         3,831,598         2,153,150           26         General Water Conversion Company         0         2,013,448           27         General Company for Paper and Printing         0         1,994,750           28         High Commission for the Care of People with Special Needs         0         1,949,824           29         Social Welfare Fund at the Ministry of Interior         0         1,300,694           30         Libyan Federation of Insurance Companies         1,507,209         1,236,960           31         Pediatric Hospital Benghazi         0         1,200,000           32         State Company for Importing Security Goods J.S.C         2,287,685         1,106,105           33         Civil Status Department         0         1,013,636	18	Social Security Fund	101,664,247	7,252,964
21         Tunisair Branch         8,723,688         4,420,000           22         General Company for General Cleaning Services Tripoli         4,267,272         3,639,127           23         Authority for the Construction and Maintenance of Ports and Fishing Harbours         0         2,315,300           24         Libyan Ports Company         1,605,512         2,162,894           25         Alenma Electric Investment Company         3,831,598         2,153,150           26         General Water Conversion Company         0         2,013,448           27         General Company for Paper and Printing         0         1,994,750           28         High Commission for the Care of People with Special Needs         0         1,949,824           29         Social Welfare Fund at the Ministry of Interior         0         1,300,694           30         Libyan Federation of Insurance Companies         1,507,209         1,236,960           31         Pediatric Hospital Benghazi         0         1,200,000           32         State Company for Importing Security Goods J.S.C         2,287,685         1,106,105           33         Civil Status Department         0         1,013,636           34         Systems Company for Electrical Construction J.S.C         860,030         907,019	19	Housing and Utilities Projects Implementation Authority	10,613,406	5,323,320
22         General Company for General Cleaning Services Tripoli         4,267,272         3,639,127           23         Authority for the Construction and Maintenance of Ports and Fishing Harbours         0         2,315,300           24         Libyan Ports Company         1,605,512         2,162,894           25         Alenma Electric Investment Company         3,831,598         2,153,150           26         General Water Conversion Company         0         2,013,448           27         General Company for Paper and Printing         0         1,994,750           28         High Commission for the Care of People with Special Needs         0         1,949,824           29         Social Welfare Fund at the Ministry of Interior         0         1,300,694           30         Libyan Federation of Insurance Companies         1,507,209         1,236,960           31         Pediatric Hospital Benghazi         0         1,200,000           32         State Company for Importing Security Goods J.S.C         2,287,685         1,106,105           33         Civil Status Department         0         1,013,636           34         Systems Company for Electrical Construction J.S.C         860,030         907,019           35         Qafila Insurance Company         726,312         855,856 </td <td>20</td> <td>Muamalat Financial Services Company</td> <td>3,883,836</td> <td>5,077,319</td>	20	Muamalat Financial Services Company	3,883,836	5,077,319
23         Authority for the Construction and Maintenance of Ports and Fishing Harbours         0         2,315,300           24         Libyan Ports Company         1,605,512         2,162,894           25         Alenma Electric Investment Company         3,831,598         2,153,150           26         General Water Conversion Company         0         2,013,448           27         General Company for Paper and Printing         0         1,994,750           28         High Commission for the Care of People with Special Needs         0         1,949,824           29         Social Welfare Fund at the Ministry of Interior         0         1,300,694           30         Libyan Federation of Insurance Companies         1,507,209         1,236,960           31         Pediatric Hospital Benghazi         0         1,200,000           32         State Company for Importing Security Goods J.S.C         2,287,685         1,106,105           33         Civil Status Department         0         1,013,636           34         Systems Company for Electrical Construction J.S.C         860,030         907,019           35         Qafila Insurance Company         726,312         855,856           36         University Hospital Tripoli         503,634         740,896	21	Tunisair Branch	8,723,688	4,420,000
23         Harbours         0         2,315,300           24         Libyan Ports Company         1,605,512         2,162,894           25         Alenma Electric Investment Company         3,831,598         2,153,150           26         General Water Conversion Company         0         2,013,448           27         General Company for Paper and Printing         0         1,994,750           28         High Commission for the Care of People with Special Needs         0         1,949,824           29         Social Welfare Fund at the Ministry of Interior         0         1,300,694           30         Libyan Federation of Insurance Companies         1,507,209         1,236,960           31         Pediatric Hospital Benghazi         0         1,200,000           32         State Company for Importing Security Goods J.S.C         2,287,685         1,106,105           33         Civil Status Department         0         1,013,636           34         Systems Company for Electrical Construction J.S.C         860,030         907,019           35         Qafila Insurance Company         726,312         855,856           36         University Hospital Tripoli         503,634         740,896           37         Ras Ajdir Musaed new highway project Implem	22	General Company for General Cleaning Services Tripoli	4,267,272	3,639,127
25         Alenma Electric Investment Company         3,831,598         2,153,150           26         General Water Conversion Company         0         2,013,448           27         General Company for Paper and Printing         0         1,994,750           28         High Commission for the Care of People with Special Needs         0         1,949,824           29         Social Welfare Fund at the Ministry of Interior         0         1,300,694           30         Libyan Federation of Insurance Companies         1,507,209         1,236,960           31         Pediatric Hospital Benghazi         0         1,200,000           32         State Company for Importing Security Goods J.S.C         2,287,685         1,106,105           33         Civil Status Department         0         1,013,636           34         Systems Company for Electrical Construction J.S.C         860,030         907,019           35         Qafila Insurance Company         726,312         855,856           36         University Hospital Tripoli         503,634         740,896           37         Ras Ajdir Musaed new highway project Implementation         0         498,751           38         Arab Company for Storage and Agricultural Investment         355,765         456,693	23		0	2,315,300
26         General Water Conversion Company         0         2,013,448           27         General Company for Paper and Printing         0         1,994,750           28         High Commission for the Care of People with Special Needs         0         1,949,824           29         Social Welfare Fund at the Ministry of Interior         0         1,300,694           30         Libyan Federation of Insurance Companies         1,507,209         1,236,960           31         Pediatric Hospital Benghazi         0         1,200,000           32         State Company for Importing Security Goods J.S.C         2,287,685         1,106,105           33         Civil Status Department         0         1,013,636           34         Systems Company for Electrical Construction J.S.C         860,030         907,019           35         Qafila Insurance Company         726,312         855,856           36         University Hospital Tripoli         503,634         740,896           37         Ras Ajdir Musaed new highway project Implementation         0         498,751           38         Arab Company for Storage and Agricultural Investment         355,765         456,693           39         Libyan Accreditation Centre         0         443,290           40	24	Libyan Ports Company	1,605,512	2,162,894
27         General Company for Paper and Printing         0         1,994,750           28         High Commission for the Care of People with Special Needs         0         1,949,824           29         Social Welfare Fund at the Ministry of Interior         0         1,300,694           30         Libyan Federation of Insurance Companies         1,507,209         1,236,960           31         Pediatric Hospital Benghazi         0         1,200,000           32         State Company for Importing Security Goods J.S.C         2,287,685         1,106,105           33         Civil Status Department         0         1,013,636           34         Systems Company for Importing Security Goods J.S.C         2,287,685         1,106,105           33         Civil Status Department         0         1,013,636           34         Systems Company for Importing Security Goods J.S.C         860,030         907,019           35         Qafila Insurance Company         726,312         855,856           36         University Hospital Tripoli         503,634         740,896           37         Ras Ajdir Musaed new highway project Implementation         0         498,751           38         Arab Company for Storage and Agricultural Investment         355,765         456,693 <tr< td=""><td>25</td><td>Alenma Electric Investment Company</td><td>3,831,598</td><td>2,153,150</td></tr<>	25	Alenma Electric Investment Company	3,831,598	2,153,150
28         High Commission for the Care of People with Special Needs         0         1,949,824           29         Social Welfare Fund at the Ministry of Interior         0         1,300,694           30         Libyan Federation of Insurance Companies         1,507,209         1,236,960           31         Pediatric Hospital Benghazi         0         1,200,000           32         State Company for Importing Security Goods J.S.C         2,287,685         1,106,105           33         Civil Status Department         0         1,013,636           34         Systems Company for Electrical Construction J.S.C         860,030         907,019           35         Qafila Insurance Company         726,312         855,856           36         University Hospital Tripoli         503,634         740,896           37         Ras Ajdir Musaed new highway project Implementation         0         498,751           38         Arab Company for Storage and Agricultural Investment         355,765         456,693           39         Libyan Accreditation Centre         0         443,290           40         Libyan Ground Services Company         0         394,619           41         Libya Post Company         541,427         245,865           42         University	26	General Water Conversion Company	0	2,013,448
29         Social Welfare Fund at the Ministry of Interior         0         1,300,694           30         Libyan Federation of Insurance Companies         1,507,209         1,236,960           31         Pediatric Hospital Benghazi         0         1,200,000           32         State Company for Importing Security Goods J.S.C         2,287,685         1,106,105           33         Civil Status Department         0         1,013,636           34         Systems Company for Electrical Construction J.S.C         860,030         907,019           35         Qafila Insurance Company         726,312         855,856           36         University Hospital Tripoli         503,634         740,896           37         Ras Ajdir Musaed new highway project Implementation         0         498,751           38         Arab Company for Storage and Agricultural Investment         355,765         456,693           39         Libyan Accreditation Centre         0         443,290           40         Libyan Ground Services Company         0         394,619           41         Libya Post Company         541,427         245,865           42         University of Benghazi         0         174,977           43         Trucks and Buses Company         204,89	27	General Company for Paper and Printing	0	1,994,750
30       Libyan Federation of Insurance Companies       1,507,209       1,236,960         31       Pediatric Hospital Benghazi       0       1,200,000         32       State Company for Importing Security Goods J.S.C       2,287,685       1,106,105         33       Civil Status Department       0       1,013,636         34       Systems Company for Electrical Construction J.S.C       860,030       907,019         35       Qafila Insurance Company       726,312       855,856         36       University Hospital Tripoli       503,634       740,896         37       Ras Ajdir Musaed new highway project Implementation       0       498,751         38       Arab Company for Storage and Agricultural Investment       355,765       456,693         39       Libyan Accreditation Centre       0       443,290         40       Libyan Ground Services Company       0       394,619         41       Libya Post Company       541,427       245,865         42       University of Benghazi       0       174,977         43       Trucks and Buses Company       204,898       117,120         44       Applied Research and Development Authority       0       112,348         45       Libyan Anama Insurance Company J.S.C </td <td>28</td> <td>High Commission for the Care of People with Special Needs</td> <td>0</td> <td>1,949,824</td>	28	High Commission for the Care of People with Special Needs	0	1,949,824
31       Pediatric Hospital Benghazi       0       1,200,000         32       State Company for Importing Security Goods J.S.C       2,287,685       1,106,105         33       Civil Status Department       0       1,013,636         34       Systems Company for Electrical Construction J.S.C       860,030       907,019         35       Qafila Insurance Company       726,312       855,856         36       University Hospital Tripoli       503,634       740,896         37       Ras Ajdir Musaed new highway project Implementation       0       498,751         38       Arab Company for Storage and Agricultural Investment       355,765       456,693         39       Libyan Accreditation Centre       0       443,290         40       Libyan Ground Services Company       0       394,619         41       Libya Post Company       541,427       245,865         42       University of Benghazi       0       174,977         43       Trucks and Buses Company       204,898       117,120         44       Applied Research and Development Authority       0       112,348         45       Libyan Anama Insurance Company J.S.C       3,600       30,203         46       Tatweer Real Estate and Tourism Investment Compan	29	Social Welfare Fund at the Ministry of Interior	0	1,300,694
32         State Company for Importing Security Goods J.S.C         2,287,685         1,106,105           33         Civil Status Department         0         1,013,636           34         Systems Company for Electrical Construction J.S.C         860,030         907,019           35         Qafila Insurance Company         726,312         855,856           36         University Hospital Tripoli         503,634         740,896           37         Ras Ajdir Musaed new highway project Implementation         0         498,751           38         Arab Company for Storage and Agricultural Investment         355,765         456,693           39         Libyan Accreditation Centre         0         443,290           40         Libyan Ground Services Company         0         394,619           41         Libya Post Company         541,427         245,865           42         University of Benghazi         0         174,977           43         Trucks and Buses Company         204,898         117,120           44         Applied Research and Development Authority         0         112,348           45         Libyan Anama Insurance Company J.S.C         3,600         30,203           46         Tatweer Real Estate and Tourism Investment Company         <	30	Libyan Federation of Insurance Companies	1,507,209	1,236,960
33         Civil Status Department         0         1,013,636           34         Systems Company for Electrical Construction J.S.C         860,030         907,019           35         Qafila Insurance Company         726,312         855,856           36         University Hospital Tripoli         503,634         740,896           37         Ras Ajdir Musaed new highway project Implementation         0         498,751           38         Arab Company for Storage and Agricultural Investment         355,765         456,693           39         Libyan Accreditation Centre         0         443,290           40         Libyan Ground Services Company         0         394,619           41         Libya Post Company         541,427         245,865           42         University of Benghazi         0         174,977           43         Trucks and Buses Company         204,898         117,120           44         Applied Research and Development Authority         0         112,348           45         Libyan Anama Insurance Company J.S.C         3,600         30,203           46         Tatweer Real Estate and Tourism Investment Company         0         14,000	31	Pediatric Hospital Benghazi	0	1,200,000
34       Systems Company for Electrical Construction J.S.C       860,030       907,019         35       Qafila Insurance Company       726,312       855,856         36       University Hospital Tripoli       503,634       740,896         37       Ras Ajdir Musaed new highway project Implementation       0       498,751         38       Arab Company for Storage and Agricultural Investment       355,765       456,693         39       Libyan Accreditation Centre       0       443,290         40       Libyan Ground Services Company       0       394,619         41       Libya Post Company       541,427       245,865         42       University of Benghazi       0       174,977         43       Trucks and Buses Company       204,898       117,120         44       Applied Research and Development Authority       0       112,348         45       Libyan Anama Insurance Company J.S.C       3,600       30,203         46       Tatweer Real Estate and Tourism Investment Company       0       14,000	32	State Company for Importing Security Goods J.S.C	2,287,685	1,106,105
35       Qafila Insurance Company       726,312       855,856         36       University Hospital Tripoli       503,634       740,896         37       Ras Ajdir Musaed new highway project Implementation       0       498,751         38       Arab Company for Storage and Agricultural Investment       355,765       456,693         39       Libyan Accreditation Centre       0       443,290         40       Libyan Ground Services Company       0       394,619         41       Libya Post Company       541,427       245,865         42       University of Benghazi       0       174,977         43       Trucks and Buses Company       204,898       117,120         44       Applied Research and Development Authority       0       112,348         45       Libyan Anama Insurance Company J.S.C       3,600       30,203         46       Tatweer Real Estate and Tourism Investment Company       0       14,000	33	Civil Status Department	0	1,013,636
36       University Hospital Tripoli       503,634       740,896         37       Ras Ajdir Musaed new highway project Implementation       0       498,751         38       Arab Company for Storage and Agricultural Investment       355,765       456,693         39       Libyan Accreditation Centre       0       443,290         40       Libyan Ground Services Company       0       394,619         41       Libya Post Company       541,427       245,865         42       University of Benghazi       0       174,977         43       Trucks and Buses Company       204,898       117,120         44       Applied Research and Development Authority       0       112,348         45       Libyan Anama Insurance Company J.S.C       3,600       30,203         46       Tatweer Real Estate and Tourism Investment Company       0       14,000	34	Systems Company for Electrical Construction J.S.C	860,030	907,019
37Ras Ajdir Musaed new highway project Implementation0498,75138Arab Company for Storage and Agricultural Investment355,765456,69339Libyan Accreditation Centre0443,29040Libyan Ground Services Company0394,61941Libya Post Company541,427245,86542University of Benghazi0174,97743Trucks and Buses Company204,898117,12044Applied Research and Development Authority0112,34845Libyan Anama Insurance Company J.S.C3,60030,20346Tatweer Real Estate and Tourism Investment Company014,000	35	Qafila Insurance Company	726,312	855,856
38 Arab Company for Storage and Agricultural Investment 39 Libyan Accreditation Centre 0 443,290 40 Libyan Ground Services Company 0 394,619 41 Libya Post Company 541,427 245,865 42 University of Benghazi 0 174,977 43 Trucks and Buses Company 204,898 117,120 44 Applied Research and Development Authority 0 112,348 45 Libyan Anama Insurance Company J.S.C 3,600 30,203 46 Tatweer Real Estate and Tourism Investment Company	36	University Hospital Tripoli	503,634	740,896
Libyan Accreditation Centre  0 443,290  40 Libyan Ground Services Company  0 394,619  41 Libya Post Company  541,427 245,865  42 University of Benghazi  0 174,977  43 Trucks and Buses Company  204,898 117,120  44 Applied Research and Development Authority  0 112,348  45 Libyan Anama Insurance Company J.S.C  3,600 30,203  46 Tatweer Real Estate and Tourism Investment Company	37	Ras Ajdir Musaed new highway project Implementation	0	498,751
40 Libyan Ground Services Company 0 394,619 41 Libya Post Company 541,427 245,865 42 University of Benghazi 0 174,977 43 Trucks and Buses Company 204,898 117,120 44 Applied Research and Development Authority 0 112,348 45 Libyan Anama Insurance Company J.S.C 3,600 30,203 46 Tatweer Real Estate and Tourism Investment Company 0 14,000	38	Arab Company for Storage and Agricultural Investment	355,765	456,693
41Libya Post Company541,427245,86542University of Benghazi0174,97743Trucks and Buses Company204,898117,12044Applied Research and Development Authority0112,34845Libyan Anama Insurance Company J.S.C3,60030,20346Tatweer Real Estate and Tourism Investment Company014,000	39	Libyan Accreditation Centre	0	443,290
42University of Benghazi0174,97743Trucks and Buses Company204,898117,12044Applied Research and Development Authority0112,34845Libyan Anama Insurance Company J.S.C3,60030,20346Tatweer Real Estate and Tourism Investment Company014,000	40	Libyan Ground Services Company	0	394,619
43Trucks and Buses Company204,898117,12044Applied Research and Development Authority0112,34845Libyan Anama Insurance Company J.S.C3,60030,20346Tatweer Real Estate and Tourism Investment Company014,000	41	Libya Post Company	541,427	245,865
44Applied Research and Development Authority0112,34845Libyan Anama Insurance Company J.S.C3,60030,20346Tatweer Real Estate and Tourism Investment Company014,000	42	University of Benghazi	0	174,977
45 Libyan Anama Insurance Company J.S.C 3,600 30,203 46 Tatweer Real Estate and Tourism Investment Company 0 14,000	43	Trucks and Buses Company	204,898	117,120
46 Tatweer Real Estate and Tourism Investment Company 0 14,000	44	Applied Research and Development Authority	0	112,348
	45	Libyan Anama Insurance Company J.S.C	3,600	30,203
47 Libyan Numbering Association 5,018 6,116	46	Tatweer Real Estate and Tourism Investment Company	0	14,000
	47	Libyan Numbering Association	5,018	6,116

48	National Agricultural Aviation Authority	0	1,829
49	Libyan Academy for Communications and Informatics Company	38,364	380
50	Awqaf General Authority and Islamic Affairs	1,084,356	0
51	Libyan Capital Market holding	25,500	0
52	Libyan Authority for Scientific Research	1,603,829	0
53	National Center of Meteorology	829,877	0
54	Libyan Post, Telecommunications, and Information Technology Company	76,396	0
55	Airports Authority	9,728,921	0
56	National Company for Veterinary Medicines and Agricultural Pesticides J.S.C	1,132,478	0
57	Poultry and Cows Complex - Ghout Al Sultan	217,458	0

# 3- Banking Sector:

#### Accepted Coverage Requests - Banking Sector

#### **During 2022 and 2023**

## "Descending order according to 2023"

#### "In USD"

Order.	Bank	2022	2023
1	First Gulf Libyan Bank J.S.C	0	14,015,551
2	United Bank for Commerce and Investment	4,005,205	3,193,939
3	Aman Bank for Trade and Investment	896,763	2,784,330
4	Andalus Bank Company	517,080	2,214,297
5	Libyan Islamic Bank	382,407	944,430
6	Nuran Banks J.S.C	936,857	0

#### According to Goods and Services

"Descending order"

Order.	Goods or Services	2023
1	Profit Transfer to the Foreign Partner - First Gulf Bank of Libya	14,015,551
2	Profit Transfer to the Foreign Partner - The United Bank	3,193,939
3	System Support Services - Banks	1,212,126

4	Protection System Costs	993,999
5	Visa raw cards	532,519
6	Payment of a guarantee value	500,000
7	Financial guarantee MasterCard	450,000
8	Display screens	414,033
9	Purchase of system licenses	337,733
10	Payment of the guarantee value	300,000
11	Paper Counting Machines	284,539
12	20 ATM machines and spare parts	274,077
13	External transfer	200,000
14	Android Devices	126,763
15	400 POS devices	101,410
16	Air Conditioning	56,990
17	Foreign Transfer	20,000
18	Multiple Documentation - Maintenance	20,000
19	Reimbursement of SWIFT expenses	19,496
20	Programming	19,191
21	Renewal of technical support services	17,158
22	Renewing Services Fee	12,772
23	Prepaid Cards	11,750
24	Review of the SWIFT system	5,788
25	Software Products and Services	4,944
26	System Licenses	4,944
27	External transfer	4,944
28	Subscription Fees	4,944
29	Oracle software customization	4,500
30	Payments for products	4,200
31	Membership fees	2,237
32	ATM Cards	2,000

# According to Country of Origin - Banking Sector During 2023

"Descending order"

"In USD"

Order.	Country of origin	2023
1	United Arab Emirates	14,471,164
2	Bahrain	3,193,939
3	Canada	1,000,000
4	Morocco	993,999
5	China	642,206
6	Egypt	533,162
7	Spain	532,519
8	United States	527,391
9	France	284,539
10	Hungary	274,077
11	Germany	194,401
12	India	144,500
13	Netherlands	89,600
14	Tunisia	88,732
15	South Korea	56,990
16	Belgium	38,992
17	Switzerland	38,535
18	Lebanon	25,788
19	United Kingdom	22,013

## According to Beneficiary Country - Banking Sector

"Descending order"

Order.	Beneficiary Country	2023
1	United Arab Emirates	15,019,578
2	Bahrain	3,468,016
3	United States	1,450,000
4	Morocco	1,222,172
5	Egypt	533,162

6	Spain	532,519
7	France	284,539
8	Germany	194,401
9	India	144,500
10	Netherlands	89,600
11	Tunisia	88,732
12	Belgium	38,992
13	Switzerland	38,535
14	Lebanon	25,788
15	United Kingdom	22,013

# 4- Foreigners (salary transfers):

# Accepted Coverage Requests Foreign Transfers - Salaries During 2022 and 2023

"Descending order"

#### "In USD"

Order.	Entity	2022	2023
1	Costs Visa Fees - the Republic of Turkey Embassy of	0	21,731,052
2	Salary transfers for foreigners (106)	1,694,187	1,579,483
3	Transfer - Transfer of surplus sales to Tunisian services Flight	1,927,131	1,155,779
4	the State of Qatar - Visa Fees Costs Embassy of	0	3,083

#### According to Beneficiary Country - Foreign Transfers (Salaries)

"Descending order"

Order.	Beneficiary Country	2023
1	Turkey	21,774,035
2	Tunisia	1,217,933
3	Ukraine	253,432
4	India	205,107

5	Egypt	200,790
6	Poland	185,437
7	Bulgaria	135,736
8	Jordan	102,315
9	Philippines	91,661
10	Canada	43,510
11	Moldova	41,340
12	Sudan	41,000
13	Emirates United Arab	34,010
14	Germany	19,580
15	Syria	19,500
16	Bangladesh	18,796
17	Slovakia	14,000
18	Cameroon	11,890
19	Italy	11,402
20	Qatar	10,083
21	United States	10,000
22	Hungary	9,700
23	Uzbekistan	7,200
24	Iraq	6,740
25	France	4,200
	· ·	



# **Appendices**

# Accepted coverage requests for all during 2022 and 2023:

- List of all beneficiary companies and factories
- Purchase Orders by Goods or Services
- Purchase orders by country of origin of goods or services and the beneficiary country.

# Accepted Coverage Requests List of all Companies and Factories - Private Sector During 2022 and 2023

"Descending order"

"Value in USD"

Order.	Company or factory	2022	2023	Change in value
1	Al Naseem Food Industries	138,583,524	174,870,672	36,287,148
2	Toyota Libya Automotive and Spare Parts Trading and Import and Export	102,329,598	173,660,058	71,330,460
3	Wadi Al-Kouf Company for Mills, Feed and Rice Mills	80,880,783	142,387,665	61,506,882
4	Tareeq Alkara Company for Importing Foodstuffs	29,642,854	129,730,293	100,087,439
5	Africa Beverage Bottling Company	131,473,316	127,411,954	-4,061,362
6	Doroob Libya Company for Importing Transportation Vehicles and Accessories	73,898,931	122,571,464	48,672,533
7	Al Mamoura Company for Importing and Distributing Foodstuffs	105,310,396	106,530,900	1,220,504
8	Alsharaq Allebee Company for Mills, Feed and Rice Mills	108,340,725	105,201,451	-3,139,274
9	Sheryan Alhayah Company for importing all types of feed and supplements, agricultural equipment, animal seeds and crawling grinding	0	95,982,090	95,982,090
10	Al-Jayed Food Industries Company	81,736,472	92,856,865	11,120,393
11	Al Bonyan Company for Smelting and Rolling Metals	70,950,397	83,482,558	12,532,161
12	Al-Rayhan Company for Food Industry	43,692,237	83,207,869	39,515,632
13	Trabulus Alkobra Company for the manufacture and packaging of tomatoes and foodstuffs	15,712,481	83,027,012	67,314,531
14	Aljuda Alalameyah Alola Company for Feed Industry, Flour Mills and Food Industries	18,899,962	79,201,882	60,301,920
15	Alwesam Adahabee Company for the manufacture of flour, mills, feed and rice mills	45,413,791	75,161,300	29,747,509
16	Thel Ateen Company for the manufacture of dairy and its derivatives	3,000,000	67,452,000	64,452,000
17	Allebeyah Almotaheda Company for Bottling Beverages	10,155,000	67,023,763	56,868,763
18	Almotahed Aljadeedd Company for Importing Tobacco, Cigarettes and Accessories	0	62,096,914	62,096,914
19	Sama Al-Riyaf Company for importing foodstuffs, vegetables, fresh fruits, livestock and meat	0	59,107,764	59,107,764
20	Ibtahj Atabeeaa Company for Importing Foodstuffs	0	57,816,120	57,816,120

	Al-Saraya Al-Raqi Company for importing foodstuffs, vegetables, fruits, livestock			
21	and meat	2,826,768	56,699,527	53,872,759
22	Alasalla Adahabyah Company for Mills and Rice Mills	40,604,308	55,311,351	14,707,043
23	Al-Taj Alarekaah company for importing electronic and electrical appliances and their accessories and spare parts	27,373,655	55,204,553	27,830,898
24	Almasbobat Company for Building Materials Industry	0	54,400,880	54,400,880
25	Aljahez Company for Importing Foodstuffs	32,830,325	54,222,090	21,391,765
26	Al-Jaid Food Industries Company	59,822,952	53,856,275	-5,966,677
27	Asawahel Adahabyah Company for Importing Foodstuffs	32,561,711	52,026,513	19,464,802
28	Saluk Company for the manufacture of feed of all kinds and mills	8,890,000	50,966,500	42,076,500
29	Al-Rafiq Al-Amthal Company for Building Materials Industry	0	49,815,863	49,815,863
30	Al-Anhar Flour Manufacturing Company	0	48,492,600	48,492,600
31	Al-Mawsim Company for Food Industries and Rice Mills	27,056,450	48,349,737	21,293,287
32	Alpha Company for Mills, Feed and Food Industries	18,808,248	48,265,579	29,457,331
33	Basmat Aljwada Company for Importing Foodstuffs, Livestock, Meat and Fruits	2,837,980	47,540,987	44,703,007
34	Adwaa Al Nayzak Company for importing electronic devices, electrical and non- electrical devices and materials and accessories	22,193,970	46,408,159	24,214,189
35	Alfateh Aljadeed Company for the manufacture of cleaning materials	0	46,197,317	46,197,317
36	Al-Itqan Almotaqadem Company for Flour Industry	0	45,860,270	45,860,270
37	Adwaa Afriqyah Company for the import of foodstuffs, livestock and meat	0	45,666,569	45,666,569
38	Nebras Al-Khair Company for Feed Industry and Grain Milling	74,117,016	44,996,761	-29,120,255
39	Tarbulus Alolaa Company for Mills and Fodder	0	42,417,490	42,417,490
40	Anaam Libya Company for Importing Feed and Supplements	0	41,850,000	41,850,000
41	Nawras Company for Feed Industry, Mills and Rice Mills	18,310,335	41,725,854	23,415,519
42	Nabth Alatlasee Company for Importing Livestock and Meat	18,098,210	40,888,373	22,790,163
43	Basmati Food Industries	0	39,877,779	39,877,779
44	Athemar Allebyah Company for Importing Foodstuffs	2,621,789	39,543,861	36,922,072
45	Jood Almosam Company for Aluminum Industry	0	39,533,500	39,533,500
46	Al Maisam Company for Importing and Maintaining Cars	22,267,297	38,870,302	16,603,005
47	Tajoura Al Hayat Food Industries	22,750,000	38,265,450	15,515,450
48	Al Mamoura Company for Food Industries, Mills and Feed	1,151,862	38,030,651	36,878,789
49	Al Waha Adaolyah Company for Grain Milling and Feed Industry	34,015,391	37,037,202	3,021,811
50	Al Mamoura Alola Company for Importing Foodstuffs	48,153,833	36,833,669	-11,320,164

51	Alrawabi Adahabeyah Company for Importing Building Materials and Sanitary Materials	3,006,234	36,662,436	33,656,202
52	Ishrakat Arabee Company for the manufacture and assembly of pumps	0	35,029,865	35,029,865
53	Asahel Company for Importing Livestock and Meat	17,202,722	34,829,985	17,627,263
54	Majmoat Al-Imtiaz Company for Importing Means of Transport and Accessories	9,506,132	34,614,538	25,108,406
55	Al Sadd Alhadeeth Feed Manufacturing Company	67,490,159	34,587,777	-32,902,382
56	Anwar Al-Madina Company for importing electrical and non-electrical appliances and materials and their spare parts	22,299,962	34,508,689	12,208,727
57	Almostakshef Adoleyah Oil Services Company	0	34,503,073	34,503,073
58	Rawafed Algethaa Company for Importing Foodstuffs	125,720	34,470,473	34,344,753
59	Alboyoot Alkamelah Company for Importing Electronic Appliances	0	34,454,855	34,454,855
60	Al Taawun Factory For Feed Industry	17,635,500	33,964,656	16,329,156
61	Mabrouka Food Industries Company	0	32,648,294	32,648,294
62	Salouk Aljadeedah Company for Cement and Building Materials Industries	0	32,500,000	32,500,000
63	Gamma Plastic Industry Factory	7,012,910	32,360,016	25,347,106
64	Beta Cleaning Materials Factory	11,086,613	31,619,784	20,533,171
65	Safaa Al-Gouda Company for Flour Industry	0	31,600,250	31,600,250
66	Alqlaa Almotaaleqaa Company Building materials, paint, plastics and raw materials industry	6,811,560	31,366,412	24,554,852
67	Almadak Ateyeb company for importing foodstuffs, livestock and meat	31,086,265	31,233,938	147,673
68	Al-Mashareq Aljadeedah Company for Importing Foodstuffs, Meat and Frozen	10,667,375	31,029,070	20,361,695
69	Al Mamoura Company for Agricultural and Animal Investment	17,052,606	30,842,837	13,790,231
70	Bustan Libya Company for Importing Foodstuffs	31,172,891	30,772,743	-400,148
71	Haoth Shamal Afriqyah Company for the manufacture, desalination and bottling of drinking water	18,804,000	30,535,900	11,731,900
72	Judy Food Industries	0	30,476,818	30,476,818
73	Hadrian Food Import company Ltd.	29,654,774	30,296,717	641,943
74	Libyan Wings Aviation J.S.C	34,505,550	30,163,597	-4,341,953
75	Al Rammah Food Import Company J.S.C	15,603,950	30,125,852	14,521,902
76	Al-Fadel Al-methalyah Company for importing raw materials	0	29,900,736	29,900,736
77	Lamsat Alhayah Company for importing medical equipment, medicines, medical preparations, mother and child supplies	25,423,618	29,893,332	4,469,714
78	Sama Almarai Company for Mills, Feed Industry and Rice Mills	18,741,115	29,286,238	10,545,123

80	Shamal Almotawaset Food Import Company	9,383,872	28,895,995	19,512,123
81	Mabrouka Food Import Company	0	28,887,065	28,887,065
82	Adri Company for Importing Transportation and Accessories	16,325,705	28,851,222	12,525,517
83	Ishbiliyah Company for Feed and Flour Industry	13,904,437	27,926,982	14,022,545
84	Ajwad Almoharekat company for importing cars	6,863,251	27,589,134	20,725,883
85	Alofok Company for Importing Mother and Child Supplies	22,612,756	26,890,951	4,278,195
86	Alsad Alalee Company for Electronic Devices Manufacturing	18,269,941	26,814,294	8,544,353
87	Alpha Company for Importing Medicines, Medical Equipment, Medical Preparations and Mother and Child Supplies	12,891,330	26,754,491	13,863,161
88	Gethaa Aneel Company for Importing Foodstuffs, Vegetables, Fresh Fruits, Livestock and Meat	48,438,332	26,544,400	-21,893,932
89	Asawaead Company for Wood Industries	18,032,933	26,405,629	8,372,696
90	Riyada Company for Chemical Industries and Raw Materials	0	26,351,512	26,351,512
91	Alketarat Company for Importing Industrial Raw Materials	0	26,214,991	26,214,991
92	Jazan Alhadetahh Company for Importing Electrical and Non-Electrical Appliances and Materials, Their Spare Parts and Electro Appliances	0	25,801,668	25,801,668
93	Almethaq Alhadeeth Company for PVC Industry	7,607,560	25,527,023	17,919,463
94	Almajmoaa Almotaheda Company for Mills and Feed	107,326,840	25,427,523	-81,899,317
95	Atahadee Asamed Company for Mills and Feed	3,666,252	25,409,660	21,743,408
96	Alertiqaa Almotamyez Company for Food Industries and Mills Rice Mills	13,373,186	25,341,959	11,968,773
97	Al Mamoura Poultry Hatchery Company	5,206,416	25,008,521	19,802,105
98	Shams Alwatan Alola Company for Importing Electrical and Electronic Appliances, Accessories and Spare Parts	0	24,944,274	24,944,274
99	Al Samoud Company for Importing Household Materials	12,213,774	24,812,564	12,598,790
100	Al Dhafra Allebee Company for the manufacture of feed and grinding grains of all kinds	8,640,000	24,633,330	15,993,330
101	Al Khebra Shipping Agencies Company is a subsidiary of Natco Holding Company	40,043,541	24,604,101	-15,439,440
102	Al-Shorouk Allebee Mills and Feed Company	25,628,771	24,554,428	-1,074,343
103	Al-Sarab Aluminum Industry Company	6,087,289	24,462,660	18,375,371
104	Aseel Al Hurr Aluminum Industry Company	8,820,651	24,402,862	15,582,211
105	Allebee Alkobra Company for Semolina and Flour Manufacturing	6,083,714	23,948,744	17,865,030
106	Alkiar Alafdal Company for importing electronic and electrical devices	0	23,830,719	23,830,719
107	Beit Al-Nujoom Company for importing electrical and electronic devices and equipment and their spare parts	11,574,905	23,659,189	12,084,284

108	National Tobacco Import Company	0	23,237,109	23,237,109
109	Al-Roken Al-Maliki PVC Manufacturing Company	17,385,106	23,047,221	5,662,115
110	Aramco paint factory	7,028,705	22,950,673	15,921,968
111	Tawasul Libya Company for Importing Electronics	15,710,177	22,866,032	7,155,855
112	Al Mikayal Company for Kitchen Manufacturing	33,114,359	22,753,178	-10,361,181
113	Al Salam Food Industries Company	0	22,640,000	22,640,000
114	Kayan Company for manufacturing water and oil factory supplies	20,523,295	22,558,211	2,034,916
115	Al Nayzak Al Khatif Company for importing electrical and non-electrical materials, their spare parts, electronic materials and accessories	0	22,431,060	22,431,060
116	Al-Sadd Company for Animal Feed Industry	14,013,968	22,371,550	8,357,582
117	Al-Ikhtiyar Company for the manufacture of PVC	15,179,741	22,200,726	7,020,985
118	Amal Aoadma Company for Importing Foodstuffs	0	22,110,172	22,110,172
119	Joud Al Oula Company for importing raw materials	0	21,671,916	21,671,916
120	Afaq Al-Ghad Ajadeed Company for importing electrical and non-electrical devices and materials and their spare parts	26,103,435	21,630,600	-4,472,835
121	Dar Al Takhasus Company for importing electronic and electrical devices	10,956,456	21,597,443	10,640,987
122	Al-Wethaq First PVC Manufacturing Company	9,957,129	21,555,048	11,597,919
123	Almadenah Alhadedeyah Company for Importing Building Materials	18,782,856	21,446,026	2,663,170
124	Almaraee Akesbaa company for mills, fodder and rice mills	28,817,374	21,444,593	-7,372,781
125	Royal Chemical Industries and Raw Materials Company	12,260,321	21,367,972	9,107,651
126	Al-Mutlaq Company for PVC Manufacturing	0	21,292,500	21,292,500
127	Oras Aljadded Furniture Manufacturing Company	14,457,991	21,101,052	6,643,061
128	Sahm Group Company for importing raw materials	0	21,082,223	21,082,223
129	Al-Nakhwa Libyan Company for Importing Foodstuffs	14,304,210	21,034,835	6,730,625
130	Boroj Royal Company for importing tobacco, cigarettes and their accessories	44,725,200	21,024,797	-23,700,403
131	Al-Ikhtiyar Al-Amtal Company for Aluminum Industry	12,389,166	20,890,560	8,501,394
132	Al-Khoms Company for the manufacture of electrical and household materials	22,643,483	20,829,970	-1,813,513
133	Alamet Almotawaset Company for importing transportation means and accessories	0	20,827,100	20,827,100
134	Aetezan Almetahleyah Company for importing raw materials	0	20,672,857	20,672,857
135	Albiet Aljadeed Company for Electronic and Electrical Industries	0	20,570,520	20,570,520
136	Libya Alwataneyah Company for Building Materials and Furniture	21,470,797	20,529,497	-941,300
137	Al-Qabban Company for Importing Foodstuffs	0	20,518,527	20,518,527
138	Almobtaker Alhadeeth Company for PVC Manufacturing	4,790,321	20,270,241	15,479,920

139	Alawadee Adahabeyah Company for Steel Industries	7,905,479	20,188,346	12,282,867
140	Safari Company for the manufacture of building materials, paints, plastics and raw materials	9,675,480	20,129,965	10,454,485
141	Arokon Electroni Company for the manufacture of electronic and electrical devices	9,000,507	20,003,354	11,002,847
142	Al Icona Kitchen Manufacturing Company	11,682,862	19,732,949	8,050,087
143	Wadi Al Rabie Company for the production of flour and its derivatives	0	19,575,500	19,575,500
144	Al-Mumayzoun Factory for manufacturing aluminum and PVC doors and windows	0	19,551,469	19,551,469
145	Al-Ghuwait Company for Importing Tires and Tables	7,057,300	19,526,503	12,469,203
146	Libya Al-Khair Company for egg hatching and poultry production	2,008,170	19,372,770	17,364,600
147	Al-Ishraq Al-Waed Company for Steel and Plastic Industries	14,552,371	19,331,886	4,779,515
148	Safaeh Aluminum Industry Company	4,613,556	19,272,588	14,659,032
149	Al-Akarm Company for importing electrical and non-electrical devices, spare parts, electronic devices, etc	0	19,232,650	19,232,650
150	Al-Mouja Electronic Industries Company	6,738,661	19,181,760	12,443,099
151	Al-Mutqan Aluminum Industry Company	7,364,670	19,067,821	11,703,151
152	Al Reyadah Marine Shipping Agencies Company	35,038,585	19,052,848	-15,985,737
153	Al-Arban Company for importing mother and child supplies	21,648,707	18,999,995	-2,648,712
154	Alqaklaa Adahabeyah Almotamyeza Company for importing building materials	16,151,177	18,937,692	2,786,515
155	Agricultural Development Company for egg fertilization and poultry production	0	18,898,818	18,898,818
156	Ghadames Air Transport Joint Stock Company	929,754	18,705,025	17,775,271
157	Afadaa Adahabee Company for Importing Foodstuffs	0	18,692,038	18,692,038
158	Al Sahel Al Akhdar Company for Mills and Feed	0	18,670,205	18,670,205
159	Africa Ajadeddah Company for Importing Foodstuffs	18,169,410	18,543,360	373,950
160	Qermeed Company for the manufacture of PVC	4,623,690	18,013,671	13,389,981
161	Al-Munajjid PVC Manufacturing Company	5,820,888	17,909,809	12,088,921
162	African Gulf Company for importing machinery, heavy equipment and their spare parts	6,983,918	17,884,489	10,900,571
163	Aseel Company for manufacturing baby diapers and tissues	7,198,847	17,811,469	10,612,622
164	Al-Talea Feed Industry Limited Liability Company	27,377,419	17,558,041	-9,819,378
165	Jabal Al-Kuf Company for importing cars and spare parts	1,296,568	17,500,000	16,203,432
166	Aljedar Allebee company for importing transportation means and accessories	6,313,585	17,453,974	11,140,389
167	Zahrat Furniture Manufacturing Company	0	17,397,554	17,397,554

168	Al-Awtar Industrial Company for the manufacture of electronic and electrical devices	14,369,072	17,353,980	2,984,908
169	Sama Al-Khair Company for importing raw materials	0	17,306,280	17,306,280
170	Alholo Almotakamelah Company for importing medicines and medical equipment	10,545,254	17,168,009	6,622,755
171	Omega Company for Chemical Industries and Packaging Materials	0	17,077,700	17,077,700
172	Burniq Company for importing tobacco, cigarettes and their accessories	0	16,998,897	16,998,897
173	Khairat Al Ayadi Company for Importing Foodstuffs	21,224,598	16,920,100	-4,304,498
174	Nawarat Libya Company for importing food supplies	11,502,352	16,890,844	5,388,492
175	Lamsat Alhayah factory for manufacturing wood furniture	8,122,519	16,876,230	8,753,711
176	Beta Polymer Factory for manufacturing raw materials for chemical industries	0	16,818,868	16,818,868
177	Atanmeyah Akhadeetha Company for Steel Industries	12,769,998	16,772,621	4,002,623
178	Asayel Libya Company for importing building materials, sanitary materials and accessories	0	16,727,260	16,727,260
179	Al Diwan Plastic Manufacturing Factory	0	16,720,825	16,720,825
180	Nour Al Qamar Company for Electronic and Electrical Industries	0	16,717,220	16,717,220
181	Aledaa Adaem Company for the manufacture and assembly of electrical and electronic appliances	0	16,716,073	16,716,073
182	Al-Mateen Company for Importing Foodstuffs	12,382,295	16,594,163	4,211,868
183	Maysan Food Industries Company	0	16,511,909	16,511,909
184	Al-Injaz Adowleyah Company for importing heavy machinery and its spare parts	0	16,395,515	16,395,515
185	Riyadh Food Industries Company	4,885,283	16,390,589	11,505,306
186	Al-Sarraj Al-Modi Company for importing building materials, sanitary materials and accessories	12,453,000	16,292,976	3,839,976
187	Al-Rabie Company for the manufacture of sponge, upholstery and mattresses	11,203,507	16,292,322	5,088,815
188	Al-Hosn Al-Mateen Steel Industries Company	8,043,510	16,285,373	8,241,863
189	Bella Food Industries Company	0	16,233,833	16,233,833
190	Rakat Al-Binaa Al-Mumayaz Company for importing building materials	27,143,262	16,131,852	-11,011,410
191	Majmoat Atawasel Alajdeedah Company for importing raw materials	0	16,094,307	16,094,307
192	Al-Marmar Al-Safi Company for importing building materials, sanitary materials and accessories	2,397,472	16,038,279	13,640,807
193	Dekheila Tourism Services Company	3,184,819	15,988,294	12,803,475
194	Homi Distribution and Packaging Company	0	15,983,340	15,983,340

15,838,044 15,834,947 15,816,531 15,812,677 15,793,847 15,757,300	15,838,044 10,958,647 15,816,531 3,891,688 15,240,385
15,816,531 15,812,677 15,793,847	15,816,531 3,891,688
15,812,677 15,793,847	3,891,688
15,793,847	
	15,240,385
15,757,300	The second secon
	15,757,300
15,722,731	7,960,803
15,657,133	15,657,133
15,617,568	15,617,568
15,565,000	3,708,000
15,507,150	15,507,150
15,448,272	15,448,272
15,424,520	1,062,158
15,421,000	15,421,000
15,346,329	3,746,962
15,279,820	6,082,580
15,213,445	15,213,445
15,151,137	9,878,572
15,138,304	15,138,304
15,071,447	2,539,176
15,051,609	15,051,609
15,015,490	1,350,330
14,940,457	6,801,860
14,889,164	-14,429,186
	15,722,731 15,657,133 15,617,568 15,565,000 15,507,150 15,448,272 15,424,520 15,421,000 15,346,329 15,279,820 15,279,820 15,213,445 15,151,137 15,138,304 15,071,447 15,051,609 15,015,490 14,940,457

219	Al-Roken Aluminum Industry Company	15,363,869	14,868,759	-495,110
220	Aljuda Adahabeyah Company for importing food materials	13,186,517	14,855,865	1,669,348
221	Keywords Al Khair Company for Importing Electrical Appliances and Materials	0	14,780,684	14,780,684
222	Yild Foodstuff Import Company LLC is a subsidiary of Akakus Holding Company	0	14,775,000	14,775,000
223	Atar Al-Aman Company for importing transportation means and accessories	7,185,326	14,680,605	7,495,279
224	Al-Artal Company for importing industrial raw materials	0	14,652,481	14,652,481
225	Al Rabie Feed Industry Factory	0	14,649,000	14,649,000
226	Rose Company for importing electronic devices, accessories and spare parts	0	14,629,533	14,629,533
227	Sanad Company for importing electronic devices, electrical and non-electrical materials, and mobile phones	0	14,574,717	14,574,717
228	Al-Ajwad Modern Company for importing building materials, sanitary materials and accessories	3,190,720	14,568,085	11,377,365
229	Al-Najah Leading Engineering Industries Company	14,655,912	14,548,622	-107,290
230	Al-Jabal Company for Feed Industry	6,750,280	14,495,245	7,744,965
231	Al-Istafdah Company for Information Technology and Installation of Surveillance Systems	2,639,335	14,468,525	11,829,190
232	Al Rabie Al Jadid Company for Importing Foodstuffs	11,809,325	14,461,229	2,651,904
233	Al-Raedoon Group Company for Building Materials Manufacturing	0	14,405,810	14,405,810
234	Arab Nile Oil Services Company	0	14,400,000	14,400,000
235	Al-Amana Company for importing maternal and child supplies	9,692,569	14,386,307	4,693,738
236	Aljohd Almotawasel Company for manufacturing and assembling pumps	0	14,266,322	14,266,322
237	Torok Alhadedtah Company for the manufacture of asphalt and insulating materials	0	14,241,695	14,241,695
238	Albahr Alzrak for Water Desalination and Bottling Company	0	14,213,765	14,213,765
239	Alrabieh Alkadraa Company for Importing Foodstuffs	0	14,200,022	14,200,022
240	Al-Majal Al-Waseeda Company for the manufacture of electronic and electrical devices	8,382,194	14,124,847	5,742,653
241	SAS Company for the manufacture of building materials and plastic coatings	5,112,440	14,110,151	8,997,711
242	Al-Muttameen PVC Manufacturing Company	12,786,268	14,102,589	1,316,321
243	Alamedaa Almodeaa Company for importing building and sanitary materials	5,021,664	13,963,983	8,942,319
244	Attahadee Alaowal Company for Electronics Industry	0	13,963,125	13,963,125
245	Al-Deqqa Company for the assembly and manufacture of electronics, electrical, various software, computational systems and spare parts	2,339,913	13,947,255	11,607,342
246	Al-Waha Company for importing foodstuffs, livestock and meat	26,564,402	13,798,620	-12,765,782
	I.			

247	Al-Raed Group Company for importing raw materials	6,622,268	13,746,948	7,124,680
248	Sunbulah Foodstuffs Manufacturing Company	14,610,719	13,673,600	-937,119
249	Al-Jouf Factory for the manufacture of paints and pastes	5,883,185	13,639,433	7,756,248
250	Al Nafoura Al Mageeza Foodstuff Industries Company	6,427,000	13,608,000	7,181,000
251	Atorab Aleebe company imports food materials and livestock	6,259,900	13,585,893	7,325,993
252	Almaraee Alkadraa Company for the manufacture of all types of feed	0	13,500,000	13,500,000
253	Al-Tariq Steel Industries Company	0	13,456,105	13,456,105
254	Abwab Al Khair PVC Manufacturing Company	0	13,444,350	13,444,350
255	Al-Ishraq Al-Jadeed Furniture Manufacturing Company	16,422,331	13,415,804	-3,006,527
256	Al Khaleejia Factory for manufacturing water and oil factory supplies	10,458,765	13,404,186	2,945,421
257	Matela Al Fajr Company for importing decorative materials, hardware, and cleaning materials	5,100,995	13,403,049	8,302,054
258	Badia Al Khair Company for Mills, Feed and Pasta	10,995,000	13,371,780	2,376,780
259	Al Bayan Complex Company for Building Materials and Petrochemicals	925,000	13,351,329	12,426,329
260	Alelmeyah Company for importing medicines, medical preparations, and maternal and child supplies	7,104,575	13,309,728	6,205,153
261	Qalaa Wooden Industries Company	6,459,443	13,307,298	6,847,855
262	Seran Company for importing medicines and medical equipment	4,101,965	13,293,136	9,191,171
263	Al Rahba Alhadeetha Company for importing electrical and non-electrical devices and materials and their spare parts	6,192,662	13,292,168	7,099,506
264	Almarsa Aljadeeda Company for egg hatching, breeding and poultry production	0	13,281,450	13,281,450
265	Al-Majd Al-Mutamayez Company for importing building materials and sanitary materials	21,247,146	13,211,748	-8,035,398
266	Suluq Company for the manufacture of flour and its derivatives	19,210,000	13,142,500	-6,067,500
267	Al-Nour Al-Tayeb Feed Industry Company	0	13,060,800	13,060,800
268	Almotaqademon Aleebeen Company for importing electronic and electrical devices, accessories and spare parts	12,258,167	13,058,979	800,812
269	Alwan Company for Paper and Cardboard Industries	0	12,994,725	12,994,725
270	Wadi Ghan Company for the manufacture of flour, wheat, fodder and its derivatives	11,838,000	12,888,000	1,050,000
271	Ajyal Al Ataa Al Wafer Company for importing foodstuffs	53,943,400	12,796,100	-41,147,300
272	Al-Barahin Group Company for importing medical equipment, medical preparations, and maternal and child supplies	2,503,807	12,780,284	10,276,477
273	Roaa Al Taqadum Company for importing foodstuffs, livestock and meat	1,539,271	12,698,381	11,159,110

274	Jawaher Nafisa Company for the manufacture of foodstuffs	0	12,647,300	12,647,300
275	Aljoada Araqeyah Alola Company for the manufacture of feed and its derivatives	0	12,567,670	12,567,670
276	Alsahel Almotaqadem Company for Importing Foodstuffs	2,263,150	12,552,714	10,289,564
277	Alneqat Aljadeedah Company for importing agricultural machinery, supplies and spare parts	0	12,530,003	12,530,003
278	Al-Mabhar Kitchen Manufacturing Company	4,203,062	12,476,855	8,273,793
279	Al-Rasikhoon Al-Jadeed Company for the manufacture of building materials, sanitary materials and ceramics	0	12,476,077	12,476,077
280	Albaqaa Adahabeyah Company for manufacturing and assembling electronics and their spare parts	0	12,425,429	12,425,429
281	Anwar Manara Tripoli Company for importing household materials and electrical appliances	0	12,367,884	12,367,884
282	Rawasy Al-Amar Company for importing building materials	0	12,356,853	12,356,853
283	Makaseb Company for importing electronic devices, accessories and spare parts	0	12,345,632	12,345,632
284	Al-Shouat Company for importing agricultural machinery, supplies and spare parts	5,590,607	12,333,253	6,742,646
285	Najma Al Khair Paper Industries Company	33,231,338	12,332,725	-20,898,613
286	Al-Reem International Company for Importing Foodstuffs	27,983,850	12,306,366	-15,677,484
287	Al Naseem Gardens Food Industries Company	4,942,932	12,251,136	7,308,204
288	Bisan Company for manufacturing and assembling electronic and electrical equipment and software	0	12,236,655	12,236,655
289	Al-Khairat International Company for importing transportation means and accessories	2,979,827	12,211,446	9,231,619
290	Eshdaa Company for the manufacture of electronic and electrical devices	5,586,445	12,175,600	6,589,155
291	Almahara Alolaa Furniture Manufacturing Company	0	12,116,181	12,116,181
292	Al-Riyadh Allebeyah Company for importing transportation means and accessories	8,835,184	12,095,846	3,260,662
293	Al Zahra Company for Importing Foodstuffs	0	12,084,916	12,084,916
294	Al-Raeda Al-Mumaytaz Company for importing foodstuffs, livestock and meat	1,288,812	12,064,351	10,775,539
295	Tamar Hind Company for importing cars and their spare parts	2,800,837	12,051,995	9,251,158
296	Nawaz Group Company for importing medical equipment, medical preparations, and maternal and child supplies	3,215,387	12,041,434	8,826,047
297	Al-Moqed Al-Saraei Company for importing oils, tires and tables	9,095,342	11,931,155	2,835,813
298	Alwarak AlabyadCompany for Paper and Cardboard Industries	0	11,900,680	11,900,680

299	Dar Al Katkout Company for unloading fertilized eggs and producing and raising	13,226,851	11,863,145	-1,363,706
300	chicks Al-Zaher Al-Libi Company for importing jewellery, precious stones and precious	0	11,831,937	11,831,937
	metals		,	,
301	Najmat Almotawaset Company for Importing Raw Materials	0	11,817,470	11,817,470
302	Al-Roya Al-Mumayyaza Company for manufacturing and assembling electrical and electronic appliances	0	11,814,395	11,814,395
303	Al-Barq Al-Madha Company for importing maternal and child supplies	7,772,378	11,754,437	3,982,059
304	Al-Kout Al-Jadeed Company for importing heavy machinery and equipment, their supplies and spare parts, and factory equipment and supplies	0	11,746,200	11,746,200
305	Al-Sarraj Al-Aali Company for importing building materials, sanitary materials and accessories	7,637,370	11,742,491	4,105,121
306	Mafaza North Africa Company for importing cars, their spare parts, oils and accessories	15,120,545	11,737,252	-3,383,293
307	Atahadee Aloal Furniture Manufacturing Company	956,554	11,722,920	10,766,366
308	Mersin Company for Importing Household and Electrical Materials	0	11,671,080	11,671,080
309	Sawaed Al Baraka Foodstuff Industry Company	0	11,670,000	11,670,000
310	Marmara Al-Andalus Company for importing building materials	0	11,634,975	11,634,975
311	Al-Jazeera Al-Oula Company for importing tires and tables	11,342,543	11,631,433	288,890
312	Al-Wisal Company for the manufacture of asphalt and oil insulation	2,920,000	11,622,351	8,702,351
313	Narang Company for Importing Raw Materials	3,170,875	11,614,215	8,443,340
314	Everest Food Industries Company	0	11,599,833	11,599,833
315	Cordoba Mills and Feed Company	5,800,000	11,599,768	5,799,768
316	Algethaa Allebee Company for importing foodstuffs, livestock and meat	9,670,061	11,536,759	1,866,698
317	Lamar Benghazi Plastic Manufacturing Company	0	11,502,681	11,502,681
318	Al Mashaer Company for importing electronic devices, accessories and spare parts	0	11,490,676	11,490,676
319	Al-Etraj Company for importing electronics, electrical and non-electrical materials, and mobile phone devices	0	11,482,046	11,482,046
320	Al-Yusr Al-Awal Company for the manufacture of dairy products and its derivatives	13,652,000	11,416,500	-2,235,500
321	Aljaoda Company for the manufacture of feed and poultry farming	7,699,875	11,401,690	3,701,815
322	Al-Mays Company for importing medicines, medical preparations, and maternal and child supplies	11,974,975	11,401,554	-573,421

323	Sinaw International Company for Importing Foodstuffs	6,985,010	11,322,782	4,337,772
324	Al Bawadi Al Khadraa Company for Feed Production and Grain Milling	4,460,000	11,260,500	6,800,500
325	General Company for the manufacture of building materials, paints, plastics and raw materials	7,401,140	11,246,780	3,845,640
326	Arkan Libya Furniture Manufacturing Company	5,599,027	11,239,364	5,640,337
327	Al-Quds Company for the manufacture of plastic tanks and pipes	0	11,182,800	11,182,800
328	Al-Rasheed Company for the manufacture of electronic and electrical devices	2,159,250	11,159,150	8,999,900
329	Al-Maddad Al-Mutaddam Company for importing electronic devices and accessories	7,122,780	11,146,134	4,023,354
330	Sama Al-Dhahabia Company for the manufacture of building materials, sanitary materials and ceramics	0	11,078,664	11,078,664
331	Aleqlemeyah Aljadeedah Company for Importing Raw Materials	0	11,022,822	11,022,822
332	Alamssa Aljadeedah Furniture Manufacturing Company	10,258,874	11,003,312	744,438
333	Al-thora Company for importing agricultural supplies and spare parts	7,720,622	10,969,592	3,248,970
334	Al-Imtiaz Al-Afdal Company for importing electrical and non-electrical appliances and materials and their spare parts	1,958,637	10,953,088	8,994,451
335	Al-Morouj Company for importing tobacco and its derivatives	0	10,935,000	10,935,000
336	Al Imtiaz Group Company for importing agricultural machinery, supplies and spare parts	0	10,796,265	10,796,265
337	Arous Al-Bayda Company for importing livestock and meat	0	10,771,395	10,771,395
338	Al-Sail Plast Company for Plastic Industries	5,918,868	10,766,338	4,847,470
339	Jadeed Alomaa Company for importing cars, their spare parts and supplies	31,332,825	10,720,605	-20,612,220
340	Naseem International Company for Importing Foodstuffs	10,964,695	10,713,862	-250,833
341	Atheqaa Adaem Company for Importing Foodstuffs	21,832,474	10,643,349	-11,189,125
342	Almotakases Company Al Hadit for the manufacture of food products and soft drinks	0	10,602,980	10,602,980
343	Al-Najah Company for the manufacture of insulating panels and prefabricated houses	4,477,063	10,581,508	6,104,445
344	Al-Sarraj Al-Aali Company for importing electrical and non-electrical devices and materials and their spare parts	0	10,553,830	10,553,830
345	Asahel Almotahed Company imports heavy machinery and various means of transportation	6,411,800	10,541,820	4,130,020
346	Sidra Gulf Company for Importing Transportation Means and Accessories	4,689,352	10,522,590	5,833,238
347	Idran Company for importing foodstuffs, livestock and meat	7,185,059	10,514,510	3,329,451

348	Buhirat Ashamal Tobacco Import Company	41,397,680	10,507,500	-30,890,180
349	Shams Al Majd Company for importing building materials	0	10,397,703	10,397,703
350	Libyan Express Company for Civil Aviation, Handling and Air Cargo	0	10,374,050	10,374,050
351	Alchouf Aljadeed Company for Importing Foodstuffs	0	10,357,269	10,357,269
352	Atwasul Alaoal Company for paper industries	21,194,363	10,315,076	-10,879,287
353	Zahrat Damascus Company for importing transportation means and accessories	0	10,313,570	10,313,570
354	International Company for the manufacture of building materials, paints, plastics and raw materials	0	10,274,610	10,274,610
355	Atmar United Company for Importing Foodstuffs	3,586,100	10,239,418	6,653,318
356	Aljanah Almodee Company for importing electrical and non-electrical devices and materials and their spare parts	5,277,130	10,214,070	4,936,940
357	Al-Wasal Libyan Company for Mills and Feed	33,160,959	10,200,000	-22,960,959
358	Alehtimam Company for importing medicines, medical preparations, and maternal and child supplies	5,594,606	10,169,127	4,574,521
359	Ard Al Attaa Food Industries Company Limited	0	10,129,690	10,129,690
360	Al-Amal Company for importing medicines and medical equipment	104,900	10,115,288	10,010,388
361	Al-Hakim Company for Importing Medicines and Medical Supplies	10,578,966	10,114,633	-464,333
362	Al-Maali National Furniture, Doors and Windows Manufacturing Company	8,445,898	10,047,773	1,601,875
363	Al Baraka Oil Refining and Bottling Company	7,199,167	10,005,920	2,806,753
364	Alfakhama Adahabeyah Company for Flour Mills and Feed Industry	0	9,998,833	9,998,833
365	Almarkabat Almotahedaa Company for importing transportation means and accessories	0	9,998,720	9,998,720
366	Makamin Al-Oula Furniture Manufacturing Company	20,144,439	9,965,717	-10,178,722
367	Jawharat Al-Emar Company for the manufacture of mills and feed	32,963,003	9,940,000	-23,023,003
368	Roaa International Company for the manufacture of food, beverages and water bottling	5,360,000	9,930,590	4,570,590
369	Rajas International Kitchen Manufacturing Company	1,351,462	9,917,232	8,565,770
370	Al-Fath Company for Mills and Feed	0	9,899,362	9,899,362
371	Majmoat Almawashee Company for importing foodstuffs, livestock and meat	0	9,897,500	9,897,500
372	Al-Rafiq Al-Damen Company for Metal and Plastic Industries	13,664,405	9,877,170	-3,787,235
373	Al-Namaa Al-Safi Al-Awal Company for the manufacture of aluminium, PVC and glass	0	9,850,640	9,850,640
374	Afnan Company for importing jewelry and precious metals	0	9,823,972	9,823,972

375	Al-Lulu International Company for importing jewellery, precious metals and gemstones	0	9,792,697	9,792,697
376	Ataawon Asatea Company for importing building materials, sanitary materials and their accessories	5,704,364	9,736,732	4,032,368
377	Al Lulu Al Buraq Company for Cleaning Materials Manufacturing	0	9,711,000	9,711,000
378	El Marouna Company for Importing Raw Materials	0	9,694,980	9,694,980
379	Al Fakhama International Company for Metal Furniture Manufacturing	0	9,687,320	9,687,320
380	Al-Quwaya Company for Mills, Feed and Pasta Industry	290,682	9,684,963	9,394,281
381	Al-Etizan Al-Awal Company for importing factory spare parts and supplies	0	9,662,878	9,662,878
382	Majmoaat Al-Rowad Company for Melting and Forming Metals	0	9,642,889	9,642,889
383	Al-Shouf Company for Importing Foodstuffs	5,723,421	9,610,579	3,887,158
384	Al-Adadat Company for importing industrial machinery and equipment	0	9,604,996	9,604,996
385	Mazaya Al-Ghad Paper Industry Company	0	9,600,000	9,600,000
386	Al-Fadil Company for Importing Tires	6,516,525	9,588,629	3,072,104
387	Al Baraka Al Safiyya Company for importing medicines, medical preparations, and maternal and child supplies	9,822,905	9,557,323	-265,582
388	Sajad Tarabulus Company for the manufacture of carpets and rugs	6,336,051	9,556,206	3,220,155
389	Al-Rimal Company for importing maternal and child supplies	1,600,500	9,544,216	7,943,716
390	Al-Wadaq Company for importing medical equipment and maternal and child supplies	0	9,504,078	9,504,078
391	Najmat Al-Fursan Company for Importing Foodstuffs	787,765	9,485,165	8,697,400
392	Dorsaf Libya Company for the manufacture of ceramic, porcelain and sanitary materials	0	9,468,000	9,468,000
393	Al-Manqala Company for Importing Foodstuffs	13,170,635	9,445,130	-3,725,505
394	Majmoaat Al-Itqan Company for the manufacture of cleaning materials	5,209,900	9,429,930	4,220,030
395	Almohet Araed Company for importing electrical and non-electrical appliances and materials and their spare parts	10,989,526	9,411,208	-1,578,318
396	Ads Company for importing electrical and electronic devices and accessories	1,204,857	9,404,261	8,199,404
397	Al-Wadi Company for Mills, Fodder and Cereals	47,434,018	9,401,900	-38,032,118
398	Rukn Al-Museit Company for the manufacture of electronic and electrical devices	0	9,398,000	9,398,000
399	Alam Al Aman Company for Importing Foodstuffs	4,582,014	9,397,445	4,815,431
400	Lamsa Ebdaa Company for the manufacture of clothing, fabrics and textiles	0	9,377,000	9,377,000
401	Almasar Aloal Company for Importing Raw Materials	0	9,375,504	9,375,504
402	Dorsaf Company for Marble and Granite Manufacturing	1,606,250	9,321,000	7,714,750

403	Almotawer Alhadeeth Company for the manufacture of software devices and	0	9,319,450	9,319,450
	training centers	Ŭ	5,515,150	2,2 .3, .30
404	Adwaa Al-Qarabulli Flour Mills Company	32,615,914	9,316,970	-23,298,944
405	Al-Rawda Aluminum and PVC Manufacturing Company	0	9,287,255	9,287,255
406	Atelall Allebeyah Company for Importing Foodstuffs, Limited Liability	2,575,314	9,259,901	6,684,587
407	Platinum Company for importing raw materials	0	9,259,119	9,259,119
408	Al-Bibus Plastic Industries Complex	5,118,097	9,258,398	4,140,301
409	Oia International Aviation Company	6,254,429	9,249,512	2,995,083
410	Al-Nour Al-Tayeb Company for Food Industries and Grain Milling	38,840,000	9,217,765	-29,622,235
411	Golden Star Company for Manufacturing Heavy Machinery and Equipment	0	9,172,950	9,172,950
412	Alleebeyah Aljadeedah Company for Importing Cars and their Spare Parts	0	9,103,356	9,103,356
413	Tamam Al-Benaa Company for the manufacture of building materials	0	9,089,800	9,089,800
414	Al-Amal Company for Importing Transportation Means and Accessories, Limited Liability Company	4,932,335	9,046,505	4,114,170
415	Investment Company for Engineering Industries and Metal Forming	1,276,000	9,039,873	7,763,873
416	Al-Zaytouna Al-Asila Company for Importing Foodstuffs	5,339,031	9,006,107	3,667,076
417	Imad Al-Bilad Company for importing building materials	0	8,995,667	8,995,667
418	Attahadee Alkaled Challenge Company for Food Industries	27,213,712	8,980,601	-18,233,111
419	Feldspar Aluminum Industry Company	4,614,233	8,970,902	4,356,669
420	Hatoon Company for Importing Foodstuffs	6,137,392	8,916,824	2,779,432
421	Albenaa Ataqanee Company for importing building materials, sanitary materials and accessories	0	8,903,709	8,903,709
422	Al-Safi Company for importing electrical and non-electrical devices and materials, their spare parts and electronic devices	2,190,600	8,879,218	6,688,618
423	Al-Taqadum Adoleyah Company for importing electrical and non-electrical devices and materials and their spare parts	1,937,555	8,846,049	6,908,494
424	Sahara Adoleyah Food Industries Company	419,747	8,812,239	8,392,492
425	Summit Plastic Industry Company	0	8,775,000	8,775,000
426	Atahalof Company for Importing Livestock and Meat	0	8,772,914	8,772,914
427	Majmoaat Al Fakhama Company for Metal Melting and Forming	0	8,752,992	8,752,992
428	Majmooat Alfonoon Furniture Manufacturing Company	0	8,659,000	8,659,000
429	Riad Libya Company for Importing Foodstuffs	12,927,298	8,656,608	-4,270,690
430	Al-Qaysar Company for importing building materials, sanitary materials and accessories	0	8,570,700	8,570,700

431	Al-Rafi'a Factory for Wooden Industries	3,009,051	8,561,490	5,552,439
432	Knouf Aluminum Industry Company	5,000,794	8,554,149	3,553,355
433	Al-Waad Al-Mutamayez Company for importing electronic and household electrical materials	4,982,138	8,552,306	3,570,168
434	Alwataneyah Al Tafael Company for unloading and raising poultry	3,608,700	8,546,238	4,937,538
435	Wahat Al Khair Company for importing electronic devices	0	8,473,300	8,473,300
436	Khairat Al-Joud Company for importing agricultural machinery, supplies and spare parts	0	8,423,286	8,423,286
437	Rama Mills and Feed Company	0	8,401,725	8,401,725
438	Tripoli Company for Insulating Materials Manufacturing	9,953,000	8,400,529	-1,552,471
439	Majmoaat Atheqaa Adaem Company for importing foodstuffs, livestock and meat	861,292	8,399,816	7,538,524
440	Al-Naqaza Adoleyah Company for importing building materials, sanitary materials and accessories	0	8,371,224	8,371,224
441	Al-Andalus Company for Refining and Packing Vegetable Oils	1,870,500	8,363,596	6,493,096
442	Panorama Libya Feed Industry Company	0	8,260,000	8,260,000
443	Al Wasl Al Munir Company for importing electrical and non-electrical devices and materials and other parts	0	8,237,145	8,237,145
444	Al Khuwair Mills, Feed and Food Industries Complex	0	8,175,000	8,175,000
445	Sanitary Materials Company for Sanitary Cotton Manufacturing	2,653,231	8,152,909	5,499,678
446	Watan Al Majd Company for Importing Foodstuffs	0	8,036,887	8,036,887
447	Kunooz Al Sahel Company for importing foodstuffs, livestock and meat	3,925,598	8,026,311	4,100,713
448	Al Jeera Alalameyah Company for importing foodstuffs, livestock and meat	5,887,229	8,006,552	2,119,323
449	Al Bawadi Mills and Feed Company	0	7,992,050	7,992,050
450	Al-Zahraa Foodstuff Industry Company	3,823,908	7,986,475	4,162,567
451	Tawasul Al-Alam Company for importing electronic devices, their accessories and spare parts	1,796,570	7,983,817	6,187,247
452	Al-Maamoura Al-Kubra Company for importing foodstuffs, livestock and meat	45,553,539	7,970,000	-37,583,539
453	Alqodraa Ameamareyah Afaek Company for importing sanitary building materials and accessories	0	7,956,463	7,956,463
454	Ekleel Company for importing medicines and medical equipment	1,921,463	7,956,298	6,034,835
455	Neptune Company for the manufacture of paints and pastes	0	7,956,144	7,956,144
456	Daqqa Al-Ikhtiyar Company for importing electrical and non-electrical devices and materials and their spare parts	3,215,192	7,889,457	4,674,265
457	Al-Nahj Al-Ithmal Company for Food Industries	15,826,525	7,871,315	-7,955,210

458	Al-Rais Factory manufactures wood furniture	0	7,865,606	7,865,606
459	Al-Yaqeen Adoleyah Company for importing jewellery, precious metals and gemstones	0	7,860,186	7,860,186
460	Tijan Company for the manufacture of electrical and electronic devices and materials	0	7,848,750	7,848,750
461	Aroayah Alasreyah Company for importing raw materials	6,682,875	7,846,683	1,163,808
462	Almoaem Almotamez Company for the manufacture of flour, fodder and rice mills	13,747,343	7,789,839	-5,957,504
463	Debaj Al Madina Company for Importing Clothes and Textiles	0	7,755,000	7,755,000
464	Ajaweed Al-Khair Company for importing building materials and sanitary materials	0	7,750,000	7,750,000
465	Al-Faida Al-Dhahabi Company for Food Industries	13,994,396	7,707,161	-6,287,235
466	Rawafed Al-Mustaqbal Company for Importing Foodstuffs	6,561,100	7,672,081	1,110,981
467	Qarara Company for importing jewellery, precious stones and precious metals	0	7,667,101	7,667,101
468	Aradena Alkadraa Company for importing agricultural machinery and equipment	0	7,666,641	7,666,641
469	Zahrat Al Amal Company for importing agricultural machinery, supplies and spare parts	0	7,617,825	7,617,825
470	Jinan Al-Khair Company for Importing Foodstuffs	13,741,801	7,606,691	-6,135,110
471	Aremal Aloalaa Company for the manufacture of feed and its derivatives	0	7,500,823	7,500,823
472	Al Asas Al Thabit Company for General Contracting and Real Estate Investment	0	7,491,664	7,491,664
473	Amal Medical Company for importing medicines, medical equipment, preparations, and maternal and child supplies	22,027,366	7,455,435	-14,571,931
474	Al-Naam Alalameyah Food Industries Company	2,372,500	7,455,000	5,082,500
475	Kunoz Libya Company for Mills, Feeds and Rice Mills	8,220,000	7,430,768	-789,232
476	Almehrath Alzeraee Company for importing agricultural machinery, supplies and spare parts	1,603,884	7,399,174	5,795,290
477	Anajm Alqotbee Company for importing electrical and household materials and appliances	0	7,372,780	7,372,780
478	Al-Itqan Mobile Company for importing electronics, electrical materials and spare parts	17,216,222	7,350,442	-9,865,780
479	Remas Allebebe Company for importing medicines and medical equipment	0	7,337,721	7,337,721
480	Al-Rafi'a factory for manufacturing aluminum and PVC doors and windows	6,854,736	7,331,881	477,145
481	Al Tamad Poultry Breeding and Hatchery Company	2,720,570	7,331,870	4,611,300
482	Ghalia Food Industries Company	0	7,326,267	7,326,267

483	Bustan Al Amal Company for importing agricultural machinery, supplies and spare parts	2,837,807	7,313,140	4,475,333
484	Alomom Almotahedaa Company for Printing, Publishing, Media, Paper Industries, and Packaging	1,628,381	7,275,517	5,647,136
485	Alhadaek Adahabeyah Company for importing agricultural equipment	1,230,029	7,251,847	6,021,818
486	Al-Khayil Al-Dhahabiya Company for importing building materials, sanitary materials and accessories	4,243,511	7,245,418	3,001,907
487	Al-Yaqout Company for Agricultural and Animal Production	1,660,000	7,232,056	5,572,056
488	Almtiaz Alhadeeth Company for importing building materials, sanitary generators and their accessories	1,780,744	7,214,994	5,434,250
489	Sigma Company for the manufacture of building materials, paints, plastics and raw materials	8,772,414	7,210,500	-1,561,914
490	Al-Intilaqah Alwataneyah Company for importing workshop and factory equipment of all kinds	0	7,202,821	7,202,821
491	Al-Barqa Al-Bayda Oil Services Company	0	7,200,000	7,200,000
492	Raghad Al-Hayat Al-Jadeeda Company for importing household materials, electrical and electronic appliances, and their accessories	0	7,186,644	7,186,644
493	Al-Qout Food Industries Company	0	7,186,585	7,186,585
494	Al-Rehab Company for importing cars and their spare parts	1,330,000	7,185,148	5,855,148
495	Jubail Company for Importing Raw Materials	0	7,185,096	7,185,096
496	Al-Miqdad Company for Importing Foodstuffs	4,616,425	7,147,398	2,530,973
497	Khairat Al Wadi Al Khasib Company for importing agricultural machinery, supplies and accessories	0	7,140,940	7,140,940
498	Al-Yusr Almethaleyah Company for Importing Raw Materials	16,429,748	7,093,050	-9,336,698
499	Al-Yasmine Food Industries Company	0	7,064,289	7,064,289
500	Shuaa Al-Emar Company for General Contracting and Real Estate Investment	0	7,035,000	7,035,000
501	Alyarmuk alhadith Factory for Aluminum and PVC Manufacturing	6,015,890	7,020,128	1,004,238
502	Al'anzimat almutaqadimat Company for importing electronic devices, their accessories and spare parts	4,138,441	6,983,412	2,844,971
503	Al Badil Al Mumtaz Company for importing electronic, electrical and non-electrical devices, their spare parts and accessories	0	6,980,535	6,980,535
504	Najm Al-Talaq Al-Raqi Company for importing agricultural machinery and supplies	0	6,971,902	6,971,902
505	Al'arij almutaqadimat Company for Importing Building Materials	9,828,054	6,948,300	-2,879,754

their spare parts and electronic devices  Alraawy Company for the manufacture of dairy products and its derivatives  3,607,733 6,939,658 3,331,921  508 Muharik alsahra' aljadidat Company for importing transportation means and accessories  509 Al-Heera Company for the manufacture of electronic and electrical devices 4,908,082 6,877,476 1,969,39-  510 Al'iinsha'at althaabitat company for the manufacture of kitchens and furniture 0 6,874,774 6,874,773  511 Alhisad aldaamin Company for importing machinery, agricultural supplies and spare parts  512 Alyam Company for Importing Foodstuffs 1,802,011 6,839,479 5,037,461  513 Wadi alkabir Company for importing seeds and agricultural supplies 5,490,000 6,830,000 1,340,000  514 Sama' albahr al'abyad almutawasit Company  515 Gharb albahr al'abyad almutawasit Company  516 Gharb albahr al'abyad almutawasit Company for Importing Cleaning Materials 5,329,871 6,821,509 1,491,631  516 Majmueat alkhalij Company for Importing Foodstuffs 5,348,521 6,736,898 1,388,37  517 Tatra alealamiat Steel Industries Company  518 Majmueat alkhalij Company for Importing Foodstuffs 5,348,521 6,736,898 1,388,37  519 Arm tarabulus Company for Importing Foodstuffs, livestock and meat 14,823,067 6,674,213 8,148,85  520 Aljirat Company for Importing Foodstuffs, livestock and meat 14,823,067 6,664,484 1,527,82  521 Almasa Company for Importing Foodstuffs 5,136,657 6,664,484 1,527,82  522 Guraji Company for Importing Transportation means and accessories 836,917 6,658,584 5,821,66  523 Aylaf alealamia Company for Importing Clothes and Shoes, a subsidiary of Elaf Al Oula Company  524 Alabidae Company for the manufacture of detergents, soap and their supplies 0 6,623,840 6,623,844  525 Danat al'iibdae Company for importing maternal and child supplies 5,418,512 6,594,536 1,176,02	their spare parts and electronic devices  Alraawy Company for the manufacture of dairy products and its derivatives  3,607,733 6;  Muharik alsahra' aljadidat Company for importing transportation means and accessories  Al-Heera Company for the manufacture of electronic and electrical devices  4,908,082 6,  Al'linisha'at althaabitat company for the manufacture of kitchens and furniture  Alhisad aldaamin Company for importing machinery, agricultural supplies and spare parts  Alyam Company for Importing Foodstuffs  1,802,011 6,  313 Wadi alkabir Company for importing seeds and agricultural supplies  5,490,000 6,  314 Sama' albahr al'abyad almutawasit Company  515 Gharb albahr al'abyad almutawasit Company for Importing Cleaning Materials  5,329,871 6,  Alrahmat Company for importing medical equipment, medical preparations, and maternal and child supplies  4,701,975 6,  Tatra alealamiat Steel Industries Company  0 6,  Arm tarabulus Company for importing Foodstuffs  5,348,521 6,  Arm tarabulus Company for importing foodstuffs, livestock and meat  14,823,067 6,  Aljarat Company for importing foodstuffs, livestock and meat  3,554,486 6,  Aljarat Company for importing foodstuffs  5,136,657 6,  Guraji Company for importing transportation means and accessories  836,917 6,  Allaidae Company for importing transportation means and accessories  Alabidae Company for importing transportation means and accessories  Alabidae Company for manufacturing aluminum and PVC doors and windows  8,747,507 6,  Al-Tarabat Al-Mateen Company for steel Industries  5,28 Alabidae Company for importing agricultural machinery, supplies and spare parts  Shams aljazira Company for importing agricultural machinery, supplies and spare parts  Al-Tarabat Al-Mateen Company for importing agricultural machinery, supplies and spare parts  Al-Tarabat Al-Mateen Company for importing agricultural machinery, supplies and spare parts  Al-Tarabat Al-Mateen Company for importing agricultural machinery, supplies and spare parts  Al-Tarabat Al-Mateen Company for impor		
508         Muharik alsahra' aljadidat Company for importing transportation means and accessories         0         6,891,700         6,891,700           509         Al-Heera Company for the manufacture of electronic and electrical devices         4,908,082         6,877,476         1,969,39-39-39-39-39-39-39-39-39-39-39-39-39-3	Muharik alsahra' aljadidat Company for importing transportation means and accessories  509 Al-Heera Company for the manufacture of electronic and electrical devices 4,908,082 6, 510 Al'iinsha'at althaabitat company for the manufacture of kitchens and furniture 0 6, 511 Alhisad aldaamin Company for importing machinery, agricultural supplies and spare parts 15,900,265 6, 512 Alyam Company for Importing Foodstuffs 1,802,011 6, 513 Wadi alkabir Company for importing seeds and agricultural supplies 5,490,000 6, 514 Sama' albahr al'abyad almutawasit Company for Importing Cleaning Materials 5,329,871 6, 515 Gharh albahr al'abyad almutawasit Company for Importing Cleaning Materials 5,329,871 6, 516 Alrahmat Company for importing medical equipment, medical preparations, and maternal and child supplies 7,470,975 6, 517 Tatra alealamiat Steel Industries Company 0 6, 518 Majmueat alkhalij Company for Importing Foodstuffs 5,348,521 6, 519 Arm trarabulus Company for importing foodstuffs, livestock and meat 14,823,067 6, 520 Aljirat Company for importing foodstuffs, livestock and meat 3,554,486 6, 521 Almasa Company for Importing Foodstuffs 5,136,657 6, 522 Guraji Company for Importing Transportation means and accessories 836,917 6, 523 Alfa alealamia Company for Importing Clothes and Shoes, a subsidiary of Elaf Al 0,01a Company 524 Alabidae Company for Importing Clothes and Shoes, a subsidiary of Elaf Al 0,01a Company 524 Alabidae Company for Importing maternal and child supplies 5,418,512 6, 526 Alqalea Company for manufacture of detergents, soap and their supplies 0 6,772,397 6, 527 Al-Tarabat Al-Mateen Company for importing agricultural machinery, supplies and spare parts 54 Alexanda Alivabia Company for importing agricultural machinery, supplies and spare parts 54 Alexanda Alivabia Company for importing agricultural machinery, supplies and 50 6,772,397 6, 529 Shams aljazira Company for importing agricultural machinery, supplies and spare parts 54 Alexanda Alivabia Company for importing agricultural machinery, supplies an	6,940,188	-2,948,393
508         accessories         0         6,891,700         6,891,700           509         Al-Heera Company for the manufacture of electronic and electrical devices         4,908,082         6,877,476         1,969,393           510         Al'iinsha'at althaabitat company for the manufacture of kitchens and furniture         0         6,874,774         6,874,774           511         Allhisad aldaamin Company for importing machinery, agricultural supplies and spare parts         15,900,265         6,867,246         -9,033,01           512         Alyam Company for Importing Foodstuffs         1,802,011         6,839,479         5,037,461           513         Wadi alkabir Company for importing seeds and agricultural supplies         5,490,000         6,830,000         1,340,000           514         Sama' albahr al'abyad almutawasit Company         14,508,802         6,829,580         -7,679,22           515         Gharb albahr al'abyad almutawasit Company for Importing Cleaning Materials         5,329,871         6,821,509         1,491,631           516         Alrahmat Company for importing medical equipment, medical preparations, and maternal and child supplies         4,701,975         6,811,952         2,109,97           517         Tatra alealamiat Steel Industries Company         0         6,671,363         6,761,363           518         Majimueat alkhalij Com	accessories  Al-Heera Company for the manufacture of electronic and electrical devices  Al'inisha'at althaabitat company for the manufacture of kitchens and furniture  Alhisad aldaamin Company for importing machinery, agricultural supplies and spare parts  Alyam Company for Importing Foodstuffs  Alyam Company for Importing Seeds and agricultural supplies  Alyam Company for Importing seeds and agricultural supplies  Alyam albahr al'abyad almutawasit Company  Alrahmat Company for importing medical equipment, medical preparations, and maternal and child supplies  Alrahmat Company for importing Foodstuffs  Tatra alealamiat Steel Industries Company  Majmueat alkhalij Company for Importing Foodstuffs  Arm tarabulus Company for importing Foodstuffs, livestock and meat  Aljirat Company for importing foodstuffs, livestock and meat  Allasa Company for importing foodstuffs  Alfahasa Company for Importing Foodstuffs  Alfahasa Company for Importing Foodstuffs  Aljaf alealamia Company for Importing Foodstuffs  Aljaf alealamia Company for Importing Clothes and Shoes, a subsidiary of Elaf Al Oula Company  Aljaf alealamia Company for Importing Clothes and Shoes, a subsidiary of Elaf Al Oula Company  Aljaf alealamia Company for Importing maternal and child supplies  Aljaf alealamia Company for importing maternal and child supplies  Aljaf alealamia Company for importing maternal and child supplies  Aljaf alealamia Company for importing maternal and child supplies  Aljaf alealamia Company for importing maternal and child supplies  Aljaf alealamia Company for importing maternal and child supplies  Aljaf alealamia Company for importing maternal and child supplies  Aljaf alealamia Company for importing gelectronic, electrical and non-electrical devices, their spare parts and accessories  Basa Blazira Company for importing electronic, electrical and non-electrical devices, their spare parts and accessories	6,939,658	3,331,925
510         Al'iinsha'at althaabitat company for the manufacture of kitchens and furniture         0         6,874,774         6,874,777           511         Alhisad aldaamin Company for importing machinery, agricultural supplies and spare parts         15,900,265         6,867,246         -9,033,01           512         Alyam Company for Importing Foodstuffs         1,802,011         6,839,479         5,037,46i           513         Wadi alkabir Company for importing seeds and agricultural supplies         5,490,000         6,830,000         1,340,000           514         Sama' albahr al'abyad almutawasit Company         14,508,802         6,829,580         -7,679,22           515         Gharb albahr al'abyad almutawasit Company for Importing Cleaning Materials         5,329,871         6,821,509         1,491,63i           516         Alrahmat Company for importing medical equipment, medical preparations, and maternal and child supplies         4,701,975         6,811,952         2,109,97           517         Tatra alealamiat Steel Industries Company         0         6,761,363         6,761,363           518         Majmueat alkhalij Company for Importing Foodstuffs         5,348,521         6,736,898         1,388,37           519         Arm tarabulus Company for importing foodstuffs, livestock and meat         14,823,067         6,674,213         -8,148,85           520<	Al'hinsha'at althaabitat company for the manufacture of kitchens and furniture  Alhisad aldaamin Company for importing machinery, agricultural supplies and spare parts  Alyam Company for Importing Foodstuffs  Alyam Company for Importing seeds and agricultural supplies  Alyam Company for Importing seeds and agricultural supplies  Alyam Company for importing seeds and agricultural supplies  Alyam albahr al'abyad almutawasit Company  Alrahmat Company for importing medical equipment, medical preparations, and maternal and child supplies  Alrahmat Company for importing medical equipment, medical preparations, and maternal and child supplies  Tatra alealamiat Steel Industries Company  Majmueat alkhalij Company for Importing Foodstuffs  Arm tarabulus Company for importing foodstuffs, livestock and meat  Almasa Company for importing foodstuffs, livestock and meat  Almasa Company for importing Foodstuffs  Curaji Company for importing Foodstuffs  Almasa Company for importing transportation means and accessories  Alyalaf alealamia Company for Importing Clothes and Shoes, a subsidiary of Elaf Al Oula Company  Alabidae Company for the manufacture of detergents, soap and their supplies  Alaloidae Company for importing maternal and child supplies  Al-Tarabat Al-Mateen Company for Steel Industries  Al-Tarabat Al-Mateen Company for steel Industries  Al-Tarabat Al-Mateen Company for importing agricultural machinery, supplies and spare parts  Shams aljazira Company for importing electronic, electrical and non-electrical devices, their spare parts and accessories  Alaraleanud allivbia Company for importing agricultural machinery, supplies and spare parts  Dara aleanud allivbia Company for importing agricultural machinery, supplies and spare parts	6,891,700	6,891,700
511       Alhisad aldaamin Company for importing machinery, agricultural supplies and spare parts       15,900,265       6,867,246       -9,033,01         512       Alyam Company for Importing Foodstuffs       1,802,011       6,839,479       5,037,46i         513       Wadi alkabir Company for importing seeds and agricultural supplies       5,490,000       6,830,000       1,340,000         514       Sama' albahr al'abyad almutawasit Company       14,508,802       6,829,580       -7,679,22         515       Gharb albahr al'abyad almutawasit Company for Importing Cleaning Materials       5,329,871       6,821,509       1,491,633         516       Alrahmat Company for importing medical equipment, medical preparations, and maternal and child supplies       4,701,975       6,811,952       2,109,97         517       Tatra alealamiat Steel Industries Company       0       6,761,363       6,761,363         518       Majmueat alkhalij Company for Importing Foodstuffs       5,348,521       6,736,898       1,388,37         519       Arm tarabulus Company for importing foodstuffs, livestock and meat       14,823,067       6,674,213       -8,148,85         520       Aljirat Company for importing Foodstuffs       5,136,657       6,664,484       1,527,82         521       Almasa Company for Importing Toolstuffs       5,136,657       6,664,484       1,5	Alhisad aldaamin Company for importing machinery, agricultural supplies and spare parts  15,900,265 6,  Alyam Company for Importing Foodstuffs  1,802,011 6,  Madi alkabir Company for importing seeds and agricultural supplies  5,490,000 6,  514 Sama' albahr al'abyad almutawasit Company  14,508,802 6,  Gharb albahr al'abyad almutawasit Company for Importing Cleaning Materials  5,329,871 6,  Alrahmat Company for importing medical equipment, medical preparations, and maternal and child supplies  17 Tatra alealamiat Steel Industries Company  0 6,  Majmueat alkhalij Company for Importing Foodstuffs  14,823,067 6,  Aljirat Company for importing foodstuffs, livestock and meat  14,823,067 6,  Aljirat Company for importing foodstuffs, livestock and meat  3,554,486 6,  220 Aljirat Company for Importing Foodstuffs  5,136,657 6,  521 Almasa Company for Importing Foodstuffs  5,23 Aylaf alealamia Company for Importing Clothes and Shoes, a subsidiary of Elaf Al Oula Company  524 Alabidae Company for Importing Clothes and Shoes, a subsidiary of Elaf Al Oula Company  525 Danat al'ibdae Company for importing maternal and child supplies  5,418,512 6,  526 Alqalea Company for manufacturing aluminum and PVC doors and windows  8,747,507 6,  527 Al-Tarabat Al-Mateen Company for Steel Industries  528 Najmat alsaahil Company for importing agricultural machinery, supplies and spare parts  529 Shams aljazira Company for importing electronic, electrical and non-electrical devices, their spare parts and accessories  520 Dara eleanud allivbia Company for importing agricultural machinery, supplies, and  520 Dara eleanud allivbia Company for importing agricultural machinery, supplies, and	6,877,476	1,969,394
511       spare parts       15,900,265       6,867,246       -9,033,01         512       Alyam Company for Importing Foodstuffs       1,802,011       6,839,479       5,037,466         513       Wadi alkabir Company for importing seeds and agricultural supplies       5,490,000       6,830,000       1,340,000         514       Sama' albahr al'abyad almutawasit Company       14,508,802       6,829,580       -7,679,22         515       Gharb albahr al'abyad almutawasit Company for Importing Cleaning Materials       5,329,871       6,821,509       1,491,633         516       Alrahmat Company for importing medical equipment, medical preparations, and maternal and child supplies       4,701,975       6,811,952       2,109,97         517       Tatra alealamiat Steel Industries Company       0       6,761,363       6,761,363         518       Majmueat alkhalij Company for Importing Foodstuffs       5,348,521       6,736,898       1,388,37         519       Arm tarabulus Company for importing foodstuffs, livestock and meat       14,823,067       6,674,213       -8,148,85         520       Aljirat Company for Importing Foodstuffs       5,136,657       6,664,484       1,527,82         521       Almasa Company for Importing transportation means and accessories       836,917       6,658,584       5,821,66         523	spare parts  15,900,265 6, 512 Alyam Company for Importing Foodstuffs  1,802,011 6, 513 Wadi alkabir Company for importing seeds and agricultural supplies  5,490,000 6, 514 Sama' albahr al'abyad almutawasit Company  114,508,802 6, 515 Gharb albahr al'abyad almutawasit Company for Importing Cleaning Materials  5,329,871 6, 516 Alrahmat Company for importing medical equipment, medical preparations, and maternal and child supplies  517 Tatra alealamiat Steel Industries Company  0 6, 518 Majmueat alkhalij Company for Importing Foodstuffs  5,348,521 6, 519 Arm tarabulus Company for importing foodstuffs, livestock and meat  14,823,067 6, 520 Aljirat Company for importing foodstuffs, livestock and meat  3,554,486 6, 521 Almasa Company for Importing Foodstuffs  522 Guraji Company for Importing Foodstuffs  523 Aylaf alealamia Company for Importing Clothes and Shoes, a subsidiary of Elaf Al Oula Company  524 Alabidae Company for Importing Clothes and Shoes, a subsidiary of Elaf Al Oula Company  525 Danat al'iibdae Company for importing maternal and child supplies  5,418,512 6, 526 Alqalea Company for manufacturing aluminum and PVC doors and windows  8,747,507 6, 527 Al-Tarabat Al-Mateen Company for Steel Industries  5,0418,512 6, 528 Parts  529 Shams aljazira Company for importing agricultural machinery, supplies and spare parts  5,052 Shams aljazira Company for importing agricultural machinery, supplies and spare parts  5,06 6,072,397 6, 5,072,39	6,874,774	6,874,774
Wadi alkabir Company for importing seeds and agricultural supplies 5,490,000 6,830,000 1,340,000  Sama' albahr al'abyad almutawasit Company 14,508,802 6,829,580 -7,679,22  Sama' albahr al'abyad almutawasit Company for Importing Cleaning Materials 5,329,871 6,821,509 1,491,630  Alrahmat Company for importing medical equipment, medical preparations, and maternal and child supplies 4,701,975 6,811,952 2,109,970  Tatra alealamiat Steel Industries Company 0 6,761,363 6,761,363  Majmueat alkhalij Company for Importing Foodstuffs 5,348,521 6,736,898 1,388,371  Arm tarabulus Company for importing foodstuffs, livestock and meat 14,823,067 6,674,213 -8,148,850  Aljirat Company for Importing foodstuffs 1,100,000  Aljirat Company for Importing Foodstuffs 5,136,657 6,664,484 1,527,822  Guraji Company for Importing transportation means and accessories 836,917 6,658,584 5,821,665  Aljaf alealamia Company for Importing Clothes and Shoes, a subsidiary of Elaf Al Oula Company 4  Alabidae Company for the manufacture of detergents, soap and their supplies 0 6,623,840 6,623,840  Danat al'iibdae Company for importing maternal and child supplies 5,418,512 6,594,536 1,176,024	513Wadi alkabir Company for importing seeds and agricultural supplies5,490,0006,514Sama' albahr al'abyad almutawasit Company14,508,8026,515Gharb albahr al'abyad almutawasit Company for Importing Cleaning Materials5,329,8716,516Alrahmat Company for importing medical equipment, medical preparations, and maternal and child supplies4,701,9756,517Tatra alealamiat Steel Industries Company06,518Majmueat alkhalij Company for Importing Foodstuffs5,348,5216,519Arm tarabulus Company for importing foodstuffs, livestock and meat14,823,0676,520Aljirat Company for importing foodstuffs, livestock and meat3,554,4866,521Almasa Company for Importing Foodstuffs5,136,6576,522Guraji Company for Importing transportation means and accessories836,9176,523Aylaf alealamia Company for Importing Clothes and Shoes, a subsidiary of Elaf Al Oula Company8,364,0006,524Alabidae Company for the manufacture of detergents, soap and their supplies06,525Danat al'iibdae Company for importing maternal and child supplies5,418,5126,526Alqalea Company for manufacturing aluminum and PVC doors and windows8,747,5076,527Al-Tarabat Al-Mateen Company for importing agricultural machinery, supplies and spare parts6,772,3976,528Shams aljazira Company for importing electronic, electrical and non-electrical devices, their spare parts and accessories06,<	6,867,246	-9,033,019
514Sama' albahr al'abyad almutawasit Company14,508,8026,829,580-7,679,22515Gharb albahr al'abyad almutawasit Company for Importing Cleaning Materials5,329,8716,821,5091,491,631516Alrahmat Company for importing medical equipment, medical preparations, and maternal and child supplies4,701,9756,811,9522,109,97517Tatra alealamiat Steel Industries Company06,761,3636,761,363518Majmueat alkhalij Company for Importing Foodstuffs5,348,5216,736,8981,388,37519Arm tarabulus Company for importing foodstuffs, livestock and meat14,823,0676,674,213-8,148,85520Aljirat Company for importing foodstuffs, livestock and meat3,554,4866,669,0003,114,514521Almasa Company for Importing Foodstuffs5,136,6576,664,4841,527,82522Guraji Company for importing transportation means and accessories836,9176,658,5845,821,667523Aylaf alealamia Company for Importing Clothes and Shoes, a subsidiary of Elaf Al Oula Company8,364,0006,625,003-1,738,99524Alabidae Company for the manufacture of detergents, soap and their supplies06,623,8406,623,840525Danat al'iibdae Company for importing maternal and child supplies5,418,5126,594,5361,176,024	514Sama' albahr al'abyad almutawasit Company14,508,8026,515Gharb albahr al'abyad almutawasit Company for Importing Cleaning Materials5,329,8716,516Alrahmat Company for importing medical equipment, medical preparations, and maternal and child supplies4,701,9756,517Tatra alealamiat Steel Industries Company06,518Majmueat alkhalij Company for Importing Foodstuffs5,348,5216,519Arm tarabulus Company for importing foodstuffs, livestock and meat14,823,0676,520Aljirat Company for importing foodstuffs, livestock and meat3,554,4866,521Almasa Company for Importing Foodstuffs5,136,6576,522Guraji Company for Importing transportation means and accessories836,9176,523Aylaf alealamia Company for Importing Clothes and Shoes, a subsidiary of Elaf Al Oula Company8,364,0006,524Alabidae Company for the manufacture of detergents, soap and their supplies06,525Danat al'iibdae Company for importing maternal and child supplies5,418,5126,526Alqalea Company for manufacturing aluminum and PVC doors and windows8,747,5076,527Al-Tarabat Al-Mateen Company for Steel Industries6,196,9046,528Najmat alsaahil Company for importing electronic, electrical and non-electrical devices, their spare parts and accessories06,529Shams aljazira Company for importing agricultural machinery, supplies, and06,529Dar aleanud allivbia	6,839,479	5,037,468
Gharb albahr al'abyad almutawasit Company for Importing Cleaning Materials  5,329,871 6,821,509 1,491,636  Alrahmat Company for importing medical equipment, medical preparations, and maternal and child supplies  6,811,952 2,109,975  Tatra alealamiat Steel Industries Company  0 6,761,363 6,761,365  Majmueat alkhalij Company for Importing Foodstuffs  5,348,521 6,736,898 1,388,377  Arm tarabulus Company for importing foodstuffs, livestock and meat 14,823,067 6,674,213 -8,148,85  Aljirat Company for importing foodstuffs, livestock and meat 3,554,486 6,669,000 3,114,514  Almasa Company for Importing Foodstuffs  5,136,657 6,664,484 1,527,825  Guraji Company for importing transportation means and accessories 836,917 6,658,584 5,821,665  Aylaf alealamia Company for Importing Clothes and Shoes, a subsidiary of Elaf Al Oula Company  Alabidae Company for the manufacture of detergents, soap and their supplies 0 6,623,840 6,623,840  Alabidae Company for importing maternal and child supplies 5,418,512 6,594,536 1,176,024	515Gharb albahr al'abyad almutawasit Company for Importing Cleaning Materials5,329,8716,516Alrahmat Company for importing medical equipment, medical preparations, and maternal and child supplies4,701,9756,517Tatra alealamiat Steel Industries Company06,518Majmueat alkhalij Company for Importing Foodstuffs5,348,5216,519Arm tarabulus Company for importing foodstuffs, livestock and meat14,823,0676,520Aljirat Company for importing foodstuffs, livestock and meat3,554,4866,521Almasa Company for Importing Foodstuffs5,136,6576,522Guraji Company for Importing transportation means and accessories836,9176,523Aylaf alealamia Company for Importing Clothes and Shoes, a subsidiary of Elaf Al Oula Company8,364,0006,524Alabidae Company for the manufacture of detergents, soap and their supplies06,525Danat al'iibdae Company for importing maternal and child supplies5,418,5126,526Alqalea Company for manufacturing aluminum and PVC doors and windows8,747,5076,527Al-Tarabat Al-Mateen Company for importing agricultural machinery, supplies and spare parts6,772,3976,528Shams aljazira Company for importing electronic, electrical and non-electrical devices, their spare parts and accessories06,529Dara aleanud alliybia Company for importing agricultural machinery, supplies, and06,	6,830,000	1,340,000
Alrahmat Company for importing medical equipment, medical preparations, and maternal and child supplies  517 Tatra alealamiat Steel Industries Company  518 Majmueat alkhalij Company for Importing Foodstuffs  519 Arm tarabulus Company for importing foodstuffs, livestock and meat  520 Aljirat Company for Importing Foodstuffs  521 Almasa Company for Importing Foodstuffs  522 Guraji Company for Importing Toodstuffs  523 Aylaf alealamia Company for Importing Clothes and Shoes, a subsidiary of Elaf Al Oula Company  524 Alabidae Company for the manufacture of detergents, soap and their supplies  525 Danat al'iibdae Company for importing maternal and child supplies  536 Alrahmat Company for importing maternal and child supplies  547 Aylaf alealamia Company for Importing maternal and child supplies  548 Alabidae Company for importing maternal and child supplies  559 Aylaf aleilamia Company for importing maternal and child supplies  550 Aljaf aleilamia Company for Importing Maternal and child supplies  550 Aljaf aleilamia Company for Importing Maternal and child supplies  550 Aljaf aleilamia Company for Importing Maternal and child supplies  550 Aljaf aleilamia Company for Importing Maternal and child supplies  550 Aljaf aleilamia Company for Importing Maternal and child supplies	Alrahmat Company for importing medical equipment, medical preparations, and maternal and child supplies  Tatra alealamiat Steel Industries Company  0 6,  Majmueat alkhalij Company for Importing Foodstuffs  5,348,521 6,  Arm tarabulus Company for importing foodstuffs, livestock and meat  14,823,067 6,  Aljirat Company for importing foodstuffs, livestock and meat  3,554,486 6,  Aljirat Company for Importing Foodstuffs  5,136,657 6,  Almasa Company for Importing Foodstuffs  5,136,657 6,  Aylaf alealamia Company for Importing Clothes and Shoes, a subsidiary of Elaf Al Oula Company  Alabidae Company for the manufacture of detergents, soap and their supplies  0 6,  Danat al'iibdae Company for importing maternal and child supplies  5,418,512 6,  Alqalea Company for manufacturing aluminum and PVC doors and windows  8,747,507 6,  Al-Tarabat Al-Mateen Company for Steel Industries  6,196,904 6,  Najmat alsaahil Company for importing agricultural machinery, supplies and spare parts  Shams aljazira Company for importing electronic, electrical and non-electrical devices, their spare parts and accessories  Dar aleanud allivbia Company for importing agricultural machinery, supplies, and	6,829,580	-7,679,222
516       4,701,975       6,811,952       2,109,97         517       Tatra alealamiat Steel Industries Company       0       6,761,363       6,761,363         518       Majmueat alkhalij Company for Importing Foodstuffs       5,348,521       6,736,898       1,388,373         519       Arm tarabulus Company for importing foodstuffs, livestock and meat       14,823,067       6,674,213       -8,148,85         520       Aljirat Company for importing foodstuffs, livestock and meat       3,554,486       6,669,000       3,114,514         521       Almasa Company for Importing Foodstuffs       5,136,657       6,664,484       1,527,82         522       Guraji Company for importing transportation means and accessories       836,917       6,658,584       5,821,66         523       Aylaf alealamia Company for Importing Clothes and Shoes, a subsidiary of Elaf Al Oula Company       8,364,000       6,625,003       -1,738,99         524       Alabidae Company for the manufacture of detergents, soap and their supplies       0       6,623,840       6,623,840         525       Danat al'iibdae Company for importing maternal and child supplies       5,418,512       6,594,536       1,176,024	maternal and child supplies  14,701,975 6,  Tatra alealamiat Steel Industries Company  0 6,  Majmueat alkhalij Company for Importing Foodstuffs  5,348,521 6,  Arm tarabulus Company for importing foodstuffs, livestock and meat  14,823,067 6,  Aljirat Company for importing foodstuffs, livestock and meat  3,554,486 6,  Almasa Company for Importing Foodstuffs  5,136,657 6,  Curaji Company for Importing transportation means and accessories  836,917 6,  Aylaf alealamia Company for Importing Clothes and Shoes, a subsidiary of Elaf Al Oula Company  Alabidae Company for the manufacture of detergents, soap and their supplies  0 6,  Danat al'iibdae Company for importing maternal and child supplies  5,418,512 6,  Al-Tarabat Al-Mateen Company for Steel Industries  6,196,904 6,  Najmat alsaahil Company for importing agricultural machinery, supplies and spare parts  Shams aljazira Company for importing electronic, electrical and non-electrical devices, their spare parts and accessories  Dar aleanud allivbia Company for importing agricultural machinery, supplies, and	6,821,509	1,491,638
Majmueat alkhalij Company for Importing Foodstuffs  5,348,521 6,736,898 1,388,373  519 Arm tarabulus Company for importing foodstuffs, livestock and meat  14,823,067 6,674,213 -8,148,85  520 Aljirat Company for importing foodstuffs, livestock and meat  3,554,486 6,669,000 3,114,514  521 Almasa Company for Importing Foodstuffs  5,136,657 6,664,484 1,527,823  522 Guraji Company for importing transportation means and accessories  836,917 6,658,584 5,821,663  523 Aylaf alealamia Company for Importing Clothes and Shoes, a subsidiary of Elaf Al Oula Company  524 Alabidae Company for the manufacture of detergents, soap and their supplies  5,418,512 6,594,536 1,176,024	Majmueat alkhalij Company for Importing Foodstuffs  5,348,521 6, 519 Arm tarabulus Company for importing foodstuffs, livestock and meat  14,823,067 6, 520 Aljirat Company for importing foodstuffs, livestock and meat  3,554,486 6, 521 Almasa Company for Importing Foodstuffs  5,136,657 6, 522 Guraji Company for importing transportation means and accessories  836,917 6, 523 Aylaf alealamia Company for Importing Clothes and Shoes, a subsidiary of Elaf Al Oula Company  524 Alabidae Company for the manufacture of detergents, soap and their supplies  0 6, 525 Danat al'iibdae Company for importing maternal and child supplies  5,418,512 6, 526 Alqalea Company for manufacturing aluminum and PVC doors and windows  8,747,507 6, 527 Al-Tarabat Al-Mateen Company for Steel Industries  6,196,904 6, 528 Najmat alsaahil Company for importing agricultural machinery, supplies and spare parts  Shams aljazira Company for importing electronic, electrical and non-electrical devices, their spare parts and accessories  Dar aleanud alliybia Company for importing agricultural machinery, supplies, and	6,811,952	2,109,977
Arm tarabulus Company for importing foodstuffs, livestock and meat  14,823,067  6,674,213  -8,148,85  520  Aljirat Company for importing foodstuffs, livestock and meat  3,554,486  6,669,000  3,114,514  521  Almasa Company for Importing Foodstuffs  5,136,657  6,664,484  1,527,827  522  Guraji Company for importing transportation means and accessories  836,917  6,658,584  5,821,667  523  Aylaf alealamia Company for Importing Clothes and Shoes, a subsidiary of Elaf Al Oula Company  524  Alabidae Company for the manufacture of detergents, soap and their supplies  0  6,623,840  6,623,840  6,623,840  5,94,536  1,176,024	Arm tarabulus Company for importing foodstuffs, livestock and meat  14,823,067 6,  520 Aljirat Company for importing foodstuffs, livestock and meat  3,554,486 6,  521 Almasa Company for Importing Foodstuffs  522 Guraji Company for importing transportation means and accessories  836,917 6,  523 Aylaf alealamia Company for Importing Clothes and Shoes, a subsidiary of Elaf Al Oula Company  524 Alabidae Company for the manufacture of detergents, soap and their supplies  0 6,  525 Danat al'iibdae Company for importing maternal and child supplies  5,418,512 6,  526 Alqalea Company for manufacturing aluminum and PVC doors and windows  8,747,507 6,  527 Al-Tarabat Al-Mateen Company for Steel Industries  6,196,904 6,  528 Najmat alsaahil Company for importing agricultural machinery, supplies and spare parts  5,418,512 6,  6,772,397 6,  529 Shams aljazira Company for importing electronic, electrical and non-electrical devices, their spare parts and accessories  Dar aleanud alliybia Company for importing agricultural machinery, supplies, and	6,761,363	6,761,363
Aljirat Company for importing foodstuffs, livestock and meat  3,554,486 6,669,000 3,114,514  Almasa Company for Importing Foodstuffs 5,136,657 6,664,484 1,527,827  Guraji Company for importing transportation means and accessories 836,917 6,658,584 5,821,667  Aylaf alealamia Company for Importing Clothes and Shoes, a subsidiary of Elaf Al Oula Company 6,625,003 -1,738,99  Alabidae Company for the manufacture of detergents, soap and their supplies 0 6,623,840 6,623,840  Danat al'iibdae Company for importing maternal and child supplies 5,418,512 6,594,536 1,176,024	Aljirat Company for importing foodstuffs, livestock and meat  3,554,486 6, 521 Almasa Company for Importing Foodstuffs  522 Guraji Company for importing transportation means and accessories  836,917 6, 523 Aylaf alealamia Company for Importing Clothes and Shoes, a subsidiary of Elaf Al Oula Company  524 Alabidae Company for the manufacture of detergents, soap and their supplies  525 Danat al'iibdae Company for importing maternal and child supplies  526 Alqalea Company for manufacturing aluminum and PVC doors and windows  527 Al-Tarabat Al-Mateen Company for Steel Industries  528 Najmat alsaahil Company for importing agricultural machinery, supplies and spare parts  529 Shams aljazira Company for importing electronic, electrical and non-electrical devices, their spare parts and accessories  520 Dar aleanud alliybia Company for importing agricultural machinery, supplies, and	6,736,898	1,388,377
Almasa Company for Importing Foodstuffs  5,136,657  6,664,484  1,527,825  522 Guraji Company for importing transportation means and accessories  836,917  6,658,584  5,821,665  Aylaf alealamia Company for Importing Clothes and Shoes, a subsidiary of Elaf Al Oula Company  524 Alabidae Company for the manufacture of detergents, soap and their supplies  5,418,512  6,594,536  1,176,024	Almasa Company for Importing Foodstuffs  5,136,657 6,  522 Guraji Company for importing transportation means and accessories  836,917 6,  Aylaf alealamia Company for Importing Clothes and Shoes, a subsidiary of Elaf Al Oula Company  524 Alabidae Company for the manufacture of detergents, soap and their supplies  525 Danat al'iibdae Company for importing maternal and child supplies  526 Alqalea Company for manufacturing aluminum and PVC doors and windows  527 Al-Tarabat Al-Mateen Company for Steel Industries  528 Najmat alsaahil Company for importing agricultural machinery, supplies and spare parts  529 Shams aljazira Company for importing electronic, electrical and non-electrical devices, their spare parts and accessories  520 Dar aleanud allivbia Company for importing agricultural machinery, supplies, and	6,674,213	-8,148,854
522 Guraji Company for importing transportation means and accessories  836,917 6,658,584 5,821,665  Aylaf alealamia Company for Importing Clothes and Shoes, a subsidiary of Elaf Al Oula Company  524 Alabidae Company for the manufacture of detergents, soap and their supplies  525 Danat al'iibdae Company for importing maternal and child supplies  526 527 528 529,536 1,176,024	522 Guraji Company for importing transportation means and accessories  Aylaf alealamia Company for Importing Clothes and Shoes, a subsidiary of Elaf Al Oula Company  524 Alabidae Company for the manufacture of detergents, soap and their supplies  525 Danat al'iibdae Company for importing maternal and child supplies  526 Alqalea Company for manufacturing aluminum and PVC doors and windows  527 Al-Tarabat Al-Mateen Company for Steel Industries  528 Najmat alsaahil Company for importing agricultural machinery, supplies and spare parts  529 Shams aljazira Company for importing electronic, electrical and non-electrical devices, their spare parts and accessories  520 Dar aleanud allivbia Company for importing agricultural machinery, supplies, and	6,669,000	3,114,514
Aylaf alealamia Company for Importing Clothes and Shoes, a subsidiary of Elaf Al Oula Company  524 Alabidae Company for the manufacture of detergents, soap and their supplies  525 Danat al'iibdae Company for importing maternal and child supplies  526 527 528 529 529 529 529 529 529 529 529 529 529	Aylaf alealamia Company for Importing Clothes and Shoes, a subsidiary of Elaf Al Oula Company  524 Alabidae Company for the manufacture of detergents, soap and their supplies  525 Danat al'iibdae Company for importing maternal and child supplies  526 Alqalea Company for manufacturing aluminum and PVC doors and windows  527 Al-Tarabat Al-Mateen Company for Steel Industries  6,196,904  6,  528 Najmat alsaahil Company for importing agricultural machinery, supplies and spare parts  529 Shams aljazira Company for importing electronic, electrical and non-electrical devices, their spare parts and accessories  520 Dar aleanud alliybia Company for importing agricultural machinery, supplies, and	6,664,484	1,527,827
523       Oula Company       8,364,000       6,625,003       -1,738,99         524       Alabidae Company for the manufacture of detergents, soap and their supplies       0       6,623,840       6,623,840         525       Danat al'iibdae Company for importing maternal and child supplies       5,418,512       6,594,536       1,176,024	Oula Company  524 Alabidae Company for the manufacture of detergents, soap and their supplies  525 Danat al'iibdae Company for importing maternal and child supplies  526 Alqalea Company for manufacturing aluminum and PVC doors and windows  527 Al-Tarabat Al-Mateen Company for Steel Industries  528 Najmat alsaahil Company for importing agricultural machinery, supplies and spare parts  529 Shams aljazira Company for importing electronic, electrical and non-electrical devices, their spare parts and accessories  520 Dar aleanud alliybia Company for importing agricultural machinery, supplies, and	6,658,584	5,821,667
Danat al'iibdae Company for importing maternal and child supplies 5,418,512 6,594,536 1,176,024	Danat al'iibdae Company for importing maternal and child supplies  5,418,512  6,  526 Alqalea Company for manufacturing aluminum and PVC doors and windows  8,747,507  6,  527 Al-Tarabat Al-Mateen Company for Steel Industries  6,196,904  6,  758 Najmat alsaahil Company for importing agricultural machinery, supplies and spare parts  Shams aljazira Company for importing electronic, electrical and non-electrical devices, their spare parts and accessories  Dar aleanud alliybia Company for importing agricultural machinery, supplies, and	6,625,003	-1,738,997
	526 Alqalea Company for manufacturing aluminum and PVC doors and windows 8,747,507 6, 527 Al-Tarabat Al-Mateen Company for Steel Industries 6,196,904 6, 528 Najmat alsaahil Company for importing agricultural machinery, supplies and spare parts  529 Shams aljazira Company for importing electronic, electrical and non-electrical devices, their spare parts and accessories  520 Dar aleanud alliybia Company for importing agricultural machinery, supplies, and	6,623,840	6,623,840
526 Alqalea Company for manufacturing aluminum and PVC doors and windows 8,747,507 6,564,769 -2,182,73	527 Al-Tarabat Al-Mateen Company for Steel Industries  528 Najmat alsaahil Company for importing agricultural machinery, supplies and spare parts  529 Shams aljazira Company for importing electronic, electrical and non-electrical devices, their spare parts and accessories  529 Dar aleanud alliybia Company for importing agricultural machinery, supplies, and	6,594,536	1,176,024
	Najmat alsaahil Company for importing agricultural machinery, supplies and spare parts  Shams aljazira Company for importing electronic, electrical and non-electrical devices, their spare parts and accessories  Dar aleanud alliybia Company for importing agricultural machinery, supplies, and	6,564,769	-2,182,738
527 Al-Tarabat Al-Mateen Company for Steel Industries 6,196,904 6,521,254 324,350	parts  Shams aljazira Company for importing electronic, electrical and non-electrical devices, their spare parts and accessories  Dar aleanud alliybia Company for importing agricultural machinery, supplies, and	6,521,254	324,350
528   6,772,397   6,511,871   -260,526	devices, their spare parts and accessories  Dar aleanud alliybia Company for importing agricultural machinery, supplies, and	6,511,871	-260,526
529   0   6.511.285   6.511.285	Dar aleanud alliybia Company for importing agricultural machinery, supplies, and	6,511,285	6,511,285
Dar aleanud alliybia Company for importing agricultural machinery, supplies, and other parts  O 6,503,341 6,503,341	other parts	6,503,341	6,503,341
	531 Almutawasit Company for Feed Industry and Mills 0 6,	6,450,000	6,450,000

532	Dar Al Salam Company for Importing Raw Materials	0	6,441,120	6,441,120
533	Al-Burhan Al-Awal Company for importing raw materials	12,824,568	6,440,256	-6,384,312
534	Al Saqia Modern Water Desalination and Bottling Company	0	6,419,300	6,419,300
535	Gimat aljabal Company for Electronic and Electrical Industries	0	6,398,207	6,398,207
536	Al-Najah factory for making mesh sheets	7,793,832	6,393,735	-1,400,097
537	Al-wiqaya Company for importing medical equipment, medicines, medical preparations, and maternal and child supplies	4,612,621	6,385,954	1,773,333
538	Eahd Al-Mahabah Company for Importing Foodstuffs	7,067,355	6,367,666	-699,689
539	Almukhtar lilmawadi alghidhayiyaCompany for importing foodstuffs	0	6,355,743	6,355,743
540	Ajyad Libya First Company for importing building materials, sanitary materials and their accessories	2,571,577	6,335,668	3,764,091
541	Albina' almithaliu Company for importing electrical and non-electrical devices and materials and their spare parts	2,395,119	6,331,643	3,936,524
542	alhubub aldhahabia Company for the production of flour and its derivatives	0	6,330,000	6,330,000
543	Mateen Company for Importing Cleaning Materials	2,058,620	6,297,523	4,238,903
544	Almajal alzaakhirCompany for importing electrical and non-electrical devices and materials, their spare parts and electronic devices	5,583,932	6,263,944	680,012
545	Rabat Al Wathiq Company for Importing Foodstuffs, Livestock and Meat	4,911,331	6,255,526	1,344,195
546	Al miran Furniture Manufacturing Company	3,449,630	6,254,509	2,804,879
547	AlaitisalatFactory for Wooden Industries	1,946,905	6,250,988	4,304,083
548	Zahrat Al Yasmeen Company for importing agricultural equipment	0	6,236,743	6,236,743
549	Maraya lil'aghdhia Company for importing food, livestock and meat	2,617,298	6,229,215	3,611,917
550	Sadarat aljadida Company for Importing Foodstuffs and Fresh Fruits	3,368,197	6,186,184	2,817,987
551	Al Badia Company for the manufacture of building materials	2,566,009	6,171,912	3,605,903
552	Nabd jadid Company for importing raw materials	63,731,878	6,166,182	-57,565,696
553	Allayth aldhahabiCompany for the manufacture of cleaning materials	34,273,766	6,160,524	-28,113,242
554	Aleazur Company for importing electrical and non-electrical devices and materials and their spare parts	0	6,158,180	6,158,180
555	Sama alliybih Company for importing foodstuffs, livestock and meat	0	6,156,698	6,156,698
556	Alsaedi Company for Agricultural and Animal Production	4,488,940	6,145,287	1,656,347
557	Alraayid aldhahabia Company for importing medical equipment, medical preparations, and maternal and child supplies	0	6,143,709	6,143,709
558	Dawli Company for Importing Electrical and Household Materials	2,441,820	6,140,647	3,698,827
559	Kayan Al-Mumayaz Aluminum Industry Company	0	6,132,682	6,132,682
	·			

560	Mafaz Muturz Company for importing transportation means and accessories	4,687,650	6,117,966	1,430,316
561	Jawahir afriqia Company for importing foodstuffs, livestock and meat	1,354,451	6,117,624	4,763,173
562	Alziraeiat alduwalia Company for importing agricultural equipment and supplies	3,217,477	6,107,175	2,889,698
563	Dawli Company for Importing Medicines and Medical Equipment	13,388,140	6,062,285	-7,325,855
564	Alsamaak alakhdar Company for importing agricultural machinery, supplies and spare parts	0	6,022,450	6,022,450
565	Shamal 'afriqia Company for Soap and Cleaning Materials Manufacturing	5,187,534	6,018,105	830,571
566	Qasr Al Hamraya Company for importing foodstuffs, livestock and meat	3,581,758	6,012,650	2,430,892
567	Alnukhbat Almuta'aliqa Company for the manufacture of dairy products and its derivatives	0	5,952,000	5,952,000
568	Almaqam alfarid Company for importing raw materials	16,387,425	5,949,756	-10,437,669
569	Majmueat almarwaCompany for Mills, Feed Mills and Rice Mills	7,893,182	5,942,857	-1,950,325
570	Afaq Al-Majara Company for importing livestock and meat	3,849,344	5,918,975	2,069,631
571	Aknu Company for Importing Foodstuffs	9,629,668	5,911,290	-3,718,378
572	Aldalil alealamiu Company for Food Industries	9,270,000	5,909,500	-3,360,500
573	Suruh almutawasit Furniture Manufacturing Company	8,035,058	5,895,532	-2,139,526
574	Al-Zahra Company for importing cleaning materials and perfumes	0	5,889,264	5,889,264
575	Aleafia Company for importing medicines and medical equipment	4,917,645	5,885,809	968,164
576	Althimar mawsim company for the manufacture of agricultural equipment	0	5,859,150	5,859,150
577	Al-Tawafuq alduwlia Company for importing electrical and electronic devices and accessories	0	5,850,000	5,850,000
578	Al Sarib Company for importing agricultural machinery and its spare parts	11,289,585	5,849,667	-5,439,918
579	Luran Company for importing foodstuffs, livestock and meat	0	5,846,400	5,846,400
580	Sama Al Fakhama Company for Kitchen Manufacturing	3,443,779	5,816,308	2,372,529
581	Alzahrat alliybia Food Industries Company	2,571,565	5,813,723	3,242,158
582	Ard Al-Khairat Company for the manufacture of foodstuffs and flour	0	5,798,274	5,798,274
583	Alghayda Company for Importing Foodstuffs	9,050,885	5,791,780	-3,259,105
584	Zad Company for importing raw materials	14,052,908	5,781,980	-8,270,928
585	Gatiys Company for importing electrical and non-electrical devices and materials, their spare parts and electronic devices	4,258,719	5,763,261	1,504,542
586	Takaful Company for importing raw materials	16,208,905	5,722,474	-10,486,431
587	Gharghar Agricultural and Animal Investment Company	0	5,717,746	5,717,746
588	Wasel Company for importing electronic devices, electrical and non-electrical materials, and mobile phones	0	5,702,207	5,702,207

589	Al-Munir Company for importing cars and other parts	0	5,694,203	5,694,203
590	AlnuwranCompany for Electronic and Electrical Industries	0	5,683,975	5,683,975
591	Rahbat albaraka Company for Importing Foodstuffs	3,801,367	5,627,430	1,826,063
592	Al Mizan Al Wafi Steel Industries Company	5,817,782	5,615,700	-202,082
593	Rahbat factory for feed industry	3,682,282	5,614,000	1,931,718
594	Eutur alwadi Company for importing foodstuffs, livestock and meat	6,048,051	5,612,054	-435,997
595	Al-saaqia Company for importing foodstuffs, livestock and meat	0	5,598,619	5,598,619
596	Al'ufuq alduwalia Company	4,992,532	5,593,683	601,151
597	Rawan Al-Amal Company for importing foodstuffs, livestock and meat	0	5,564,549	5,564,549
598	Al-Mandar Al-Awal Company for the manufacture of feed and its derivatives	0	5,563,880	5,563,880
599	Al'aradi almarwiatCompany for Importing Foodstuffs	6,774,042	5,559,921	-1,214,121
600	Drop Libya dawli Plastic Industries Company	2,330,280	5,554,210	3,223,930
601	Al-Emad Company for importing medicines, equipment, medical preparations, and maternal and child supplies	1,175,717	5,544,468	4,368,751
602	Al-Jawhara Company for Importing Cleaning Materials, Limited Liability	3,342,735	5,538,519	2,195,784
603	Nafidhat alsihaCompany for importing medical equipment and supplies	0	5,515,779	5,515,779
604	Alaitihad alwataniu Company for Building Materials, Pipes and Steel Industries	9,770,752	5,504,043	-4,266,709
605	Al Dar Al Arabiya Company for importing foodstuffs, livestock and meat	0	5,502,725	5,502,725
606	Ajaweed Company for importing agricultural machinery, supplies and spare parts	1,908,750	5,478,600	3,569,850
607	Labika Food Industries Company	30,530,325	5,474,427	-25,055,898
608	Alsaahil alhadithCompany for Importing Livestock and Meat	1,520,000	5,472,024	3,952,024
609	Almikyal Company for manufacturing and assembling electronic, electrical and computer devices	12,386,954	5,464,490	-6,922,464
610	Dar Al-Yusr Food Industries Company	10,586,128	5,437,420	-5,148,708
611	Majmueat buyut aleizi Company for importing building materials and electrical sanitary materials	6,085,247	5,406,073	-679,174
612	Tabuk Company for the manufacture of electrical and electronic devices and materials	0	5,393,200	5,393,200
613	Jabal Al Nour Company for Importing Foodstuffs	361,500	5,390,596	5,029,096
614	Hiblu alealamiatShipping Agencies Company	12,933,825	5,387,416	-7,546,409
615	AlFajr Al-Jadeed Company for grinding grains, flour manufacturing, and rice mills	0	5,375,000	5,375,000
616	Alsadada Company for Agricultural and Livestock Production and Investment	0	5,361,550	5,361,550
617	Alqaleat alhaditha Company manufactures building materials, plastics and raw materials	10,086,960	5,325,100	-4,761,860

C40		42,000,470	E 220 COE	7,000,005
618	Albarakat alduwliatCompany for importing foodstuffs, livestock and meat	12,990,470	5,320,605	-7,669,865
619	Nahj Al Asimah Furniture Manufacturing Company	4,892,358	5,320,102	427,744
620	Alhilal alduwliatCompany for importing livestock and meat	3,394,751	5,316,349	1,921,598
621	Afaq liltijaratTrading Company	0	5,266,130	5,266,130
622	Al-Tameer Company for importing building materials, sanitary materials and accessories	2,429,829	5,254,347	2,824,518
623	Al-Manara Company for Equipment of Hospitals and Hotels	750,000	5,233,124	4,483,124
624	Anwar Al Asimah Company for manufacturing cardboard of all kinds	0	5,215,500	5,215,500
625	Alsadaqat aldawlia Company for importing various means of transportation and their spare parts according to category No. 7	4,076,186	5,196,174	1,119,988
626	Al Tamouh Al Arabiy Company for importing foodstuffs and fresh fruits	592,817	5,184,074	4,591,257
627	Asr Al-Baina International Company for importing building materials and accessories	0	5,169,240	5,169,240
628	Tawasul AlGhad Company for Importing Foodstuffs	3,646,893	5,166,146	1,519,253
629	Al Madina Misurata Company for the manufacture of paints, pastes and construction chemicals, affiliated with Al Madina Misurata Holding Company	4,106,911	5,159,115	1,052,204
630	AlHadatha Company for information technology services and systems installation	0	5,158,831	5,158,831
631	Sultan Contracting and Supply Company	3,724,928	5,146,115	1,421,187
632	Al'abnus Company for the manufacture of water hoses	16,803,808	5,121,331	-11,682,477
633	Sirman AlKhayr Company for the manufacture of feed and its derivatives	0	5,121,300	5,121,300
634	Al-Badil Al-Jadeed Company for importing transportation means and accessories	0	5,104,000	5,104,000
635	Tazweed Libya Company for Importing Foodstuffs	2,048,309	5,084,035	3,035,726
636	Al-Mashreqa Company for Importing Animals and Birds	141,812	5,040,374	4,898,562
637	Almuthalath Construction and Electrical Works Joint Stock Company	3,340,177	5,032,450	1,692,273
638	AlBadaa Company for importing electrical and non-electrical devices, materials, spare parts and electronic devices	0	4,982,255	4,982,255
639	Reef Company for Importing Foodstuffs	1,601,226	4,977,195	3,375,969
640	Khutut al'atlas Company for importing electrical and non-electrical devices and materials, their spare parts and electronic devices	4,415,300	4,973,700	558,400
641	AlAlam AlModi Company for importing electrical and non-electrical devices and materials and their spare parts	3,881,150	4,968,764	1,087,614
642	AlTasnim Company for Importing Foodstuffs	17,461,812	4,960,824	-12,500,988
643	AlSanda Wooden Industries Company	364,105	4,944,181	4,580,076

644	Sama AlTaqadum Company for the manufacture of doors, windows and decorations made of aluminium, PVC, wood and gypsum board	864,391	4,936,849	4,072,458
645	Almubarmij alhadith Company for importing electronic and electrical devices and accessories	0	4,931,004	4,931,004
646	Alhaql al'akhdarCompany for importing agricultural machinery, supplies and spare parts	1,327,958	4,906,121	3,578,163
647	Almaemura Company for importing and distributing agricultural machinery and supplies	0	4,900,000	4,900,000
648	Alwathiqun almutadaminun Company for importing electronic devices, their accessories and spare parts	4,612,490	4,879,998	267,508
649	Albahr almutawasit Feed Industry Company	0	4,875,000	4,875,000
650	AlArwaqa Food Industries Company	928,512	4,820,519	3,892,007
651	Jud dayim Company for Kitchen Manufacturing	3,062,922	4,785,371	1,722,449
652	Al Rawnaq Wooden Industries Factory	3,379,504	4,785,117	1,405,613
653	Aylaf almutahidat alealamia Company for importing clothing, footwear, textiles and leather goods	0	4,750,000	4,750,000
654	Shorouk Libya Company for Importing Foodstuffs	2,507,990	4,747,608	2,239,618
655	AlFayed WaraqIndustries Company	6,911,241	4,736,832	-2,174,409
656	Aeali albahr Company for importing foodstuffs, livestock and meat	0	4,708,000	4,708,000
657	Durub Al-Baidaa Company for importing agricultural machinery, supplies and spare parts	2,705,000	4,675,000	1,970,000
658	Qimat al'iibdae Company for Kitchen Manufacturing	3,264,192	4,671,652	1,407,460
659	Alqaleat alkubraaCompany for importing agricultural supplies and spare parts	2,317,595	4,658,405	2,340,810
660	AlInfaraj Food Industries Company	0	4,638,800	4,638,800
661	Anabib misrataCompany for manufacturing plastic pipes and accessories	7,173,343	4,623,193	-2,550,150
662	Zayn aldhahab Company for Contracting and Real Estate Investment	0	4,609,600	4,609,600
663	AlSanad Alawal Furniture Manufacturing Company	26,729,745	4,583,350	-22,146,395
664	Masar jadidCompany for importing transportation means and accessories	7,831,398	4,558,559	-3,272,839
665	Aleayn al'uwlaa Foodstuff Import Company	0	4,543,008	4,543,008
666	AlFardous Company for importing tractors, agricultural machinery and equipment	0	4,530,831	4,530,831
667	AlNaseem Company for importing household and electrical materials	3,441,851	4,498,489	1,056,638
668	Alsarkh alliybiuCompany for importing agricultural machinery, supplies and spare parts	0	4,498,450	4,498,450

669	AlSawaed AlSamraa Company for importing building materials, sanitary materials and accessories	6,281,981	4,483,257	-1,798,724
670	AlAwafi Company for Importing Foodstuffs	5,076,761	4,439,779	-636,982
671	Alwahat almutajadidaCompany for Importing Foodstuffs	11,364,551	4,427,997	-6,936,554
672	Alsaahil algharbiuCompany for importing agricultural machinery, supplies and spare parts	6,233,362	4,416,972	-1,816,390
673	Alhuqul al'uwlaa Company for importing agricultural machinery, supplies and spare parts	11,592,146	4,405,825	-7,186,321
674	Nasaem Libya Company for importing decorative materials, hardware, and cleaning materials	2,960,270	4,377,173	1,416,903
675	Salalaha Furniture, Doors and Windows Manufacturing Company	3,564,542	4,358,195	793,653
676	Alusturat aldhahabiatAluminum Industry Company	0	4,318,743	4,318,743
677	Jibal libia Company for importing heavy machinery and equipment, their spare parts, and factory equipment and equipment	4,233,360	4,318,214	84,854
678	Hadayek AlJibal Company for manufacturing feed and grinding grains and their derivatives	0	4,305,000	4,305,000
679	Najmat Al Majarra Company for importing livestock and meat	3,737,574	4,297,089	559,515
680	Daman aljawdat company for importing foodstuffs, livestock and meat	680,021	4,282,830	3,602,809
681	Alamir alliybiuFood Industries Company	3,658,600	4,266,985	608,385
682	AlNajm AlRife Company for importing electronic and electrical devices	0	4,262,790	4,262,790
683	Almida aljadida Company for Importing Foodstuffs	0	4,256,694	4,256,694
684	Altiqniat alduwliat Company for importing medicines and medical supplies	3,784,796	4,256,399	471,603
685	Sohol Libya Company for importing foodstuffs, livestock and meat	1,771,060	4,253,722	2,482,662
686	Oya Almutafawiqa Company for importing medical equipment	0	4,242,841	4,242,841
687	AlAndalus Company for the manufacture of feed and its derivatives	125,354	4,239,129	4,113,775
688	Alliybiat lilmaeadin Company for Steel Industries and Hangers	0	4,210,167	4,210,167
689	Sultan Al Baraka Company for Importing Foodstuffs	3,038,690	4,203,230	1,164,540
690	Jusoor Al Nahda Company for importing foodstuffs, livestock and meat	3,918,799	4,201,426	282,627
691	Jisr alkhalij Company for Importing Livestock and Meat	35,963,036	4,196,839	-31,766,197
692	Al Badia Company for Food Industries	8,864,945	4,178,115	-4,686,830
693	Alsahm aldawaliu alhadith Company for importing raw materials	0	4,154,445	4,154,445
694	Anwar Misrata Company for importing electrical and non-electrical devices and materials and their spare parts	2,461,167	4,143,536	1,682,369
695	Mayidat alkhayr banghazi Company for Food Industries and Grain Milling	5,037,000	4,140,000	-897,000

696	Libya aljadida Company for importing cars and their spare parts	0	4,122,679	4,122,679
697	AlNajma Company for the manufacture of soap and cleaning materials	4,899,084	4,122,623	-776,461
698	Zahoor Tripoli Company for importing foodstuffs, livestock and meat	0	4,108,000	4,108,000
699	AlShamala Altibiya Company Limited for importing medicines and medical equipment	3,217,783	4,067,641	849,858
700	Alalminium ealiat alkafa'a Company	0	4,060,945	4,060,945
701	Almazarie al'uwlaa Company for importing livestock and meat	4,989,397	4,058,227	-931,170
702	Sama Company for Technical and Information Technology Services	0	4,052,850	4,052,850
703	Almutahidat alearabia Company for importing medical equipment and supplies	0	4,039,660	4,039,660
704	Abu Shanab Company for Importing Foodstuffs	4,079,398	4,038,929	-40,469
705	AlWaha Company for the manufacture of paints, pastes and their supplies	2,502,395	4,013,958	1,511,563
706	Allttihad Al-Falahi Company for importing electrical materials and spare parts	1,634,089	4,009,121	2,375,032
707	Dalil ImutawasitCompany for Importing Livestock and Meat	1,039,338	3,999,385	2,960,047
708	Alatayeb Company for importing foodstuffs, livestock and meat	4,031,672	3,998,589	-33,083
709	Sama Wooden Industries Company	3,794,520	3,986,420	191,900
710	Alkhibrat aldawayiya Company for importing medicines and medical equipment	4,410,484	3,986,073	-424,411
711	Almajmueat almutahida Company for Importing Foodstuffs	3,013,931	3,985,192	971,261
712	Abu Boudbous Factory for Manufacturing Plastic Empty and Household Materials	5,335,721	3,984,673	-1,351,048
713	AlNokhba AlFariqa Company for the manufacture of cleaning materials	13,162,734	3,983,050	-9,179,684
714	AlAseel Food Industries Company	5,697,292	3,982,124	-1,715,168
715	Al Maeda Al Raqiyya Company for Importing Foodstuffs	2,165,600	3,971,388	1,805,788
716	AlRukn Al-Handasi Company for importing electrical materials	0	3,967,006	3,967,006
717	Aseel AlMuttamkin PVC Manufacturing Company	9,822,632	3,965,144	-5,857,488
718	Awnks Company for the manufacture of building materials, paints, pastes, plastics and raw materials	0	3,960,144	3,960,144
719	Kimya' Company for the manufacture of building materials, paints, plastics and raw materials	0	3,953,664	3,953,664
720	AlKof Company for Importing Foodstuffs	2,366,186	3,943,604	1,577,418
721	Alhuqul Company for Importing Foodstuffs	7,696,497	3,920,978	-3,775,519
722	AlNebras Company for importing foodstuffs, livestock and meat	3,416,643	3,906,396	489,753
723	Al Kayan Company for Printing, Paper Industries, Packaging and Advertising Industry	2,702,685	3,898,010	1,195,325
724	AlYamama Company for importing information technology and communications equipment	67,040	3,887,801	3,820,761

725	Easimat Alghad for the aluminum industry	0	3,882,909	3,882,909
726	Ard Al Khairat Coffee Industry Company	1,931,580	3,864,864	1,933,284
727	Al Tasmeem Company for importing electrical and non-electrical devices and materials and their spare parts	3,321,537	3,859,762	538,225
728	Alabraj aleimlaqat Manufacturing Company	0	3,851,941	3,851,941
729	Dilta almutahidatCompany for the manufacture of packaging materials	712,885	3,847,745	3,134,860
730	Almaraei alkhadra' Company for food industries, grain milling and rice milling	0	3,840,000	3,840,000
731	Qemat Allzdihar Company for importing maternal and child supplies	1,683,455	3,838,565	2,155,110
732	Naseem Al Bahr Misurata Food Industries Company	6,973,819	3,831,258	-3,142,561
733	Lareen Company for importing agricultural machinery, supplies and spare parts	0	3,806,480	3,806,480
734	Diwan AlHobob Company for grinding grains and rice mills	0	3,800,000	3,800,000
735	Seoul Al Khair Furniture Manufacturing Company	0	3,797,912	3,797,912
736	AlMadarar Company for importing agricultural machinery, supplies, equipment, spare parts, and irrigation and desalination systems	11,533,174	3,793,193	-7,739,981
737	Aljawdat almutaqadimat alhaditha Company for Food Industries	1,233,888	3,791,600	2,557,712
738	Misahat aleamal Company for Aluminum Industry	0	3,790,516	3,790,516
739	Alnukhbat almudiya Company for manufacturing wooden and metal furniture and accessories	0	3,784,802	3,784,802
740	Aamal Libya Grain Milling Company	0	3,783,000	3,783,000
741	Lipo Plast Company for manufacturing molds, covers and food packaging materials	1,175,375	3,771,101	2,595,726
742	Emaar factory for cutting and shaping marble	17,250,309	3,768,364	-13,481,945
743	Sikrat alealamiat Company for Importing Foodstuffs	24,079,816	3,761,145	-20,318,671
744	Alrimal almudiyat Company for importing building materials	0	3,758,323	3,758,323
745	Allstiklal Company for Importing Foodstuffs	896,700	3,718,915	2,822,215
746	AlNawafed Al-Asriya Company for the manufacture of PVC and aluminum	0	3,691,132	3,691,132
747	Talieat jadida Feed Industry Limited Liability Company	9,023,198	3,690,000	-5,333,198
748	Altawasul alfarid Company for Importing Electrical Appliances and Household Materials	0	3,689,830	3,689,830
749	AlZain dawli Company for Importing Foodstuffs	610,375	3,687,624	3,077,249
750	AlRowad Company for importing tobacco and its derivatives	0	3,675,000	3,675,000
751	Sultan AlKhair Company for Importing Foodstuffs	780,000	3,665,000	2,885,000
752	Alzayn aldawliat aljadidaCompany for importing medical supplies and equipment	3,560,172	3,646,121	85,949
753	Majmueat almarj Company for importing foodstuffs, livestock and meat	0	3,611,418	3,611,418

754	Alhabat alfidiyat aldawlia Company for importing agricultural machinery and supplies, harvesting, fertilisers, harvesting and plowing	0	3,609,530	3,609,530
755	Ruyal aldhahabia Company for importing electrical and non-electrical devices, spare parts and devices	17,875,135	3,609,500	-14,265,635
756	AlAdaraaj Alealamia Company for Building Materials Manufacturing	0	3,575,000	3,575,000
757	Nour Al Taqadum Company for Importing Foodstuffs	3,449,844	3,562,973	113,129
758	Janub almutawasit Food Development Company	6,991,084	3,543,391	-3,447,693
759	Qimat jadidaCompany for Plastic Industries	20,833,478	3,536,426	-17,297,052
760	AlMansour Company for the manufacture of asphalt and petroleum derivatives	0	3,535,432	3,535,432
761	AlRehana Food Industries Company	4,342,174	3,528,149	-814,025
762	Twitter Company for importing electronics, electrical and household materials	0	3,517,795	3,517,795
763	Alsafhat albayda'Company for Building Materials Manufacturing	0	3,502,279	3,502,279
764	Rimal Libya Company for Communications and Information Technology	2,647,579	3,489,310	841,731
765	Talia company for importing foodstuffs	2,463,045	3,483,350	1,020,305
766	AlManahil Medical Company for importing medical equipment, medicines, medical preparations, and maternal and child supplies	0	3,481,458	3,481,458
767	Lybi Specialized Medical Services Company	650,000	3,478,565	2,828,565
768	Alealamia Chemical Industries Company	1,435,486	3,472,951	2,037,465
769	Al Funun Company for Importing Books and Stationery	476,736	3,447,860	2,971,124
770	MAFCO General Contracting and Real Estate Investment Company	0	3,443,375	3,443,375
771	Sama Baghdad Foodstuff Industries Company	0	3,439,400	3,439,400
772	Almutahidat alduwliat alawlicompany for importing machinery and heavy equipment	0	3,433,500	3,433,500
773	Huqul alwatan Company for importing agricultural machines and their spare parts	8,134,852	3,390,633	-4,744,219
774	Mustaqbal wadih Company for importing maternal and child supplies	1,495,106	3,389,226	1,894,120
775	AlBurj International Company for importing transportation means and accessories	0	3,386,120	3,386,120
776	AlHazel Al-Mutamayez Company for the manufacture of sponge and mattresses is a limited liability company	2,637,540	3,380,888	743,348
777	Arzaq Al-Khair Foodstuff Industry Company	2,891,231	3,346,921	455,690
778	Naeem Beladi Company for importing foodstuffs	2,163,631	3,337,842	1,174,211
779	Altajhiz altaamucompany for building materials industry	0	3,314,440	3,314,440

780	Almuharikat alshaamila Company for importing transportation equipment and accessories	4,238,995	3,309,548	-929,447
781	Alafriqiu Company for Importing Medicines, Medical Supplies and Equipment	3,515,262	3,297,952	-217,310
782	Qalb almuhitCompany for importing foodstuffs, fruits, livestock and meat	0	3,295,401	3,295,401
783	AlTakamul AlDamen Company for importing foodstuffs, livestock and meat	0	3,290,136	3,290,136
784	Almajarat aldhahabiaCompany for Foodstuff Manufacturing and Packaging	0	3,280,000	3,280,000
785	Almarmar almuta'aliq Company for importing raw materials	0	3,221,208	3,221,208
786	Al Sadd Al Jadid Company for the manufacture of feed and its derivatives	0	3,216,460	3,216,460
787	Jisr Al Wadi Company for Drinking Water Technology and Desalination	0	3,214,830	3,214,830
788	Aqwat Al Khair Food Industries Company	0	3,205,400	3,205,400
789	Muntij alburaqCompany for the manufacture of cleaning and cosmetic materials	0	3,200,500	3,200,500
790	Aldaw' alabyad Company for importing electronics and electrical materials	0	3,200,000	3,200,000
791	Alsaaqiat almutahidaCompany for Importing Raw Materials	0	3,197,400	3,197,400
792	Tamayaz litajmie Company for assembling and manufacturing electronics, various programs, computational systems and their spare parts	17,270,788	3,193,130	-14,077,658
793	Axir Al Afia Company for importing medical equipment and maternal and child supplies	0	3,188,880	3,188,880
794	AlSaraya International Wooden Industries Company	820,020	3,171,634	2,351,614
795	Taqway Company for importing equipment, devices, medical preparations, and maternal and child supplies	4,635,913	3,166,057	-1,469,856
796	AlGhout Company for importing clothing, textiles and leather goods	625,158	3,152,817	2,527,659
797	Al Rusayl Furniture Manufacturing Company	0	3,151,792	3,151,792
798	AlWafida Company for importing transportation means and accessories	0	3,145,906	3,145,906
799	Alhabat aldhahabiat aldawliaCompany for importing agricultural machinery and supplies, crops, fertilizers, harvesting and plowing	0	3,145,860	3,145,860
800	Mas Plastic Industries Company	252,600	3,144,250	2,891,650
801	Muthalath Food Industries Company	1,205,224	3,140,296	1,935,072
802				
	AlJawhara Factory, manufacturing plastic pipes	4,821,635	3,132,041	-1,689,594
803	AlJawhara Factory, manufacturing plastic pipes Venus Alnaftia and Well Drilling Services Company	4,821,635 0	3,132,041 3,125,655	-1,689,594 3,125,655
	3 0, 1,			
	Venus Alnaftia and Well Drilling Services Company	0	3,125,655	3,125,655
804	Venus Alnaftia and Well Drilling Services Company  Almutawasit al'amthal Company for Importing Heavy Machinery and Equipment  Oslin Company for importing medical equipment, devices, preparations, and	0	3,125,655 3,108,800	3,125,655 3,108,800

808	Alliybia Express Aviation Services Company	252,088	3,073,764	2,821,676
809	Qalam AlMutamayzoon Company for importing stationery and office supplies	0	3,072,000	3,072,000
810	Alliybiat almutahida Company for Wood Products Manufacturing	2,116,291	3,070,813	954,522
811	Toyor Al Jannah Company for importing books and stationery	2,121,365	3,062,168	940,803
812	Alufuq alhadith Company for importing raw materials	0	3,060,385	3,060,385
813	AlRaed Company for Importing Sports Clothes and Shoes is a limited liability company	7,967,062	3,055,521	-4,911,541
814	Muharikat yadur Company for importing transportation means and accessories	0	3,053,330	3,053,330
815	AlMaawal Agricultural Company for importing agricultural machinery, supplies and spare parts	3,079,768	3,045,316	-34,452
816	Bin Taher Factory, manufacturing home and office furniture	0	3,005,092	3,005,092
817	Jadid Steel Industries Company	0	2,994,498	2,994,498
818	Qalaat AlMukhtar Company for importing computers and accessories	2,219,010	2,994,008	774,998
819	AlTaqadum International Company for Cleaning Materials Manufacturing	3,765,825	2,989,345	-776,480
820	AlFakherah Company for importing foodstuffs and fruits	1,225,527	2,987,717	1,762,190
821	Al Lamsa Company for importing building materials, sanitary materials and accessories	0	2,985,200	2,985,200
822	Zahrat Al-Sidr Foodstuffs Manufacturing Company	0	2,978,050	2,978,050
823	Bawaabat alquds Company for the manufacture of feed, flour and grain milling	6,485,001	2,975,000	-3,510,001
824	AlReyadah Steel Industries Company	1,954,000	2,969,647	1,015,647
825	Titan Company for importing clothes, shoes, leather goods, textiles and carpets	587,820	2,969,427	2,381,607
826	AlYarmouk Company for Importing Foodstuffs	3,464,365	2,967,411	-496,954
827	AlMimar Al-Tam Company for importing electrical appliances and materials	587,367	2,959,354	2,371,987
828	Alshaariqa Company for Importing Perfumes and Cosmetics	0	2,940,000	2,940,000
829	AlZad International Foodstuff Industry Company	1,141,375	2,933,948	1,792,573
830	Atlal Beladi Company for importing building materials	13,403,082	2,927,080	-10,476,002
831	AlQaisum Company for importing agricultural equipment and accessories	0	2,915,703	2,915,703
832	Altaqadum alwataniu Company for importing building materials, sanitary materials and accessories	327,395	2,913,754	2,586,359
833	Sabeel Cleaning Materials Manufacturing Company	0	2,908,000	2,908,000
834	AlRabie Company for the manufacture of diapers, health care supplies and organizations	2,786,797	2,903,737	116,940
835	Karm AlKhair Company for the manufacture of beverages and juices	0	2,900,000	2,900,000
	I.			

836	Mutawir alsharq al'awsatCompany for Management Consulting, Training and Qualification	1,121,100	2,893,600	1,772,500
837	Aali Sidra Building Materials Company	3,100,028	2,884,312	-215,716
838	Raboua Al Asimah PVC Manufacturing Company	18,801,014	2,880,290	-15,920,724
839	AlRateel and Partners Company for manufacturing building materials and plastic pipes	2,172,500	2,879,911	707,411
840	Ajyal almutahida Company for Importing Electronics	0	2,876,798	2,876,798
841	Al Rajas Agricultural Company for importing agricultural machinery, supplies and spare parts	4,493,119	2,872,923	-1,620,196
842	AlJawhara Industrial Company for the manufacture of aluminum and PVC	0	2,848,437	2,848,437
843	Al Ain Company for Food Industries, Water and Juice Bottling	680,578	2,842,633	2,162,055
844	Al Wafeer Foodstuff Industry Company	123,732	2,841,260	2,717,528
845	Shahad Al Madina Food Industries Company	1,476,905	2,834,779	1,357,874
846	Babil alhadithaCompany for importing clothes, textiles, shoes and leather goods	2,294,150	2,820,467	526,317
847	AlBaskel Company for Importing Electrical and Household Materials	296,069	2,817,648	2,521,579
848	Al Masar lybi Company for importing foodstuffs, livestock and meat	2,280,263	2,816,353	536,090
849	AlLaqeel Company for importing electrical and non-electrical materials and spare parts	2,306,529	2,807,728	501,199
850	Batta Company for importing electrical and non-electrical devices and materials, their spare parts and electronic devices	3,731,132	2,799,025	-932,107
851	Rama Libyan Plastic Industries Company	0	2,798,600	2,798,600
852	Healthy Food Company for Importing Foodstuffs	1,522,945	2,794,428	1,271,483
853	AlQuwairi Steel Industries Company	777,000	2,776,125	1,999,125
854	Alsayadila Company for importing medicines and medical supplies	3,241,377	2,766,251	-475,126
855	Amwaj Al Muheet Foodstuff Industry Company	3,093,325	2,763,180	-330,145
856	AlZawia Nafz Company for importing oils and car accessories	0	2,761,773	2,761,773
857	AlAfdal Company for Feed Industry	3,403,250	2,758,900	-644,350
858	Mafaza Petrochemical Industries Company	683,555	2,755,640	2,072,085
859	Arzaq Mediterranean Company for importing foodstuffs, livestock and meat	1,857,232	2,753,216	895,984
860	Trabelsi Company for importing clothes, fabrics and textiles	1,565,344	2,742,057	1,176,713
861	Allbriq Company for importing gold and precious metals	0	2,738,890	2,738,890
862	AlAwael Majmuea Company for the manufacture of home furniture	193,072	2,721,617	2,528,545
863	AlKays Plastic Industries Company	691,425	2,710,454	2,019,029
864	AlNag AlKabir Company for importing foodstuffs, livestock and meat	0	2,701,785	2,701,785

865	Alam AlAthqan Iron Manufacturing Company	4,060,000	2,700,000	-1,360,000
866	litar Amn Company for importing tires and tires	917,999	2,697,076	1,779,077
867	Ahl Al Dar Company for importing building materials	0	2,696,761	2,696,761
868	Al Ain Al Sahra Company for Importing Foodstuffs	1,632,771	2,685,997	1,053,226
869	Belhaj dawlia and Partners Company for importing electrical and non-electrical devices and materials and their spare parts	3,771,373	2,683,934	-1,087,439
870	AlZahra Company for importing medical equipment, medicines, medical preparations, and maternal and child supplies	1,478,549	2,669,099	1,190,550
871	Altiqniaat alraasikha Company for the manufacture of electrical appliances and materials	0	2,659,700	2,659,700
872	Al Fajr Company for Importing Foodstuffs	18,693,635	2,655,635	-16,038,000
873	Mutahid Insurance Joint Stock Company	4,222,639	2,646,872	-1,575,767
874	Knouf Aluminum Manufacturing Company	2,897,443	2,642,793	-254,650
875	Sayed Food Company for importing foodstuffs, livestock and meat	4,460,108	2,633,052	-1,827,056
876	Wahat Al Omar General Contracting Company	0	2,631,902	2,631,902
877	Libyana Company for importing medicines and equipment	2,486,214	2,631,487	145,273
878	Altiknulujya alealamia Company for the manufacture of paper and plastic cups	1,474,148	2,624,450	1,150,302
879	Altawasul aljadidCompany for the manufacture of doors, windows and decorations made of aluminium, PVC and wood	4,973,084	2,620,025	-2,353,059
880	Mutahid Company for Aluminum, PVC and Decoration Manufacturing	2,109,884	2,610,831	500,947
881	Agar AlShifa Company for importing medicines and medical equipment	3,893,125	2,609,073	-1,284,052
882	Visa Libya Company for importing generators, electrical and non-electrical devices and equipment	0	2,594,390	2,594,390
883	AlMawashi Alealamia Company for importing foodstuffs, livestock and meat	0	2,593,136	2,593,136
884	Alburj al'awsat Company for importing transportation means and accessories	2,978,689	2,572,718	-405,971
885	AlEithar AlDameen Company for importing foodstuffs, livestock and meat	613,418	2,572,481	1,959,063
886	Sila Foodstuff Industry Company	0	2,570,001	2,570,001
887	Alaitisalat almutakamila Company for Importing Building Materials	1,516,232	2,567,578	1,051,346
888	AlYaqeen AlKhadraa Company for importing agricultural machinery, supplies and spare parts	5,549,325	2,567,385	-2,981,940
889	Alealamiat lilmabani AljahizaCompany	1,262,499	2,567,344	1,304,845
890	Nour AlKanari Company for egg hatching, breeding and poultry production	0	2,553,947	2,553,947
891	Hittin Alealamiat Company for importing raw materials	5,297,200	2,549,000	-2,748,200
892	Wadi Bannour Food Industries Company	0	2,546,000	2,546,000

893	Durub Al Rakhaa Company for importing food supplies	675,755	2,499,648	1,823,893
894	Afif Company for Importing Foodstuffs	0	2,494,933	2,494,933
895	Dorsaf Company for importing building materials, sanitary materials and accessories	2,097,500	2,467,000	369,500
896	Alealamiat Company for the manufacture of sweets and foodstuffs	665,707	2,464,404	1,798,697
897	Alsuqur alwaeida Company for importing foodstuffs, fresh fruits, livestock and meat	0	2,461,600	2,461,600
898	TajAayaran Company	778,377	2,436,364	1,657,987
899	Delta Al Khair Company for importing building materials, sanitary materials and accessories	9,404,064	2,428,002	-6,976,062
900	Mazarie alkhayrat Company for Fodder Manufacturing and Grinding	9,592,500	2,411,700	-7,180,800
901	Majmueat al'anaqat alealamia Company for the manufacture of clothing, fabrics and textiles	0	2,407,100	2,407,100
902	Sahu liltiqnia Company for importing stationery and tools	1,374,091	2,380,619	1,006,528
903	Al Kail Al Wafi Company for importing foodstuffs, livestock and meat	508,000	2,360,344	1,852,344
904	Dana Metal Furniture Manufacturing Factory	2,826,321	2,352,207	-474,114
905	AlSalwa Company for Food Industries, Water Technology, and Plastic Moldings Manufacturing	1,077,633	2,347,738	1,270,105
906	AlTarabut Company for the manufacture of doors, windows and geometric shapes	0	2,346,252	2,346,252
907	AlRibyan Al-Ithali Company for importing raw materials, factory operating equipment and supplies	11,765,143	2,334,020	-9,431,123
908	Al Qalea Company for Importing Agricultural Supplies, a joint stock company	1,296,016	2,329,630	1,033,614
909	Panorama Almutawasit Mills and Feed Company	0	2,328,000	2,328,000
910	Bait Alkurn Paper Industries Company	2,502,947	2,317,054	-185,893
911	AlSarai Factory for manufacturing aluminum doors and windows	731,468	2,312,722	1,581,254
912	AlJoud Aldawlia Company for Building Materials Manufacturing	4,201,181	2,300,523	-1,900,658
913	Granada Aldawlia Company for importing foodstuffs, livestock and meat	22,451,525	2,296,185	-20,155,340
914	AlSalsal Company for importing foodstuffs and fresh fruits	1,246,235	2,282,325	1,036,090
915	AlAnhar Company for importing electrical and non-electrical devices and materials, their spare parts, electronic devices, etc	0	2,271,028	2,271,028
916	Qarza Company for importing food supplies and fresh fruits	5,468,211	2,266,898	-3,201,313
917	Elaf Aldawlia Company is the first to import clothing, textiles and leather goods	200,000	2,250,000	2,050,000
918	Hatayn Company for importing transportation means and accessories	0	2,243,975	2,243,975

919	Alliybia Mlmutawasit Company for importing medicines and medical preparations	0	2,236,727	2,236,727
920	Abwruyla Factory for Manufacturing Plastic Household Items	2,189,799	2,228,083	38,284
921	Alealamia Factory for Tile Manufacturing	1,376,550	2,222,566	846,016
922	AlSandan AlMutaliq Company for the manufacture of foodstuffs and soft drinks	0	2,208,740	2,208,740
923	Al Masa Aldawlia Company for importing medical equipment, medicines, medical preparations, and maternal and child supplies	57,940	2,199,320	2,141,380
924	Sultan Plastic Industries Company	2,315,730	2,190,229	-125,501
925	AlMushafir International Company for Information Technology and Protection Systems	0	2,185,310	2,185,310
926	Eulum alahya' Company for Medical and Laboratory Services Shareholding	260,472	2,184,486	1,924,014
927	AlEjmaa Company for importing household and electrical materials	2,994,665	2,181,295	-813,370
928	Bashaer AlZahraa Company for the manufacture of foodstuffs and soft drinks	0	2,181,150	2,181,150
929	Hadayiq Almutawasit Company for the manufacture of fodder, mills and rice mills	0	2,180,564	2,180,564
930	Almajmueat almutahida Company for the assembly and manufacture of electronic and electrical devices	0	2,180,348	2,180,348
931	Jadid company for importing raw materials	471,221	2,174,529	1,703,308
932	Maida AlRahman Company for importing foodstuffs	2,278,480	2,165,215	-113,265
933	Dar AlJoud Company for the manufacture of cardboard, bags and paper envelopes	1,476,004	2,145,994	669,990
934	AlNamaa Al-Falahi Company for importing agricultural materials, supplies and spare parts	594,139	2,140,649	1,546,510
935	Qurtubat 'awalanCompany for PVC and Aluminum Manufacturing	0	2,131,420	2,131,420
936	AlBustan Al-Mazhar Company for importing foodstuffs, livestock and meat	0	2,122,361	2,122,361
937	Taeam altaaj aldhahabii Company for importing food, livestock and meat	0	2,119,932	2,119,932
938	AlAsas AlRaqi Al-Jadeed Company for importing building materials, sanitary materials and their accessories	0	2,118,500	2,118,500
939	AlYusr AlAfdal Company for importing foodstuffs, livestock and meat	8,050,406	2,105,427	-5,944,979
940	Majmueat almutawirin Company for Aluminum PVC Manufacturing	0	2,102,556	2,102,556
941	AlBareeq Dawli Company for importing industrial raw materials	0	2,100,000	2,100,000
942	AlHaram Company for the manufacture of paint and metal plastic containers	2,391,064	2,090,829	-300,235
943	AlBashaer Company for Importing Electrical Materials	1,660,898	2,089,951	429,053
944	BurniqTayaran Company	0	2,088,257	2,088,257
945	Nukhba Company for Industrial Investment and Packaging Materials Manufacturing	330,480	2,085,707	1,755,227

946	Majmueat almurshid Company for Importing Transportation Means and Accessories Limited	1,372,358	2,075,997	703,639
947	Ras Al Magen Factory for manufacturing doors, windows and geometric shapes from aluminum and PVC	0	2,075,585	2,075,585
948	Arwad Company for importing automobile oils and greases	1,372,003	2,071,338	699,335
949	Dalil al'amakin Company for importing electrical and non-electrical devices and materials, their spare parts and electronic devices	306,120	2,068,113	1,761,993
950	AlRateel Factory for Plastic Pipes Manufacturing	0	2,067,125	2,067,125
951	Sadeem Aldawlia Company for importing foodstuffs, livestock and meat	1,359,833	2,059,355	699,522
952	Alearabiat almutahida Company for Cleaning Materials Manufacturing	13,619,640	2,054,535	-11,565,105
953	Altiqniaat Aleilmiat Almutaqadima Company for importing scientific devices, laboratories and equipment	2,642,915	2,052,748	-590,167
954	AlShifa Company for importing medicines and medical equipment	75,520	2,052,472	1,976,952
955	AlQalam Company for installation, maintenance and development of all types of systems	310,000	2,047,600	1,737,600
956	AlMuhit Company for importing electrical and non-electrical devices and materials and their spare parts	648,285	2,037,618	1,389,333
957	AlGhad Company for the assembly and manufacture of electronics, various software and their spare parts	0	2,033,118	2,033,118
958	Eitr alharamayn Company for importing foodstuffs and fresh fruits	2,478,320	2,030,422	-447,898
959	AlBareeq International Company for the manufacture of electronic and electrical devices	0	2,015,000	2,015,000
960	Aldawliat alawli is the first to import electronic, electrical and non-electrical devices and accessories	0	2,015,000	2,015,000
961	AlWahaj Company for importing foodstuffs, livestock and meat	0	2,012,678	2,012,678
962	AlTaj AlMumayaz Company for Food Industries and Grain Milling	5,450,179	2,011,192	-3,438,987
963	Afia Food Industries Company	0	2,002,000	2,002,000
964	Hawd alniylCompany for the manufacture of feed, mills and rice mills	1,990,645	2,000,488	9,843
965	AlLaith AlOula Company for importing agricultural machinery, supplies and spare parts	0	1,997,150	1,997,150
966	AlBarq AlSata ealami Company for the manufacture of building materials, sanitary materials and their accessories	7,365,765	1,992,900	-5,372,865
967	Rukn aldhahab Company for importing jewellery, precious stones and precious metals	0	1,992,385	1,992,385

968	Alghayran Aljadida Furniture Import Company	2,590,194	1,990,456	-599,738
969	Alkunuz Aldhahabia Company for grinding flour and its derivatives	0	1,989,000	1,989,000
970	Libya AlTaqadum Company for importing medicines and medical equipment	0	1,985,500	1,985,500
971	Alnasij aldawliu Company for the manufacture of carpets and rugs	9,674,840	1,979,214	-7,695,626
972	AlMarbi Company for manufacturing and grinding feed and its derivatives	2,630,000	1,969,500	-660,500
973	Barqa Libya Holding Company	0	1,968,005	1,968,005
974	Kona Company for Importing Foodstuffs	238,081	1,965,585	1,727,504
975	Shams Al Zahraa Food Import Company	4,301,680	1,965,569	-2,336,111
976	AlFounder Company for Importing Electrical Appliances, Materials and Spare Parts Ltd	5,089,265	1,962,956	-3,126,309
977	AlRisha AlBayda Company for Animal and Poultry Investment	0	1,960,000	1,960,000
978	Manara Wazen Company for Food and Beverage Industry	17,797,001	1,954,001	-15,843,000
979	Dar AlTijara Company for importing foodstuffs, livestock and meat	679,998	1,947,209	1,267,211
980	AlOmran Company for the manufacture of iron in all its types and shapes	1,825,504	1,941,069	115,565
981	Al Safar Company for importing agricultural machinery, supplies and spare parts	5,394,200	1,938,350	-3,455,850
982	AlDaniya Al-Kubra Company for importing household and electrical materials	14,747,634	1,937,274	-12,810,360
983	AlTariq Company for importing agricultural supplies	460,000	1,933,403	1,473,403
984	Atlas Company for importing electronic, electrical and household appliances	0	1,930,739	1,930,739
985	Modern Vision Company for importing household materials, appliances, electrical and non-electrical materials and spare parts	1,017,280	1,922,265	904,985
986	Al Harith Company for importing agricultural machinery, supplies and spare parts	0	1,917,825	1,917,825
987	Kayan International Company for Information Technology, Communications Systems, Systems and Technical Consultations	872,276	1,912,000	1,039,724
988	Sons Factory in Al-Hajj for manufacturing aluminum and PVC doors and windows	2,935,238	1,906,847	-1,028,391
989	Jabal AlAuras International Company for Building Materials Manufacturing	10,300,309	1,900,542	-8,399,767
990	Almuhit alliybiu Company for importing building materials, sanitary materials and accessories	0	1,898,546	1,898,546
991	AlShehab Company for Importing Foodstuffs	33,586,277	1,884,078	-31,702,199
992	Jusoor Al Hayat Company for Agricultural and Livestock Development and Investment	0	1,881,181	1,881,181
993	LifeFarma Company for importing medical equipment	0	1,878,100	1,878,100
994	AlBurhan Alealamia Company for Importing Foodstuffs, Livestock and Meat, Limited Liability Company	2,520,117	1,877,208	-642,909
995	Qemat Al Sahab Feed Industry Company	7,731,655	1,869,700	-5,861,955
	I .			

996	AlEjtihad Company for importing electrical and non-electrical appliances and their spare parts	0	1,868,751	1,868,751
997	Najmat Al Sahel Company for the manufacture of agricultural and plastic equipment and supplies and corrugated sheet	4,400,676	1,863,019	-2,537,657
998	Aldawliat almutamayiza Company for Importing Transportation Means and Accessories	0	1,857,500	1,857,500
999	Akam Company for importing medical equipment and maternal and child supplies	0	1,850,761	1,850,761
1000	Thammara Food Industries Company	0	1,839,850	1,839,850
1001	Aljil alqadim Company for importing medicines and medical equipment	1,220,129	1,830,259	610,130
1002	AlAbanos Furniture Manufacturing Company	0	1,830,088	1,830,088
1003	Alfikrat alhaditha Company for Importing Foodstuffs	2,496,694	1,828,521	-668,173
1004	Sahel AlFadil Abu Omar Company for importing agricultural machinery, supplies and spare parts	0	1,822,659	1,822,659
1005	Thamarat Al Khair Company for importing food supplies, livestock and meat	424,000	1,816,302	1,392,302
1006	AlRawas Modern Company for Manufacturing Building Materials	468,848	1,805,934	1,337,086
1007	Aliatihad lil'iilikturuniaat Company for importing electronic and electrical devices	365,740	1,804,775	1,439,035
1008	AlWisal Hadith Food Industries Company	0	1,800,000	1,800,000
1009	Bir Lias Company for importing agricultural machinery, supplies and spare parts	2,648,325	1,799,009	-849,316
1010	Ajhahdath AlmuharikatCompany for importing various means of transportation and their spare parts	2,909,940	1,797,400	-1,112,540
1011	Altatwir alhandasiu Company for Trailer Manufacturing	302,113	1,794,972	1,492,859
1012	Almazraeat aldawalia Company for Importing Foodstuffs	128,951,950	1,783,600	-127,168,350
1013	Allamaean alfidiyu Company for importing electrical and non-electrical devices and materials and their spare parts	0	1,761,750	1,761,750
1014	Qasr malakiun Company for importing medical equipment, medicines, medical preparations, and maternal and child supplies	910,363	1,760,843	850,480
1015	AlMandir Tibiyun Company for importing medical equipment	0	1,737,000	1,737,000
1016	dawajin Libya Company for raising, packing and marketing poultry	634,885	1,736,030	1,101,145
1017	AlOmran Al-Baher Company for importing building materials, sanitary materials and accessories	1,741,696	1,734,651	-7,045
1018	Mateen Company for importing maternal and child supplies	0	1,732,780	1,732,780
1019	Jusoor Trading Company for importing food supplies and live animals	330,903	1,722,173	1,391,270

1020	AlTamayoz Al-Arabi Company for importing building materials, sanitary materials and their accessories	976,168	1,716,706	740,538
1021	AlWessam Health Company for importing medical equipment	8,293,549	1,713,104	-6,580,445
1022	Aramex Libya Courier Services Company	0	1,705,274	1,705,274
1023	AlEmkiyat Company for importing electrical and non-electrical devices and materials, their spare parts and electronic devices	1,123,575	1,704,935	581,360
1024	Shams Al Khaleej Golden Company for importing foodstuffs, livestock and meat	0	1,702,801	1,702,801
1025	Al Wahad Company for Importing Medical Equipment	8,784,111	1,702,648	-7,081,463
1026	Arbaeat atijahat Company for Importing Medical Equipment	12,360,506	1,683,357	-10,677,149
1027	Habat fidiya Company for importing agricultural machinery, supplies and spare parts	0	1,675,000	1,675,000
1028	Nepal Company for Importing Transportation Means and Accessories	0	1,673,207	1,673,207
1029	Alruwyat AlmustaqbaliaCompany for Importing Foodstuffs	3,326,123	1,672,320	-1,653,803
1030	Matale Al Fajr Company for importing medicines, medical preparations, and maternal and child supplies	728,494	1,667,943	939,449
1031	Alzaytunat Alkhadra' Company for importing agricultural machinery, supplies and spare parts	628,836	1,664,843	1,036,007
1032	Rahma Libya for manufacturing agricultural machinery, equipment and supplies, assembling and installing electrical generators	1,422,816	1,658,658	235,842
1033	AlRagheed International Company for importing foodstuffs, fruits and vegetables	3,295,194	1,654,629	-1,640,565
1034	Abawal bina' fakhircompany for manufacturing building materials	6,223,470	1,650,750	-4,572,720
1035	Aawal muatin libiinCompany for Wooden Industries and Furniture Manufacturing of all kinds	59,040	1,647,898	1,588,858
1036	That AlRimal Company for Importing Foodstuffs	1,163,744	1,645,557	481,813
1037	Baraem AlZahraa Company for importing agricultural materials, machinery, supplies and spare parts	10,886,706	1,644,989	-9,241,717
1038	Alqaleat alhaditha Company for Importing Foodstuffs	1,048,683	1,639,205	590,522
1039	AlBatnan Company for Importing Veterinary Medicines	965,505	1,635,481	669,976
1040	AlBayader Al-Khadra Company for importing various means of transportation and their accessories	489,893	1,634,557	1,144,664
1041	Drops of Health Company for importing medical equipment	25,348,420	1,631,224	-23,717,196
1042	AlSanabel Al-Khadraa Company for Iron and Corrugated Steel Industries	3,700,297	1,630,380	-2,069,917
1043	AlRadwan Company for Importing Medicines	977,902	1,628,099	650,197
1044	AlBasha Company for importing foodstuffs, livestock and meat	0	1,615,785	1,615,785

1045	AlMorouj Kitchen Manufacturing Company	0	1,615,349	1,615,349
1046	AlZahaa Company for Importing Foodstuffs	0	1,615,188	1,615,188
1047	AlQafila Insurance Joint Stock Company	0	1,604,557	1,604,557
1048	Al'aezamiat Alduwlia Company for Importing Livestock and Meat	1,899,067	1,604,503	-294,564
1049	AlAhram libianCompany for PVC Manufacturing	0	1,600,122	1,600,122
1050	eayilat Mithalia Food Industries Company	1,470,542	1,599,321	128,779
1051	Akakus Al Janoub Company for Importing Medical Equipment	20,747,904	1,596,372	-19,151,532
1052	Almusabaqat Alziraeia Company for importing agricultural machinery, supplies and spare parts	4,473,418	1,593,790	-2,879,628
1053	Manara Shahat Aluminum Factory	455,768	1,590,785	1,135,017
1054	AlnarjisAlealamaaCompany for importing maternal and child supplies	6,733,518	1,583,551	-5,149,967
1055	Quwat AlFulad Company for manufacturing hangars, prefabricated houses, and metal forming	1,465,300	1,580,810	115,510
1056	Libya lisinaeatAlmaeadin almutamayiza and Forming Company	0	1,575,368	1,575,368
1057	AlJawhara Feed Industry Company	4,300,560	1,575,000	-2,725,560
1058	Kawadir Mutajadida Company for the manufacture of kitchens	0	1,572,315	1,572,315
1059	AlSabil AlMasoma Company for importing agricultural machinery and its spare parts	0	1,569,404	1,569,404
1060	Eitr alsharq Company for importing cleaning materials	1,687,548	1,565,654	-121,894
1061	AlDakka AlAmna Company for importing transportation means and accessories	1,692,892	1,562,609	-130,283
1062	AlEttijahat Company for Mills and Feed	0	1,553,393	1,553,393
1063	Almusahamat Alliybiat Alturkiat lilwaraq waltibaeaCompany	0	1,553,365	1,553,365
1064	Rand Food Industries Company	88,514	1,546,367	1,457,853
1065	AlTajdid Company for the manufacture of PVC	0	1,544,358	1,544,358
1066	AlKhair AlRafi Company for Kitchen and Furniture Manufacturing	0	1,529,034	1,529,034
1067	Fares Alshabakat and Information Technology Company	99,959	1,528,225	1,428,266
1068	Wikalat alshahn kafalus Company	937,821	1,526,095	588,274
1069	Ajyal Food Industries Company	4,131,065	1,520,000	-2,611,065
1070	Fares Mumayaz Company for importing equipment, medicines, medical preparations, and maternal and child supplies	0	1,518,700	1,518,700
1071	AlMansour Company for the manufacture of baby diapers	1,809,868	1,513,415	-296,453
1072	Attar AlWard Company for Chemicals and Cleaning Materials Industries	834,103	1,510,844	676,741
1073	AlMaham Company for Importing Foodstuffs	585,532	1,506,977	921,445
1074	Darb Al Safia Company for importing medical equipment	10,816,231	1,502,431	-9,313,800

1075	Kastmouni Wooden Industries Company	0	1,500,700	1,500,700
1076	Al Buhaira Company for Importing Cleaning Materials	940,324	1,491,375	551,051
1077	AlManhal Company for importing medicines, medical preparations, and maternal and child supplies	2,876,018	1,485,918	-1,390,100
1078	Shati Alnakhil Lilsinaeat AlhadidiaCompany	0	1,482,750	1,482,750
1079	Essam and Partners Coffee Manufacturing Company	1,307,873	1,480,378	172,505
1080	Altanmia Company for importing petroleum machinery and equipment	904,459	1,478,907	574,448
1081	Marhaba Company for Importing Foodstuffs	1,733,902	1,477,801	-256,101
1082	AlrifaqAljadu Company for importing agricultural machinery, supplies and spare parts	0	1,476,004	1,476,004
1083	AlKhaleej AlZahir Foodstuff Industry Company	6,642,722	1,472,411	-5,170,311
1084	Burniq Company for Technical and Information Technology Services	0	1,471,407	1,471,407
1085	Jisr Al Thahab Majmuea Company for General Contracting and Real Estate Investment	2,598,924	1,470,000	-1,128,924
1086	AlSaba AlKhadraa Company imports agricultural supplies and machinery	1,337,500	1,465,000	127,500
1087	Lathron Company for the manufacture of cosmetics and household chemicals	0	1,463,042	1,463,042
1088	AlRemas Medical Company for importing medical equipment	0	1,456,005	1,456,005
1089	AlDiaa Aldawlia Company is the first to import electrical and non-electrical devices, materials, spare parts and machinery	0	1,451,246	1,451,246
1090	Andra Company for manufacturing cleaning materials	1,259,297	1,449,455	190,158
1091	AlKawthar Company for importing cleaning materials, decorative materials, and hardware	1,018,980	1,443,890	424,910
1092	Marjan Al Bahr Company for importing frozen fish, livestock and meat	1,252,344	1,442,064	189,720
1093	Almajmueata lliybia Company for importing air conditioning and heating systems	839,720	1,442,034	602,314
1094	Souq AlKhamis Company for Feed Industry	99,900	1,441,390	1,341,490
1095	Alzahrat Albariya Company for importing agricultural materials, machinery, supplies and spare parts	5,527,054	1,436,726	-4,090,328
1096	That AlBuruj Aluminum Manufacturing Company	0	1,430,134	1,430,134
1097	Alkhiam Litasnie AlPVC Company	0	1,429,758	1,429,758
1098	AlRimal Company for importing foodstuffs, livestock and meat	0	1,419,898	1,419,898
1099	Mafakhrat Al Ard Company for importing transportation means and accessories	1,727,096	1,418,730	-308,366
1100	AlruwyatAlealamiat Al'uwlaacompany for the manufacture of agricultural and iron equipment	0	1,416,472	1,416,472

1102	Orwach Company for importing gave their space parts sile and grosses	2 220 140	1 206 662	022.406
1102	Qarnab Company for importing cars, their spare parts, oils and greases	2,330,148	1,396,662	-933,486
1103	Sinaeat Aldihanat Alkhasat bi factory	3,446,463	1,396,575	-2,049,888
1104	Beyout Al Ezz Company for Building Materials Manufacturing	1,603,345	1,394,633	-208,712
1105	AlBonyan AlAali Company for the manufacture of steel, aluminum and PVC doors and windows	1,028,013	1,394,390	366,377
1106	AlTahadin Company for importing books and stationery	1,510,417	1,387,097	-123,320
1107	AlSunbula AlFariqa Company for Importing Foodstuffs	218,250	1,381,799	1,163,549
1108	Alaykunat Aljadida Company for Importing the Manufacture of Mobile Hooks and Boots	115,500	1,377,386	1,261,886
1109	Alkuhuf Aljabalia Company for Building Materials Manufacturing	0	1,375,000	1,375,000
1110	Nour Trabes Company for the manufacture of doors, windows, aluminum, PVC and accessories	1,160,788	1,373,062	212,274
1111	Almazraeat Aldhahabia Company for Agricultural and Animal Investment and Production	0	1,357,345	1,357,345
1112	Alnahdat Alliybia Company for the manufacture of cardboard and paper products	25,028	1,354,452	1,329,424
1113	KrutshiCompany for Aluminum and PVC Manufacturing	925,397	1,350,413	425,016
1114	Nour Allstaqama Company for importing medicines, preparations, medical equipment, and maternal and child supplies	576,320	1,336,772	760,452
1115	Altadawl Lilwisatat Almaliaand Electronic Brokerage Company	109,058	1,335,775	1,226,717
1116	Al Majdoub Factory for Cutting and Shaping Marble	142,665	1,333,040	1,190,375
1117	AlReem Company for importing medicines and medical equipment	307,552	1,331,193	1,023,641
1118	Libya Alealamia Company for the manufacture of aluminum and PVC doors and windows	2,281,820	1,327,264	-954,556
1119	Jawharat Ourika Company for importing foodstuffs, livestock and meat	0	1,322,031	1,322,031
1120	AlShamala AlOula Company for importing medical equipment, medical preparations, and maternal and child supplies	205,771	1,313,958	1,108,187
1121	Alnasr Aldhahabiu Almutajadid Company for importing electrical and household materials	1,311,835	1,311,218	-617
1122	Burj Jadid Food Company for importing food items, livestock and meat	0	1,311,174	1,311,174
1123	Seoul Steel Industries Factory	2,100,469	1,300,557	-799,912
1124	Shamal 'Afriqia Company for the manufacture of all kinds of precious metals	0	1,287,784	1,287,784
1125	A factory in AlHajj for manufacturing mats and accessories made of plastic and aluminium	3,603,935	1,285,156	-2,318,779

1126	Rabie Libya AlZahir Company for importing transportation means and accessories	0	1,283,040	1,283,040
1127	Amjad Al Thani Factory for Cleaning Materials Industry	1,238,727	1,277,220	38,493
1128	Al Sahm Al Lamaa Company for importing building materials and sanitary materials	1,606,780	1,263,095	-343,685
1129	Asdiqa Company for preparing and assembling engines, trucks and trailers	1,231,740	1,256,945	25,205
1130	Fayoumi Feed Industry and Grain Milling Company	1,083,550	1,253,411	169,861
1131	Danube Company for Importing Foodstuffs	587,135	1,253,070	665,935
1132	Jyid Benghazi Company for Importing Foodstuffs	841,690	1,246,608	404,918
1133	Badia Al Sahara Company for importing transportation means and accessories	0	1,244,996	1,244,996
1134	AlZawia Naft Company for mixing and bottling mineral oils	10,203,203	1,241,194	-8,962,009
1135	Across the World Company for Importing Building Materials	406,904	1,239,739	832,835
1136	Alazya' libia Company for clothing, haberdashery and leather goods	457,272	1,238,686	781,414
1137	Azad Equipment Import Company	21,908,353	1,238,422	-20,669,931
1138	Abwab Al Fath Company for importing stationery and office supplies	594,540	1,235,673	641,133
1139	Verona Company for importing foodstuffs, livestock and meat	1,408,948	1,231,242	-177,706
1140	Afaq Al Tatweer Company for Aluminum and PVC Manufacturing	1,030,668	1,229,691	199,023
1141	AlMasdar AlAkeed Company for importing foodstuffs, livestock and meat	0	1,229,575	1,229,575
1142	Dar Al Khebra Company for importing cars and their spare parts	986,041	1,218,497	232,456
1143	Majmueat Alamil Altibiya Company for importing medicines and medical equipment	90,439	1,215,876	1,125,437
1144	Alfan Company for importing electrical materials, equipment and supplies	0	1,206,800	1,206,800
1145	Shams Al Badiyah Paint Industry Company	0	1,204,731	1,204,731
1146	Asr AlIntilaqah Company for Paper and Cardboard Industries	0	1,201,349	1,201,349
1147	Al Jadwa Alealamia Company for importing clothing, textiles and leather goods is a limited liability company	830,275	1,196,529	366,254
1148	Gama Libya Company for importing and distributing electrical equipment and its spare parts	3,237,956	1,190,231	-2,047,725
1149	Arzaq Al Watan Company for importing foodstuffs, fruits, livestock and meat	0	1,182,401	1,182,401
1150	Almajmueat Alduwalia Company for Importing Medical Equipment	0	1,179,250	1,179,250
1151	Condor Libya Company for importing electrical and non-electrical appliances, their spare parts, electronic devices and salt	317,589	1,176,885	859,296
1152	Wadi Arm Alduwalia Company for importing cars and their spare parts	745,522	1,173,766	428,244
1153	Misurata Factory for Plastic Pipes Manufacturing	3,153,815	1,173,500	-1,980,315

1154	Alkhubara' AlfaniyiynCompany for importing communications and computer	340,990	1,164,998	824,008
	equipment	·		·
1155	Apollonia Fiarma Company for importing medicines and maternal and child supplies	0	1,157,650	1,157,650
1156	Sorouh Libya Company for importing foodstuffs, livestock and meat	0	1,157,100	1,157,100
1157	Aldawliat Al'uwlaa Food Industries Company	1,806,271	1,155,388	-650,883
1158	Al Badil Tibiyun Company for importing medicines and medical equipment	5,061,750	1,155,368	-3,906,382
1159	Sheba Company for Importing Foodstuffs	0	1,152,880	1,152,880
1160	Rabei AlDarb Company for importing transportation means and accessories	1,495,350	1,151,683	-343,667
1161	Alkawkab Aldhahabiu Company for importing electronic devices, their accessories and spare parts	483,600	1,143,718	660,118
1162	AlKof Company for the manufacture of all kinds of furniture	689,959	1,143,179	453,220
1163	AlAzima Company for Importing Foodstuffs, a joint-stock company	1,375,723	1,130,693	-245,030
1164	AlDafniyah Factory for manufacturing drip irrigation hoses	0	1,130,666	1,130,666
1165	AlFath Company for Importing Agricultural Supplies	0	1,130,594	1,130,594
1166	Eabr Alealam Company	558,900	1,125,815	566,915
1167	Nuqtat Alaitisal Alraqamia Company for Informatics and Technology	1,080,000	1,125,000	45,000
1168	Majmueat Alkhalij Company for Building Materials and Clinker Grinding	600,000	1,109,366	509,366
1169	Factory Masnae Yubqi Al'amal Lilsinaeat alhandasiat wasahb al'aslak	0	1,102,768	1,102,768
1170	Qartaj Alduwlia Company for Importing Foodstuffs	775,960	1,094,418	318,458
1171	AlKahf Company for importing foodstuffs, livestock and meat	1,278,289	1,093,979	-184,310
1172	Tadawul Electronic Technology Joint Stock Company	318,270	1,092,728	774,458
1173	Altaem Al'akhir Company for importing foodstuffs, fruits and vegetables	0	1,092,533	1,092,533
1174	Ruh Libia Company for importing medicines, equipment, medical preparations, and maternal and child supplies	374,241	1,092,209	717,968
1175	Mija sburt Company for importing clothes and shoes	3,334,579	1,090,911	-2,243,668
1176	Beit AlEzz Company for importing electronic devices	1,269,300	1,085,160	-184,140
1177	alsaanieun Almutamayizun Company for Foodstuffs Manufacturing	6,177,250	1,085,050	-5,092,200
1178	AlNahda National Company for importing transportation means and accessories	1,811,052	1,082,861	-728,191
1179	AlAyadi Company for Building Materials Manufacturing	389,769	1,081,521	691,752
1180	Alwathiqat Al'aslia company for importing means of transportation and their accessories	0	1,079,672	1,079,672
1181	AlTabadal Company for importing means of transportation and equipping workshops	2,735,051	1,078,814	-1,656,237

1182	Almawarid Almutahida Company for Importing Foodstuffs	226,576	1,078,003	851,427
1183	Al Sharq Company for importing electrical and non-electrical appliances and materials and their spare parts	901,755	1,072,896	171,141
1184	AlSata Company for importing transportation means and accessories	1,100,719	1,065,039	-35,680
1185	AlDafniyah Modern Steel Industries Company	0	1,061,840	1,061,840
1186	Alshams Alsaatie Company	2,400,000	1,060,000	-1,340,000
1187	Altanmia Company for Plastic Pipes Manufacturing	442,515	1,056,449	613,934
1188	Alruwyat Alduwliat Lildihanat walmueajinCompany	0	1,050,861	1,050,861
1189	Najm Aldiya' lilsinaeat alwaraqia Company	835,000	1,050,000	215,000
1190	Najma Al Diyaa Company for importing food supplies	490,103	1,050,000	559,897
1191	Fare Tayaran Albahr al'abyad almutawasit Company Limited / Maltese	0	1,048,765	1,048,765
1192	Warada Algharb Company for importing decorative materials, hardware, and cleaning materials	0	1,048,674	1,048,674
1193	Almansura Company for Importing Foodstuffs, a joint stock company	450,000	1,048,188	598,188
1194	Almahasil Alghidhayiya Company for importing food materials	849,004	1,042,964	193,960
1195	AlWaleed Company for importing foodstuffs, livestock and meat	0	1,039,148	1,039,148
1196	AlAbbar Company for the manufacture of fibres, synthetic fibers and furnishings	0	1,036,463	1,036,463
1197	Ealam Al'iibdae lilmueadaat altibiya Company	0	1,036,154	1,036,154
1198	AlSafrani Majmuea Company for the manufacture of doors and home furniture	0	1,033,517	1,033,517
1199	Rukn AlDiaa Company for importing electronic devices and electrical materials	0	1,030,125	1,030,125
1200	Murawij libia Company for importing agricultural machinery, supplies and spare parts	0	1,030,000	1,030,000
1201	AlTakamul Factory for the manufacture of corrugated sheet metal	2,769,760	1,029,335	-1,740,425
1202	Sovana Company for importing foodstuffs, livestock and meat	277,971	1,028,685	750,714
1203	Hittin dawlia Company for the manufacture of gold, silver and precious metals	0	1,027,076	1,027,076
1204	Al'abraj Aldhahabia Company for Paints and Pastes	2,002,613	1,021,799	-980,814
1205	AlRasika Company for importing building materials, sanitary materials and accessories	392,152	1,020,441	628,289
1206	Wahat AlAsimah Company for Importing Foodstuffs	312,957	1,018,310	705,353
1207	AlBahra Company for Building Materials Manufacturing	3,616,746	1,015,588	-2,601,158
1208	Al Dhafra Company for importing medical equipment and maternal and child supplies	0	1,011,442	1,011,442
1209	AlRowad Factory for Aluminum and P.V.C	477,165	1,011,037	533,872
1210	Aghadia Libya Company for importing livestock and meat	1,244,935	1,006,198	-238,737

1211	AlJusoor Company for importing agricultural machinery, supplies and equipment	0	1,001,354	1,001,354
1212	CAPS Company for Importing Raw Materials	0	1,000,550	1,000,550
1213	Comfortable Installment Company for importing building materials	0	1,000,000	1,000,000
1214	Afaq AlGhad Wooden Industries Company	0	995,906	995,906
1215	Silfium Company for Importing Medical Equipment	244,180	995,485	751,305
1216	Al Madaen PVC Manufacturing Company	0	990,215	990,215
1217	Almihrath Aljadid Company for importing agricultural machinery and supplies	0	990,150	990,150
1218	Bedaya Al Mimar Company for importing building materials, sanitary materials and accessories	0	987,868	987,868
1219	AlArif Company for importing electrical and non-electrical appliances, spare parts, electronic devices, etc	0	976,473	976,473
1220	Hilal AlQamar Company for importing electronic, electrical and non-electrical devices, their spare parts and accessories	0	975,920	975,920
1221	Al Rabie Factory for Cleaning Materials Manufacturing	0	972,125	972,125
1222	Libya Hurra Company for importing generators, electrical machines, equipment and their spare parts	1,734,200	971,005	-763,195
1223	Awlaan Number Company for Importing Electrical and Electronic Appliances	0	971,000	971,000
1224	Atlas International Company for Importing Medicines	1,371,563	963,821	-407,742
1225	Al Rayyan Al Fakher Company for Importing Foodstuffs	0	962,530	962,530
1226	Almutatawira Company for importing electrical appliances and their spare parts	0	962,481	962,481
1227	Remas Dawli Company for importing gold, silver, jewelry and precious metals	0	960,184	960,184
1228	AlNisr Company for importing medicines and medical equipment	0	956,043	956,043
1229	Al'iinma' alhadithCompany for the manufacture of glass, aluminum and PVC	1,013,610	953,319	-60,291
1230	Almizan aldhahabiu aljadidCompany for Building Materials Manufacturing	0	949,274	949,274
1231	Tooba Company for importing various means of transportation and their accessories	0	945,000	945,000
1232	Aleasimat Alealamia Company for importing cars and their spare parts	0	945,000	945,000
1233	AlHais Company for importing clothes, textiles and leather goods	597,775	944,891	347,116
1234	AlFardas Company for Importing Foodstuffs	959,500	943,442	-16,058
1235	Libya Baytna Company for importing building materials, sanitary materials and accessories	1,561,691	941,491	-620,200
1236	Bialhaji alealamia Company for the manufacture of doors, windows and decoration supplies	456,665	941,117	484,452

1237	Argan Company for importing medicines, medical preparations, and maternal and child supplies	322,234	938,809	616,575
1238	Qasr AlSadir Company for importing ceramics and building materials	1,313,948	938,623	-375,325
1239	Russell Food Industries Company	0	938,183	938,183
1240	AlQastas Company for importing foodstuffs, livestock and meat	231,530	930,979	699,449
1241	Almalikat Aldhahabia Company for importing maternal and child supplies	1,524,586	923,261	-601,325
1242	Al Nakheel Food Industries Factory	289,314	920,651	631,337
1243	Adwaa Akakus Company for importing food supplies	1,143,457	918,551	-224,906
1244	AlSamt Company for importing medicines, medical equipment, medical preparations, and maternal and child supplies	274,578	913,626	639,048
1245	Handasa Company for Electromechanical Services and Works	0	909,727	909,727
1246	Sana Company for manufacturing wooden and metal furniture of all kinds	0	903,582	903,582
1247	Almajmueat Alkawnia Company for importing foodstuffs, fruits, meat and live livestock	2,267,609	903,488	-1,364,121
1248	Alriyadat AldawliaCompany for Importing Building Materials	0	902,968	902,968
1249	AlGhazala Libyan Company for Importing Foodstuffs	141,372	900,399	759,027
1250	Al Marsa Factory for Metal Furniture Manufacturing	1,602,438	900,218	-702,220
1251	Al Reyadah Pharmaceutical Company for importing medical equipment and medicines	0	893,304	893,304
1252	AlSadaqa AlRasika Company for importing agricultural machinery, supplies and spare parts	0	892,500	892,500
1253	Al Dhahia Mills and Feed Company	1,295,000	892,000	-403,000
1254	AlSari International Communications and Technology Services Company Limited	197,409	888,931	691,522
1255	AlWadi Company for importing building materials and sanitary materials	3,569,258	885,062	-2,684,196
1256	AlRowad Company for importing clothes, textiles and leather goods	0	881,833	881,833
1257	Qasr Al Mahmoud Company for importing foodstuffs, livestock and meat	0	880,393	880,393
1258	Emaar Steel Industries and Corrugated Sheet Company	349,884	879,485	529,601
1259	Mutalaa Communications and Technology Company	0	873,305	873,305
1260	Alsihat Alealamia Company for importing medicines, medical preparations, and maternal and child supplies	872,940	872,624	-316
1261	Al Nahda Clothes Factory	0	871,520	871,520
1262	First Product Company for importing livestock and meat	0	870,842	870,842
1263	AlZahia Company for importing medicines, equipment, medical preparations, and maternal and child supplies	108,514	864,390	755,876

1264	Alwataniat Alduwalia Company for importing medicines, medical equipment, medical preparations and medical supplies	0	857,211	857,211
1265	Alkhalij Company for Importing Clothes, Textiles and Leather Goods	176,430	856,541	680,111
1266	Sipes Libya Coatings Co., Ltd	0	853,538	853,538
1267	AlMozn Company for importing foodstuffs, livestock and meat	0	842,824	842,824
1268	Azki Company for importing transportation means and accessories	466,516	840,760	374,244
1269	AlHuda Company for Plastic Bags Manufacturing Limited Liability	145,000	839,471	694,471
1270	Manahel AlMimar Company for importing building and sanitary materials	0	838,629	838,629
1271	Alwatania almutaheda Company for Importing Foodstuffs	2,536,410	835,442	-1,700,968
1272	Libya aljadida Metal Industry Company	0	835,040	835,040
1273	Alaem alqeyada Company for importing means of transportation and accessories	0	834,716	834,716
1274	Al Qaws alealamia Company for importing transportation means, accessories, oils and greases	527,113	832,120	305,007
1275	Morena Pharma Company for importing medicines, maternal and child supplies, and medical equipment	157,255	823,159	665,904
1276	Al-Manara Al-Oula Steel Industries Company	0	820,563	820,563
1277	Al Hilal Company for importing electrical and non-electrical devices and materials and their spare parts	302,019	820,406	518,387
1278	Najmat Biladi Company for the manufacture of aluminum, PVC and accessories	0	817,359	817,359
1279	Areej Food Company for importing foodstuffs	217,693	812,969	595,276
1280	Al-Morouj Al-Samiya Company for importing medicines, medical preparations, and maternal and child supplies	371,945	812,756	440,811
1281	Afriqya aljadidat alawlaa company for importing foodstuffs, livestock and meat	0	812,299	812,299
1282	Wahat Al-Gharb Company for importing electronic devices, telephones and accessories	919,000	812,000	-107,000
1283	Al-Taqadum Company for Metal and Plastic Industries	115,472	811,767	696,295
1284	Rond Building Materials Manufacturing Company	5,257,562	810,575	-4,446,987
1285	Al-Manara Pharmaceutical Company imports medicines, medical equipment, and maternal and child supplies	797,997	810,244	12,247
1286	Rabwat Al Gharb Company for Importing Foodstuffs	198,210	809,478	611,268
1287	Al Resala Company for Importing Foodstuffs	734,225	806,902	72,677
1288	Almas aljadid Company for importing foodstuffs, meat and livestock	768,600	801,787	33,187
1289	Al-Aws Company for Technical Services and Security Protection	0	795,974	795,974

1290	Shamal afriqia aldawlia Company for importing electrical generators and their spare parts, electrical appliances and equipment, etc	408,337	791,337	383,000
1291	Bin Faraj Company for Importing Tires and Tables Ltd	734,063	790,700	56,637
1292	Bab africa aljadida Company for Food Industries	629,341	788,550	159,209
1293	Magharebia Pharma Company for importing medicines, medical preparations, and maternal and child supplies	845,168	787,340	-57,828
1294	Samno Company for the manufacture, packaging and processing of foodstuffs, legumes, nuts and coffee, with limited liability	963,713	787,031	-176,682
1295	Altahadiy alsaamid alawl Company for Food Industries	10,980,944	786,435	-10,194,509
1296	Alsulb factory for the manufacture of corrugated sheet	1,733,297	784,384	-948,913
1297	Alruwyat alraqamia Company for importing foodstuffs, livestock and meat	2,388,634	783,743	-1,604,891
1298	Havana Company for installing and maintaining systems of all kinds	314,000	782,500	468,500
1299	Dunya alsiha Company for importing veterinary medicines, serums and vaccines	0	780,302	780,302
1300	Zahrat Al-Madina Al-Jadeeda Company for importing medicines, medical preparations, and maternal and child supplies	0	775,841	775,841
1301	Almuasis Al Raqi Steel Industries Company	0	771,000	771,000
1302	Shamal Libya Company for Importing Oil Equipment	0	770,881	770,881
1303	Al-Diwan Company for importing medicines, medical equipment and supplies	457,651	764,762	307,111
1304	Themar Al-Jabal Company for Importing Foodstuffs	276,900	764,670	487,770
1305	Aldiyafat alliybia Company for Food and Beverage Manufacturing	747,636	763,150	15,514
1306	Swani Food Industries Company	462,500	761,641	299,141
1307	Al-Hadadha aldawlia Company for importing transportation means, spare parts, tires and tables	0	759,768	759,768
1308	Dunya alsiha Company for importing foodstuffs, livestock and meat	350,093	757,325	407,232
1309	Al-Fawares Company for importing cars and their spare parts	480,706	756,885	276,179
1310	Victoria Food Import Company	0	756,770	756,770
1311	Hadrian Company for importing cars and their spare parts	4,397,755	756,679	-3,641,076
1312	Captain Libya Company for importing foodstuffs, livestock and meat	0	755,146	755,146
1313	Misk Al Madina Travel and Tourism Company	487,000	754,000	267,000
1314	Al-Qunduz Factory for Aluminum Mat Manufacturing	208,764	753,376	544,612
1315	Al-Tariaq Pharmaceutical Company for importing medical equipment, medicines, medical preparations, and maternal and child supplies	171,165	749,233	578,068
1316	Alruwya Company for the manufacture of engines and their spare parts	0	743,176	743,176

1317	Medica Company for importing medicines, medical preparations, and maternal and child supplies	670,111	741,793	71,682
1318	Albunduqia Company for Importing Foodstuffs	537,613	741,475	203,862
1319	Almaweid aljadid company for importing foodstuffs	0	737,975	737,975
1320	Tiqniat libia Software and Information Technology Limited Liability Company	0	727,157	727,157
1321	Al-Dakka Automated Company for importing foodstuffs for livestock and meat	90,400	726,285	635,885
1322	Al-Inma Solidarity Company for importing building materials	317,760	724,519	406,759
1323	Al Dhafra Company for importing foodstuffs, livestock and meat	1,114,306	723,674	-390,632
1324	Alsard factory for blank box making and metal slicing	311,073	723,000	411,927
1325	Al-Azoor Company for importing clothing, textiles and leather goods	1,895,847	720,120	-1,175,727
1326	Al-Akleel Company for importing decorative materials, hardware, and cleaning materials	448,766	719,861	271,095
1327	Rahma Company for importing transportation means and accessories	0	709,611	709,611
1328	New Technology Company for importing medicines, medical equipment, and maternal and child supplies	556,550	704,828	148,278
1329	Al Fahd Al Ostoori Company for importing foodstuffs, livestock and meat	88,854	702,762	613,908
1330	Al-Mozn Company for importing matches, accessories and lighters	85,000	702,100	617,100
1331	Aleumq Oil Services Company	125,167	701,918	576,751
1332	Al-Intilaqah Free Standing Company for importing cars and their spare parts	1,315,549	701,850	-613,699
1333	Al Nour Al Abyad Company for importing agricultural machinery and supplies	0	700,000	700,000
1334	Al-Nayazak Al-Dhahabiya Company for importing foodstuffs, livestock, meat and fresh fruits	0	699,741	699,741
1335	Al-Essami paint factory	341,725	696,534	354,809
1336	Alnukhbat almudiya Company for importing building materials, sanitary materials and accessories	961,629	694,325	-267,304
1337	Al-Maddad Company for Building Materials Manufacturing	0	692,244	692,244
1338	Yashfin aldawlia Company for importing veterinary medicines and serums	588,509	692,022	103,513
1339	Al-Tawafuq aldaem Company for Importing Foodstuffs	0	691,732	691,732
1340	Libya Al-Ataa Company for Importing Foodstuffs	558,727	689,535	130,808
1341	Al-Rafiq Al-Daim Company for importing cars and their spare parts	217,652	688,298	470,646
1342	Al-Sharq Company for importing foodstuffs, livestock and meat	0	687,120	687,120
1343	Raneen Al Awwal Communications and Technology Company	0	685,421	685,421
1344	Qasr Al Manara Furniture Import Company	616,619	685,397	68,778
1345	Al-Atar Company for importing transportation means and accessories	663,756	682,756	19,000

		I		
1346	Al Qalaa Soap and Cleaning Materials Manufacturing Company	776,109	682,461	-93,648
1347	Alealaama alwatania Company for Food Industries	0	681,522	681,522
1348	Al-Mistag Company for importing maternal and child supplies	0	667,750	667,750
1349	Al-Hikma Al-Oula Company for importing electrical and non-electrical devices and materials and their spare parts	0	662,180	662,180
1350	Eshbila aljadida Company for importing cars and other parts	1,533,900	660,400	-873,500
1351	Aman Al-Ghad Company for importing foodstuffs, livestock and meat	855,735	660,057	-195,678
1352	Fine Sponge and Salon Manufacturing Company	526,716	657,868	131,152
1353	Al Nour Modern Company for Importing Foodstuffs	1,837,329	654,254	-1,183,075
1354	Shababik aleasima Company for Importing Foodstuffs	2,431,797	650,026	-1,781,771
1355	Al-Bayader aldawlia Company for importing fodder, agricultural machinery, supplies and spare parts	0	650,000	650,000
1356	Alaitihad alearabi Company for importing medical equipment and supplies	129,223	648,067	518,844
1357	Lazord Company for importing building and sanitary materials	196,418	645,942	449,524
1358	Hadid libya alwataniaCompany for Steel Industries	0	644,663	644,663
1359	Al-Inara Company for importing electrical and non-electrical devices, spare parts, electronic devices, etc	0	641,130	641,130
1360	Al-Badr Al-Mudhay Company for importing foodstuffs and meat	718,080	639,900	-78,180
1361	Alqitaeat alhaditha Company for Aluminum Industry	0	633,586	633,586
1362	Ital Company for importing electrical, non-electrical and electronic devices, materials, accessories and spare parts	236,450	630,460	394,010
1363	Sandra Company for importing foodstuffs, livestock and meat	390,250	630,320	240,070
1364	Al-Arjoun Company for importing foodstuffs, livestock and meat	454,300	624,890	170,590
1365	Adrak Company for Importing Foodstuffs	153,866	614,503	460,637
1366	Tibesti alhaditha Company for importing cars and their spare parts	0	611,150	611,150
1367	Wadi Al-Namaa Company for importing agricultural machinery, supplies and spare parts	750,276	607,665	-142,611
1368	Al-Baqa Company for Importing Clothes and Textiles	576,557	607,261	30,704
1369	Darat Company for importing foodstuffs, livestock and meat	3,955,127	606,500	-3,348,627
1370	Al-Ghazala Company for importing building materials, sanitary materials and accessories	163,875	602,430	438,555
1371	Rama aldawlia Company for importing building materials, sanitary materials and accessories	1,972,452	601,608	-1,370,844
1372	Al-Manakh Al-Sharqi Company for Importing Foodstuffs	0	598,042	598,042

1373	Al-Weam Trading Company for importing food supplies	0	594,000	594,000
1374	Raya Al-Nasr Company for importing food supplies and fresh fruits	306,240	593,883	287,643
1375	Al-Fath Al-Mubin Company for Manufacturing Brochures and Paper Products Ltd	0	592,685	592,685
1376	Al-Jawhara Al-Lamaa Company for importing building materials, sanitary materials and their accessories	117,593	590,982	473,389
1377	Adwiat libya Company for importing medicines and medical equipment	0	590,658	590,658
1378	Morgana Food Industries Company	0	590,402	590,402
1379	Shamous Food Company for importing food, livestock and meat	450,750	588,922	138,172
1380	Alliybiat aleasria company for importing medicines, equipment, medical preparations, and maternal and child supplies	503,415	588,825	85,410
1381	Alkhatu almudi Line Company for importing electronic, electrical and home appliances and their spare parts	0	587,890	587,890
1382	Kat alahlam Company for Importing Foodstuffs	434,262	587,764	153,502
1383	Al Majal Al Raqi Company for importing meat and live livestock for the purpose of slaughter	0	587,114	587,114
1384	Mansoura Libya Food Industries Company	390,707	586,929	196,222
1385	Factory in Al-Hajj for manufacturing car coolers	420,000	583,680	163,680
1386	Alkhabir almuealij Company for importing building materials, sanitary materials and accessories	0	575,643	575,643
1387	Shamoa Construction and Metallurgical Industries Company	0	573,037	573,037
1388	Aldiyafat alliybiat alawlycompany for manufacturing, packing and wrapping foodstuffs	0	572,342	572,342
1389	Al-Karam Company for importing cars and their spare parts	1,440,520	571,570	-868,950
1390	Al-Manar Company for Importing Agricultural Machinery and Supplies	1,333,592	566,352	-767,240
1391	Sahil Al-Henshir Company does not import household materials	354,830	566,324	211,494
1392	Sultan Company for Food Industries, Water Bottling and Beverages	146,207	566,320	420,113
1393	Taqnia Company for Communications and Data	5,290,137	566,084	-4,724,053
1394	Janub libya Company for importing fruits, vegetables, foodstuffs, livestock and meat	14,795,261	564,000	-14,231,261
1395	Al-Rasekh Construction Company for importing building materials, sanitary materials and accessories	409,098	563,553	154,455
1396	Atyab Taste Company for food industries, cheeses and their derivatives	0	563,451	563,451
1397	Nessma Company for importing air conditioning and heating systems	710,386	562,485	-147,901

1398	Majmueat alhawatif aldhahabia Company for importing electronic devices and mobile phones	0	561,000	561,000
1399	Al-Wadi Al-Dhahabi Company for importing foodstuffs, fresh fruits and livestock	1,084,149	558,793	-525,356
1400	Aleimlaq alduwlia Company for importing building materials, sanitary materials and accessories	1,333,569	558,716	-774,853
1401	Al Sanabel Al Khadraa Company for Importing Foodstuffs	1,276,517	558,622	-717,895
1402	Al Nawaa Al Oula Company for importing electrical and non-electrical appliances and their spare parts	1,427,392	558,255	-869,137
1403	Tareq Al Nour Company for importing building materials, sanitary materials and accessories	0	556,830	556,830
1404	Al-Muthamarah Company for Importing Foodstuffs	1,180,482	555,230	-625,252
1405	Al-Metal Company for importing building materials and sanitary materials	390,740	554,295	163,555
1406	Al-Sadaqa Al-Raqiyya Company for importing building materials, sanitary materials and their accessories	0	554,093	554,093
1407	Al-Fannia Company for Aluminum Industry	0	552,244	552,244
1408	Al-Amana Al-Sadiqa Company for importing foodstuffs, livestock and meat	0	551,250	551,250
1409	Jawharat alsaahil alliybia Company for importing foodstuffs, livestock and meat	0	550,363	550,363
1410	Wahiba and Partners Company for importing foodstuffs, livestock and meat	916,717	548,694	-368,023
1411	Al Diyar Al Arabiya Company for importing building materials, sanitary materials and accessories	0	548,325	548,325
1412	Al-Ekhwa factory for manufacturing aluminum doors and windows	268,081	548,169	280,088
1413	Atayeb Alzad Food Industries Joint Stock Company	347,353	548,016	200,663
1414	Al-Lioth Company for importing foodstuffs, livestock and meat	531,003	545,914	14,911
1415	Al-Mathali Al-Hadith Company for importing electrical and non-electrical devices and materials and their spare parts	556,286	544,926	-11,360
1416	Wadi Al Hayat Company for importing transportation means and accessories	0	542,500	542,500
1417	Altamwin alwatanaaCompany for Foodstuff Industry	1,119,078	539,886	-579,192
1418	Libya Al Majd Company for importing cleaning materials and hardware	0	538,019	538,019
1419	, , , ,			
	Marmar Libya Company for Importing Foodstuffs	419,250	535,350	116,100
1420	, , , , , , , , , , , , , , , , , , , ,	419,250 233,148	535,350 532,679	116,100 299,531
1421	Marmar Libya Company for Importing Foodstuffs			
1421	Marmar Libya Company for Importing Foodstuffs Sama Libya Feed Industry Company Almasdar alakid Company for importing household, electrical and electronic	233,148	532,679	299,531

1121	T:Alam C C C C C C C C C C C C C C C C C C C	660 205	<b>533 500</b>	426.005
1424	Taj Al-Affa Company for importing foodstuffs and food supplies	660,305	523,500	-136,805
1425	Nada tarabulus Company for Livestock, Meat and Foodstuffs	0	518,870	518,870
1426	Al Majd Company for importing electrical and non-electrical devices and materials and their spare parts	475,001	518,812	43,811
1427	Al-Tilal Company for importing agricultural machinery, supplies and spare parts	3,041,167	516,084	-2,525,083
1428	Tibesti alula Company for Importing Foodstuffs	0	515,084	515,084
1429	Bena alghad Company for importing building materials, sanitary materials and accessories	0	513,841	513,841
1430	Aldiyafat alliybia Company for Importing Foodstuffs	584,023	513,114	-70,909
1431	Al Shatha Company for importing medicines and medical equipment	765,885	512,128	-253,757
1432	Al-Miqdam Steel Industries Company	789,828	508,725	-281,103
1433	Jebal Kordofan Company for importing foodstuffs, meat and livestock	0	505,800	505,800
1434	Al Anis Company for Importing Decorative Materials	0	501,905	501,905
1435	Al-Safnat alaslia Company for importing transportation means and accessories	0	500,776	500,776
1436	Mediterranean Shipping Company	0	500,000	500,000
1437	khazafia company for importing building materials and sanitary materials	589,250	499,924	-89,326
1438	Al-Tasami Company for importing medicines, equipment, medical preparations, and maternal and child supplies	360,596	499,080	138,484
1439	Marmar Libya First Company for importing building materials and sanitary materials	215,794	499,020	283,226
1440	Libya hura Company for Medical Services	0	498,693	498,693
1441	Ital aldawlia Company for importing building materials, sanitary materials and accessories	0	497,750	497,750
1442	Canary Company for Veterinary Pharmaceuticals and Pharmaceuticals	576,246	497,544	-78,702
1443	Nudem altiknulujia alhadithaCompany for computer and information technology services	297,557	496,650	199,093
1444	Al-Kawader alealamia Company for importing meat and live livestock for slaughtering purposes	2,167,555	494,187	-1,673,368
1445	Al-Masdar alealamia Company for Importing Foodstuffs	2,368,430	490,780	-1,877,650
1446	Aeali almutawasit Shipping Agencies Company	0	488,000	488,000
1447	Taemir almabani Company for importing building materials, sanitary materials and accessories	382,025	487,094	105,069
1448	Al Lamaa Company for importing medicines, medical equipment and dental supplies	0	486,710	486,710

1449	Al-Abram Company for Importing Foodstuffs	0	486,213	486,213
1450	Al-Hawdaj Al-Aali Company for importing medical products	0	486,102	486,102
1451	Almustaqbel Factory for Plastic Industries	1,607,127	486,000	-1,121,127
1452	Dar Al-Khubrah Company for importing electrical and non-electrical devices and materials, their spare parts and electronic devices	0	484,618	484,618
1453	Nawi Al Nakhla Company for importing foodstuffs, meat and dairy products	233,164	482,176	249,012
1454	Profimi albahr almutawasit Feed Industry Joint Stock Company	2,055,753	481,130	-1,574,623
1455	Al-Oula alhadeta Company for importing electronic devices and accessories	251,500	480,000	228,500
1456	Al-Saraya Factory for manufacturing aluminum doors and windows	102,087	475,841	373,754
1457	Al Mumtaz Shipping Agencies Company	0	474,162	474,162
1458	Taif Al-Wafa Company for Importing Foodstuffs	203,550	473,700	270,150
1459	Alhadithat almutamayiza Company for Grinding Coffee and Grains	0	472,608	472,608
1460	Al Rahba Company for Importing Foodstuffs	0	471,349	471,349
1461	Lin alealamia Company for Importing Foodstuffs	516,428	468,287	-48,141
1462	Nour Al Sharq Company for importing foodstuffs, livestock and meat	367,955	467,806	99,851
1463	Al-Nadoud alhadithat Company for the manufacture of electrical and electronic devices and materials	0	466,900	466,900
1464	Dades Company for Mills, Feeds and Rice Mills	699,837	464,276	-235,561
1465	Emaar Al-Modon Company for manufacturing building materials and cement bricks	0	463,060	463,060
1466	Bareeq Al-Asr aldawalia Company for importing building and sanitary materials and accessories	472,835	461,180	-11,655
1467	Lilibiat alealamiat alawlaa Company for General Contracting and Real Estate Investment	202,060	458,649	256,589
1468	Al-Amiral Company for importing cleaning materials, decorations, and hardware	0	458,500	458,500
1469	Haiti alamia Company for importing medicines, medical equipment and supplies	877,336	458,159	-419,177
1470	Al-Fath Al-Dhahabia Company for Electrical Industries	154,037	457,855	303,818
1471	Al-Modi Company for importing household and electrical materials	299,580	457,800	158,220
1472	Al-Dardfi factory for the manufacture of corrugated sheet metal	0	457,080	457,080
1473	Zahrat Al-Akleel Company for importing medical equipment, medicines, medical preparations, and maternal and child supplies	0	455,685	455,685
1474	Al-Tawfiqia Libyan Company for importing various means of transportation and their accessories	0	455,486	455,486
1475	Alaitihad alearabi Company for Feed Industry and Grain Milling	3,500,000	455,000	-3,045,000

1476	Al-Masdar Al-Amin Company for importing transportation means and accessories	133,897	454,120	320,223
1477	Alibya Company for Development in Petroleum Fields	0	451,484	451,484
1478	Arar and Partners Company for Importing Foodstuffs	0	449,966	449,966
1479	Almalaeib aljadida Company for importing sports equipment and tools	0	448,561	448,561
1480	Nouran Aldawlia Company, the first to import medicines and medical equipment	2,758,282	448,318	-2,309,964
1481	Jomana Company for Plastic Industries and Bags	0	447,480	447,480
1482	Altaqatue Company for Importing Electrical and Electronic Appliances	0	446,085	446,085
1483	Huqul alghidha' Company for importing livestock and meat	1,688,200	442,222	-1,245,978
1484	Al ain Plastic Industries Factory	0	441,450	441,450
1485	Majmueat alsanawbar aljadida Company for importing foodstuffs, livestock and meat	119,070	438,818	319,748
1486	Babel aljadida Plastic Industries Company	0	438,188	438,188
1487	Almawjat alealia Company for importing computers and electronic accessories	4,185,700	433,558	-3,752,142
1488	Rawnaq Libya Company for importing medical equipment, medicines and medical supplies	0	433,000	433,000
1489	Al Tazaj Company for importing foodstuffs, livestock and meat	3,522,117	432,632	-3,089,485
1490	Alkhatu aldhahabiu Company for the manufacture of plastic pipes and tanks	0	432,000	432,000
1491	Atar alhadita Company for importing cars and their spare parts	0	428,123	428,123
1492	Al-Shorouk alalmia Company for importing foodstuffs, livestock and meat	0	427,963	427,963
1493	Sumoud Al Abraj Company for importing building materials, sanitary materials and accessories	0	427,752	427,752
1494	Aitihad alazia' Company for importing clothing, leather goods and haberdashery	897,180	426,306	-470,874
1495	llan Company for importing heavy machinery, equipment, supplies and spare parts	0	422,140	422,140
1496	Almukaab Information Systems Company	0	418,694	418,694
1497	Remas Al-Raed Company for importing building materials, sanitary materials and accessories	0	416,683	416,683
1498	Al-Safaa Al-Kamel Company for the manufacture of aluminum, PVC and accessories	350,704	415,768	65,064
1499	Al Ofoq Company for importing medical equipment, medicines, medical preparations, and maternal and child supplies	1,127,754	415,763	-711,991
1500	Al Tatweer Company for manufacturing PVC and aluminum doors and windows	365,725	413,804	48,079
1501	Al-Noor Al-Oula Company for Food Industries	188,192	412,516	224,324
1502	Al-Afdiyah Al-Dameya Company for importing foodstuffs, livestock and meat	9,089,580	411,750	-8,677,830

1503	New Nouran Company for Importing Foodstuffs	0	410,850	410,850
1504	Badr Al Samaa Company for importing foodstuffs, fruits, livestock and meat	0	410,329	410,329
1505	Al-Joud aldawlia alhadita Company for importing foodstuffs, livestock and meat	946,000	409,690	-536,310
1506	Al-Yaqeen Al-Mumayaz Company for importing foodstuffs, livestock and meat	122,560	409,530	286,970
1507	Emperor Agricultural Company for importing agricultural machinery and supplies	500,338	408,766	-91,572
1508	Madalet algeda Company for importing food, livestock and meat	0	408,300	408,300
1509	Alhuqul alkhadra' Company for Importing Agricultural Equipment and Supplies	395,286	408,043	12,757
1510	Asas alalmia Company for importing decorative materials, hardware, and cleaning materials	130,072	407,628	277,556
1511	Alajneha alula Company for importing foodstuffs, livestock and meat	42,630	406,915	364,285
1512	Basariaat tarabulus Company for importing optics and accessories	138,551	404,941	266,390
1513	Mtala Al Fajr Group Company for importing electrical and non-electrical devices, materials, spare parts and mechanical devices	0	404,182	404,182
1514	Almasaer alhadet Company for importing transportation means and accessories	377,276	401,598	24,322
1515	Aleata'almutawasil Company for Furniture and Sponge Manufacturing	0	398,920	398,920
1516	Bait Al Izdihar Company for Furniture and Kitchen Industry	1,604,433	397,163	-1,207,270
1517	Ajwaa Travel and Tourism Company	0	397,125	397,125
1518	Elixir Al-Saha Company for importing medicines and medical equipment	242,550	396,483	153,933
1519	Al-Hojar Company for importing building materials, sanitary materials and their accessories	2,184,970	394,296	-1,790,674
1520	Aleankabut alliybiu Company for Information Technology	0	393,850	393,850
1521	Leptos Company for importing household and electrical materials	444,003	393,330	-50,673
1522	Almusanadat alliybiaCompany for importing transportation means and accessories	0	391,180	391,180
1523	Wahat Al-Teb Company for importing medical equipment	0	390,000	390,000
1524	Al-Marfa Company imports marine fishing equipment	375,470	387,720	12,250
1525	Rawaa Industrial Company for the manufacture of soap and cleaning materials	1,466,400	387,000	-1,079,400
1526	Tamtoum Company for importing electrical and household materials	119,284	386,927	267,643
1527	Sultana Company for Importing Materials A	939,625	382,885	-556,740
1528	Al-Anwan Company for Importing Food	649,471	381,957	-267,514
1529	Al Mada Passenger Transport Company	355,500	380,800	25,300
1530	Al-Himma Company for importing medicines and medical equipment	64,559	380,147	315,588
	Luluat aliaibidae altibiyi Company for importing medicines, medical equipment,			

1532	Altaaj alliybiu Company for Importing Foodstuffs	0	377,892	377,892
1533	Bena alyaqeen Company for importing electrical and non-electrical appliances, materials, spare parts and electronic devices	0	377,838	377,838
1534	Al-Qatouf Al-Khadraa Company for importing agricultural machinery and supplies	0	375,194	375,194
1535	Al-Naeem Company for Mills, Feeds and Grains	0	373,575	373,575
1536	Al-Kawader Company for importing building materials, sanitary materials and accessories, affiliated with Al-Bustan Holding Company	0	372,800	372,800
1537	Tenere aldwalia Oil and Gas Company	0	372,544	372,544
1538	Altifl aljadidCompany for importing medicines, medical preparations, and mother and child supplies	496,699	371,178	-125,521
1539	Al-Qalta Engineering Industries Company	0	370,278	370,278
1540	Elsewedy Electric Inter National Business Company in the Emirates	1,631,710	369,791	-1,261,919
1541	Almalaek aljadid Company for importing foodstuffs, fresh fruits, vegetables, livestock and meat	0	369,724	369,724
1542	Sima Al Mumayza Company for importing foodstuffs, livestock and meat	79,800	367,133	287,333
1543	Altuer almuhalra Company for Importing Foodstuffs	0	366,408	366,408
1544	Almajma alfedyia Company for Importing Transportation Means and Accessories, affiliated with Al-Najma Holding Group	2,508,835	366,150	-2,142,685
1545	Al-Raya Company for Agricultural Production	620,173	365,616	-254,557
1546	Al-Majarra alwatnia Company for Mills, Feeds and Rice Mills	0	364,762	364,762
1547	Al-Mashatel alalmia Company for importing medicines, medical preparations, and maternal and child supplies	6,895,851	363,381	-6,532,470
1548	Al-Nebras Company for importing agricultural machinery, supplies and spare parts	149,543	362,270	212,727
1549	Alhezem alzerae Company for importing agricultural machinery, supplies and spare parts	0	361,816	361,816
1550	Al-Israa alhadeta Company for importing foodstuffs, livestock and meat	0	361,611	361,611
1551	Zahrat Al-Bayt Furniture Import Company	0	361,534	361,534
1552	Al Asala Al Mageeza Company for Importing Furniture	802,950	360,150	-442,800
1553	Al Yamamah alalamia alula Company for importing foodstuffs, livestock and meat	0	360,000	360,000
1554	Al-Bashri Company for importing medical equipment, supplies, and maternal and child supplies	90,600	359,226	268,626
1555	Al-Ekhwa Company for importing transportation means and their spare parts	0	358,005	358,005

1556	Jabal Al Nour Company for importing clothing, textiles and leather goods	717,660	357,298	-360,362
1557	Sula Company for importing pumps and agricultural equipment	0	357,129	357,129
1558	Azaria Company for the manufacture of furniture, decorations and various offices is a limited liability company	194,414	356,277	161,863
1559	Altanmia alhadeta Company for the manufacture of PVC sheets, plumbing and pipes	0	349,674	349,674
1560	Al-Yasmine aldwalia Company for Importing Foodstuffs	0	349,398	349,398
1561	alekwa almutahedun Company for importing materials, household equipment, appliances and electrical materials	0	348,933	348,933
1562	Crystal Al-Jabal Company for food industries, mills, mills and oil refining	0	348,000	348,000
1563	Altanmia Company for Importing Building Materials	332,538	347,197	14,659
1564	Al-Itqan Company for Carton and Packaging Industry	0	346,410	346,410
1565	Wafirah Food Company for importing foodstuffs	0	345,600	345,600
1566	Almutatawir aljadid company for importing building materials, sanitary materials and accessories	0	345,247	345,247
1567	Manarat Al Sahel Company for Importing Foodstuffs	12,739,003	341,250	-12,397,753
1568	Al-Oqla Aluminum Manufacturing Company	236,839	340,969	104,130
1569	Alaitihad alearabi Factory for Manufacturing Aluminum Doors and Windows	139,421	340,700	201,279
1570	Ghout San Vaz Food Industries Company	217,360	339,938	122,578
1571	Alaikhtiar aljamil Company for importing decorative materials and hardware	322,140	338,717	16,577
1572	Al-Mohabah Company for Security and Safety	0	336,000	336,000
1573	Rakan Mediterranean Company for Importing Foodstuffs Limited Liability	0	334,156	334,156
1574	Al-Masar Al-Hadeeth Company for importing heavy machinery and equipment, their supplies, spare parts, and factory and workshop equipment	0	334,100	334,100
1575	Almutahed Chemical Industries Company	0	333,000	333,000
1576	Atlas aldawlia Company for importing transportation means and accessories	281,732	330,669	48,937
1577	Al-Mahri Al-Sariye Company for Goods Transport Ltd	200,000	330,000	130,000
1578	Nojoom belhajj Company for importing heavy machinery and equipment, their supplies, spare parts, equipment and supplies	0	329,386	329,386
1579	Al-Atwar Company for Importing Electrical Systems	89,683	328,113	238,430
1580	Kunooz Libya Company for importing cleaning materials	0	326,846	326,846
1581	Al-Wadan Factory for the manufacture of corrugated sheet metal	0	326,250	326,250
1582	Danube Company for importing medicines, medical preparations, and maternal and child supplies	386,730	324,289	-62,441

1583	Alsalamat almihnia Company for safety, road and environmental equipment	249,444	322,248	72,804
1584	Al-Diyar aldawlia Company for Importing Foodstuffs	279,108	320,778	41,670
1585	Rehab Al-Madina Al-Fadila Company for importing foodstuffs, livestock and meat	625,234	319,200	-306,034
1586	Alajneha almutaliqa Company for importing electrical and non-electrical devices and materials, their spare parts and electronic devices	718,121	317,326	-400,795
1587	AL- Imtiaz aldaem Company for Sponge Industry	0	316,800	316,800
1588	Abyat almutwset Company for importing building materials, sanitary materials and accessories	0	315,121	315,121
1589	Jibal Al Safwa Company for importing building materials, sanitary materials and accessories	93,770	313,144	219,374
1590	Al Fares aldwale Company for importing foodstuffs, livestock and meat	171,147	309,639	138,492
1591	Ain Al-Haqqa Company for Importing Foodstuffs	189,161	309,019	119,858
1592	Al-Wissaya Company for Importing Foodstuffs	1,102,962	308,865	-794,097
1593	Al-Rafqa Company for importing building materials and sanitary materials	112,489	307,850	195,361
1594	Al Sanea Pipe Manufacturing Company	0	306,900	306,900
1595	Al-Rafah altebe Company for importing medical supplies and equipment	0	306,500	306,500
1596	Alealamia alhaditha Company for importing medicines and medical equipment	48,680	305,720	257,040
1597	Zad Al-Aseel Company for Importing Foodstuffs	537,011	305,164	-231,847
1598	Shamalia Company for Importing Clothes, Textiles and Leather Goods	0	304,769	304,769
1599	aldiyafat libya Company for importing electronic and electrical appliances	1,745,625	304,500	-1,441,125
1600	Dari altijaria Company for importing D338 means and accessories	0	303,865	303,865
1601	Al-Yaqeen alduwlia Company for importing foodstuffs, livestock and meat	368,400	301,200	-67,200
1602	Majmueat alhadaf altibiya Company for importing medicines and medical equipment	0	300,001	300,001
1603	Alfadayiyaat Company for importing electronic devices	1,395,000	300,000	-1,095,000
1604	Al Marjan aldawlia Company for Importing Foodstuffs	0	299,027	299,027
1605	Zahal aljadida Company for importing transportation means and accessories	243,188	298,674	55,486
1606	Al Maysam Aldawlia Company for importing clothing, textiles and leather goods	0	293,833	293,833
1607	Bareeq aladawia Company for importing medicines and medical equipment	0	290,755	290,755
1608	Azdo Company for importing medical equipment, medicines, medical preparations, and maternal and child supplies	362,977	288,299	-74,678
1609	Al-Eithar Al-Jadeed Company for importing foodstuffs, livestock and meat	0	287,806	287,806
1610	Rama Engineering Industries Factory of aluminum from PVC	124,731	286,520	161,789
1611	Al-Salama Company for the manufacture of hangers and corrugated sheets	0	283,500	283,500

1612	Zahrat Al-Fardous Company for importing food supplies	370,110	282,766	-87,344
1613	Group zein Company for importing electrical appliances and materials	0	280,961	280,961
1614	Al Majd Company for importing transportation means and accessories	365,406	280,395	-85,011
1615	Qasr Al-Khalil Company for importing electrical and non-electrical devices and materials, electronic devices and their spare parts	282,827	277,131	-5,696
1616	Alwaseet alebe Company for Foodstuff Industry	0	274,513	274,513
1617	Al-Ittihad Company, the leading company for importing furniture	0	273,627	273,627
1618	Delta almutahed Company First Last	0	271,642	271,642
1619	Belhaj alalmia Company for Refrigerant Manufacturing	420,219	270,498	-149,721
1620	Asad Al-Thaghoor Company for Food Industries and Grain Milling	131,100	270,154	139,054
1621	Polymerat Company for Importing Raw Materials	0	269,927	269,927
1622	Alkalej Company for Importing Transportation Means and Accessories	0	269,183	269,183
1623	Karzaz Company for importing building and sanitary materials	0	268,264	268,264
1624	Alada aleali Company for Importing Building Materials	0	268,028	268,028
1625	Nour Al-Amana Company for importing medicines and supplies	1,347,031	268,000	-1,079,031
1626	Al-Riyada Company for Importing Agricultural Supplies	0	265,889	265,889
1627	Al Buhaira Company for Importing Foodstuffs	221,100	265,100	44,000
1628	Al-Qunduz Company for the manufacture of furniture, doors, windows and accessories	505,148	262,550	-242,598
1629	Al Nada Company for the manufacture of dairy products and its derivatives	223,917	261,877	37,960
1630	Al-Fafouz Al-Zahir Company for importing transportation means and accessories	202,473	261,301	58,828
1631	Al-Mukhtar Insurance Joint Stock Company	168,573	260,993	92,420
1632	Sirin Medical Company for importing medical equipment and maternal and child supplies	315,715	260,115	-55,600
1633	Memaar Libya aldawlia Company for General Contracting and Real Estate Investment	0	259,680	259,680
1634	Fathi Ali Muhammad Al-Qarbazi Mill	0	259,584	259,584
1635	Sehak aldawayiya Company for importing medical equipment, medicines, medical preparations, and maternal and child supplies	71,211	258,758	187,547
1636	Al Seoul Company for importing agricultural machinery, supplies and spare parts	0	257,860	257,860
1637	Qimma Mazaya Plastic Industries Company	0	255,725	255,725
1638	Desan aldwlia Company for Importing Foodstuffs, Livestock and Meat	0	255,719	255,719
1639	Abwab almustaqbel Company for importing building materials	0	253,979	253,979
1640	Al-Saqi Company for bottling and wrapping water, oils, drinks and all foodstuffs	814,709	250,530	-564,179

1641	Elaf aldwalia Company for the sale and distribution of household items, accessories, clothing, textiles and perfumes	0	250,077	250,077
1642	Al-Sahm Public Transport Joint Stock Company	0	250,000	250,000
1643	Trablus Company for Animal Feed Production	182,720	249,931	67,211
1644	Philadelphia almutaheda Company for Importing Foodstuffs, Livestock and Fruits	0	248,227	248,227
1645	Al Badil Al Akher Company for importing factory and workshop equipment and supplies	0	247,329	247,329
1646	Al-Qarya Company for Importing Foodstuffs	0	247,082	247,082
1647	Almasder alwahed company for importing clothing, textiles and leather goods	287,018	246,536	-40,482
1648	Alghidha alafdil Company for Importing Foodstuffs with Limited Liability	85,578	246,453	160,875
1649	Adrar Akakus Company for Importing Heavy Machinery and Equipment with Limited Liability	232,564	245,259	12,695
1650	Al-Mukhasa Company for importing medical equipment and supplies	304,877	244,120	-60,757
1651	Al-Shohour Company for Importing Building Materials	354,955	242,976	-111,979
1652	Mayas Company for importing various means of transportation and their accessories	0	239,460	239,460
1653	Al-Shehab Al-Mudhi Company for Metal Crafts	0	239,100	239,100
1654	Al-Afdal Al-Dhahabi Company for importing construction and sanitary materials	0	239,064	239,064
1655	Bir Hazwa Company for importing foodstuffs, livestock and meat	121,209	235,680	114,471
1656	Al Mataa Company for importing fodder, grains, and milling supplies	0	234,100	234,100
1657	Al-Omran Al-Sata Company for importing raw materials	0	234,015	234,015
1658	Janub almutawasit Electromechanical Company	0	231,530	231,530
1659	Karam Al Diyafah Libyan Company for Food and Sweets Industries	211,118	231,507	20,389
1660	Clean aldwalia Company for importing decorative materials, hardware, and cleaning materials	283,222	231,027	-52,195
1661	Zamzam Company for importing medicines and medical equipment	0	230,736	230,736
1662	Al-Mustaqbal Al-Rasekh Company for Importing Foodstuffs	0	229,750	229,750
1663	Alwaqt aldhahabiu Company for importing watches and accessories	208,532	229,355	20,823
1664	Alarad alkhisiba Company for importing agricultural machinery and supplies	0	228,000	228,000
1665	Delta Company for Cleaning Materials Manufacturing	0	226,135	226,135
1666	Al Rabie Al Oula Company for importing medicines and medical equipment	69,231	226,041	156,810
1667	Alsharq alawsatCompany for importing building materials and supplies	0	225,355	225,355
1668	Sanabel Al-Zahraa Company for importing barn equipment and agricultural supplies	81,500	224,357	142,857

1669	Aslak Company for importing electrical, non-electrical and household appliances and materials and their spare parts	209,655	224,348	14,693
1670	Al-Sada Al-Mutamayoz Company for Food Industries	0	224,018	224,018
1671	Adwa Crystal Company for importing electrical and non-electrical devices and materials and their spare parts	127,681	220,901	93,220
1672	Global Company for the manufacture of building materials, paints, pastes, plastics and raw materials	9,507,454	220,000	-9,287,454
1673	Hamouda factory for manufacturing corrugated sheet metal	1,785,250	220,000	-1,565,250
1674	Alinarat albayda'Company for importing electrical appliances, materials, spare parts, electronic devices and accessories	668,308	219,976	-448,332
1675	A permanent leader in importing medical equipment and supplies	178,019	218,093	40,074
1676	Al-Sunbula Al-Rafia Company for importing agricultural supplies	0	217,889	217,889
1677	Farasin Company for Importing Foodstuffs	143,976	217,452	73,476
1678	Sadi Almarai Company for Importing Foodstuffs	0	217,350	217,350
1679	Al-Amaar Al-Areeq Company for importing building materials, sanitary materials and their accessories	0	216,525	216,525
1680	Al-Raya Company for importing laboratories and medical laboratories	0	212,664	212,664
1681	Al-Shatt Company for importing building materials, sanitary materials and accessories	0	212,302	212,302
1682	Al-Khair Al-Waid Company for pressing and bottling olive oil	0	211,850	211,850
1683	Al Dhiaa Al Lamaa Oil Services Company	0	211,618	211,618
1684	Alafadl alealamiu Company for General Contracting and Real Estate Investment	0	210,576	210,576
1685	Lammat Al-Ekhwa Company for importing foodstuffs	0	210,000	210,000
1686	Alqimat allaamiea Company for importing building materials, sanitary materials and accessories	0	209,813	209,813
1687	Al-Mawaddah alhadita Company for importing electrical and non-electrical devices and materials and their spare parts	413,594	208,378	-205,216
1688	Tamam Company for Importing Clothes, Textiles and Leather Goods, Limited Liability	0	206,231	206,231
1689	Alhadita Company for Importing Foodstuffs	78,582	204,735	126,153
1690	Al-Raed Al-Hadith Company for importing transportation means and accessories	0	204,340	204,340
1691	Alhadita Company for Importing Foodstuffs	0	203,618	203,618
1692	My Perfume Company for importing decorative materials, hardware, and cleaning materials	0	203,098	203,098

1693	Al-Shati Information Systems Company	204,551	202,647	-1,904
1694	Zain Al-Jawaher Company for Importing Foodstuffs	354,287	202,525	-151,762
1695	Al-Shifa Al-Afi Company for importing agricultural equipment and supplies	3,336,287	201,152	-3,135,135
1696	Almutakhasis lisinaea for manufacturing aluminum and PVC doors and windows	216,667	200,831	-15,836
1697	Asia Company for Importing Medicines and Medical Equipment	533,190	200,200	-332,990
1698	Rama Plastic Industries Company	0	200,200	200,200
1699	Al-Wathiqun Al-Mutamayez Company for importing electrical appliances, materials and spare parts	0	200,000	200,000
1700	Al-Thuraya Company for importing building materials, sanitary materials and accessories	0	200,000	200,000
1701	Al-Zaytouna Al-Tayba Company for importing foodstuffs, livestock and meat	0	198,450	198,450
1702	Elixir Al-Alam Company for importing medical equipment, medicines, medical preparations, and maternal and child supplies	0	197,677	197,677
1703	Qout Al-Youm Foodstuff Industry Company	1,619,169	196,916	-1,422,253
1704	Tobacts factory for sponge manufacturing	0	195,800	195,800
1705	Shams Al Khaleej Company for importing medical equipment	499,801	195,044	-304,757
1706	Jisr Africa Company for importing agricultural equipment and supplies	0	194,853	194,853
1707	Al Basma Medical Company for importing medicines and medical supplies	198,358	194,589	-3,769
1708	Akakus Libya Electromechanical Services Company	94,754	194,492	99,738
1709	Al Marjan Packaging Materials Manufacturing Company	0	193,746	193,746
1710	Annaba aldwlia Company for importing foodstuffs, livestock and meat	288,228	192,758	-95,470
1711	Shorouk Misrata Company for the manufacture of metal structures and mobile homes	196,688	192,601	-4,087
1712	Mahatet almarai for poultry and breeders	130,508	192,540	62,032
1713	Dalas Company for importing gold, silver and metals	0	188,700	188,700
1714	Mina aldawlia Company for Importing Foodstuffs	0	188,186	188,186
1715	Dar Al Karam Company for importing medical supplies and equipment	66,402	188,036	121,634
1716	Alsahara aljadida Steel Industries Company	515,480	187,556	-327,924
1717	Abu Bakr Salem Malouk Paper Industry Factory	224,350	187,200	-37,150
1718	Tatweer Libya Company for importing building materials, sanitary materials and accessories	0	186,984	186,984
1719	Alkhibrat alliybia Company for Importing Oil Equipment	152,825	186,199	33,374
1720	Aldaymuma almetalia Company for importing foodstuffs, livestock and meat	0	184,617	184,617
1721	Al-Mutawakel Company for Plastic Materials Manufacturing	0	184,140	184,140

1722	Dox Company for importing means of transportation and accessories	0	182,740	182,740
1/22	, , , , , ,	U	102,740	162,740
1723	Al-Darb Company for importing building materials, sanitary materials and accessories	0	182,340	182,340
1724	Shuaa alula Company for Manufacturing Building Materials and Sanitary Materials"	0	182,080	182,080
1725	Alakadmia alula for Communications and Informatics Company, affiliated with the Libyan Post, Telecommunications and Information Technology Company	91,394	181,155	89,761
1726	Al Rahba aljadida Company for Importing Foodstuffs	0	180,480	180,480
1727	Shams Al-Aseel Libyan Company for importing foodstuffs, livestock and meat	141,300	180,450	39,150
1728	Alatta almutaqdem Company for importing foodstuffs, livestock and meat	2,240,000	180,000	-2,060,000
1729	Al-Sabaq Company for importing transportation means and accessories	0	179,419	179,419
1730	Al-Amra Company for importing cars and their spare parts	0	179,333	179,333
1731	Alufiq altadriji Company for Building Materials Industry	189,980	178,990	-10,990
1732	Anwar Al-Shoula Company for importing electrical materials	0	178,850	178,850
1733	Ethran aldwalia Company for importing meat and live livestock for the purpose of slaughter	0	178,756	178,756
1734	Taj Topaz Company for importing medicines, equipment, medical preparations, and maternal and child supplies	0	178,208	178,208
1735	Al-Tafawuq Company for importing electrical and non-electrical devices and materials and their spare parts	652,090	176,535	-475,555
1736	Sama Libya aldwlia Company for Animal and Agricultural Investment	0	175,037	175,037
1737	Al-Najila Plastic Industries Company	0	174,680	174,680
1738	Manar Al-Ghad Company for Importing Foodstuffs	0	174,376	174,376
1739	Al-Mina Company for Importing Medical Equipment	0	173,648	173,648
1740	Alsahel alibe Company for Importing Foodstuffs, Meat, Limited Liability	0	172,840	172,840
1741	Siraj Al-Athmal Company for importing transportation means and accessories	145,799	172,211	26,412
1742	Alquat alzarqa Company for importing welding supplies and workshop equipment	186,693	171,627	-15,066
1743	Al-Imtiaz Al-Akhira Company for importing foodstuffs	0	171,600	171,600
1744	Alhandesyia factory for manufacturing metal crafts and equipping hangars	0	171,292	171,292
1745	Al-Rabie Company for the manufacture of paints and pastes	531,330	171,000	-360,330
1746	Alimtiaz aljadida Company for importing transportation means and accessories	0	170,883	170,883
1747	Al-Amal Al-Zaher Food Packaging Company	454,080	170,500	-283,580
1748	Abraj Trading Company for Importing Foodstuffs	0	170,006	170,006

1749	Bashaer Al-Fath Company for importing gold, silver, jewelry and precious metals	601,700	168,785	-432,915
1750	Sama Libya aljidida Company for Importing Foodstuffs and Fresh Fruits	0	167,820	167,820
1751	Aleaqariat alhaditha Company for importing building materials, sanitary materials and accessories	3,321,428	167,758	-3,153,670
1752	Alhuruj alliybia Company for importing transportation means and accessories	284,162	167,377	-116,785
1753	Alfaneyia company for importing medical equipment	97,877	166,611	68,734
1754	Al Nahda Factory for Prefabricated Housing Manufacturing	329,460	165,880	-163,580
1755	Esteel aldwalia Steel Industries Company	493,695	164,290	-329,405
1756	Al-Rayhan alhadita Company for importing foodstuffs, fresh fruits, livestock and meat	0	161,140	161,140
1757	Al-Tayeb Feed Industry Company	0	160,716	160,716
1758	Al-Amal Al-Mutaliq Company for Plastic and Aluminum Industries	128,151	160,667	32,516
1759	Altandim almiemari company for aluminum works	214,012	159,612	-54,400
1760	Biladi Al-Khair Food Industries Company	128,269	158,573	30,304
1761	Ithmar Company for importing agricultural machinery, supplies and spare parts	45,840	155,461	109,621
1762	Al-Wafa Al-Safi Company for importing cars, machinery and their spare parts	0	154,977	154,977
1763	Al-Akil Company for Importing Foodstuffs	0	154,126	154,126
1764	Ittihad Libya Company for Importing and Distributing Furniture	0	153,857	153,857
1765	Majmueat aleadiaat alduwalia Company for importing transportation means and accessories	0	153,437	153,437
1766	Alwaha aqljadida Company for Importing Foodstuffs	0	153,180	153,180
1767	Al-Baidaa alhadeta Company for importing veterinary medicines and serums	0	152,195	152,195
1768	Majmueat alkhibrat landima Company for central air conditioning systems, accessories, and all electromechanical works	0	150,992	150,992
1769	Almutahaida Paints Factory	274,274	150,700	-123,574
1770	Alaba factory, dairy industry and its derivatives	0	150,495	150,495
1771	Rajab Ibrahim Al Haj Ahmed clothing factory	0	150,460	150,460
1772	Tamasi alalamia Food Industries Company	0	149,812	149,812
1773	Al-Ishaqaq Plastic Industries Company	157,781	149,175	-8,606
1774	Al-Jafara Food Industries Company	0	148,176	148,176
1775	Casa Libya Company for importing food supplies	0	146,753	146,753
1776	Al-Andalus Ice Cream Manufacturing Company	0	146,680	146,680
1777	Al-Akeed Al-Akeed Medical Services Company	0	146,230	146,230
1778	Al-Awras Trading Company for importing foodstuffs, livestock and meat	0	145,100	145,100

1779	North Africa Company for Importing Medicines and Medical Equipment Limited Liability	108,977	144,896	35,919
1780	Al-Yaqout Plastic Industries Company, affiliated with Al-Madina Misrata Holding Company	0	144,840	144,840
1781	Al-Rasana Company for importing heavy machinery and equipment, their supplies and spare parts, and factory and warehouse equipment and supplies	0	144,200	144,200
1782	Aber Al Barari Company for importing transportation means and accessories	0	144,060	144,060
1783	Almajmueat almutakamilaCompany for Importing Foodstuffs	0	143,844	143,844
1784	Alhawafir aldhahabia Company for importing agricultural machines and their spare parts	0	143,500	143,500
1785	Alalmiya alkubra company for importing medicines and medical preparations	206,930	143,259	-63,671
1786	Al-Tawakol Company for importing household and electrical materials	0	142,968	142,968
1787	Al Bustan Al Raqi Company for Importing Foodstuffs	0	142,000	142,000
1788	Al Shorouk Libyan Poultry Breeding and Hatching Company	0	141,071	141,071
1789	Shamal africia Company for importing foodstuffs, livestock and meat	0	139,968	139,968
1790	Al-Mustaned Al-Rasekh Company for Importing Foodstuffs	160,600	139,685	-20,915
1791	Rawaa Al-Ebtikar Company for importing food supplies and fresh fruits	0	139,338	139,338
1792	Al-Mujaddid Company for importing home and office furniture	0	139,000	139,000
1793	Dari Company for importing electrical and non-electrical appliances and materials, their spare parts and electronic devices	379,607	138,686	-240,921
1794	Sanafi Company for importing electrical and non-electrical appliances and their spare parts	0	138,682	138,682
1795	Adrar Libya Company for importing cleaning materials, decorative materials, and hardware	0	138,248	138,248
1796	Almuta'asilat alliybia Company for Agricultural and Livestock Production, Development and Investment	0	138,190	138,190
1797	Al-Tariaq Al-Jadeed Company for importing medical equipment, medicines, medical preparations, and maternal and child supplies	0	137,972	137,972
1798	Crystal alamia company for the manufacture of paint and its supplies	0	136,182	136,182
1799	Nawar Food Industries Company	1,015,810	134,538	-881,272
1800	Jawharat Al-Um Company for importing maternal and child supplies	148,575	134,500	-14,075
1801	Altatawur alziraeiu Company for importing agricultural machinery, supplies and spare parts	0	133,208	133,208
1802	Alkusuba Company for Importing Fertilizers	318,763	132,900	-185,863

1803	Almazarie alhadithaCompany for importing agricultural machinery, supplies and spare parts	0	132,300	132,300
1804	Aseel Al-Khair Company for Importing Foodstuffs	0	131,418	131,418
1805	Al-Bahr Al-Kabeer Company for Importing Electrical Materials	0	130,358	130,358
1806	Al Maharah alalamia Company for Importing Foodstuffs	0	130,000	130,000
1807	Al-Ertiqaa Medical Company for importing medicines, medical preparations, and maternal and child supplies	0	129,580	129,580
1808	Kairouan aljadida Furniture Import Company	0	128,922	128,922
1809	Al-Rahma Factory for manufacturing aluminum doors and windows	255,939	128,614	-127,325
1810	Al-Fayrouz Company for Importing Foodstuffs, a joint-stock company	0	128,465	128,465
1811	Eitr alsanawbar Company for importing cleaning and decorative materials	278,371	128,166	-150,205
1812	Magmuet alfakhama Group Company for importing clothes and textiles	175,311	127,792	-47,519
1813	Azhar Al Rabeeh Paper Tissue Manufacturing Company is a limited liability company	175,000	126,400	-48,600
1814	Taziz Company for Building Materials Industry	3,703,822	126,028	-3,577,794
1815	Quat alrayah Company for importing machinery, heavy equipment, and factory and workshop equipment	0	125,859	125,859
1816	Al-Amal Company for the manufacture of plastics and their derivatives	0	125,450	125,450
1817	Mansoura Furniture Import Company	208,561	124,530	-84,031
1818	Al-Riyadah Company for Sponge and Mattresses Manufacturing	0	124,400	124,400
1819	Dar Al-Technah Company for importing communications and information technology supplies	0	124,129	124,129
1820	Al-Hadaf asaidalia Company for importing medicines, medical preparations, and maternal and child supplies	131,249	123,868	-7,381
1821	Alliybiat almutakhasisa company for importing chemicals and agricultural supplies	106,504	123,290	16,786
1822	Al-Barina Company for importing medicines, equipment, supplies, laboratories, medical preparations, mother and child products	0	122,157	122,157
1823	Al-Sanwan Al-Jadeed Company for importing foodstuffs, livestock and meat	80,443	122,010	41,567
1824	Al-Kafi Company for importing medicines, medical equipment, and maternal and child supplies	96,350	121,464	25,114
1825	Hot Zones Company for importing medicines and medical equipment	122,526	120,166	-2,360
1826	Strin Company for importing electrical and non-electrical appliances, spare parts, electronic devices and salt	0	119,456	119,456

1827	Mian alhadita Company for importing foodstuffs, livestock and meat	100,397	118,877	18,480
1828	Agadir alshreq Company for Importing Foodstuffs, Livestock and Meat	0	118,700	118,700
1829	Sama Al-Andalus Company for importing and distributing medicines	271,562	118,002	-153,560
1830	Al-Ibriq Al-Dhahabi Company for importing household materials	149,988	117,175	-32,813
1831	Al-Talaiah altibia Company for importing medical equipment and supplies	0	116,720	116,720
1832	Dar Al-Bunyan Decoration Works Company	0	115,819	115,819
1833	Khairat almutwaest alalmia Company for importing foodstuffs, livestock and meat	561,295	114,956	-446,339
1834	Al-Abar aldawlia Oil Services Company is a subsidiary of NATCO Group for Trading and Investments Holding Company	287,335	114,885	-172,450
1835	SR Maintenance Services and Environmental Solutions Company	0	114,255	114,255
1836	Al-Dakka sehia Company for importing orthopedic devices, equipment and medical supplies	541,956	114,091	-427,865
1837	Bayader Al-Naama Food Industries Company	479,877	113,732	-366,145
1838	Al-Jazeera Al-Kubra Company for the manufacture of aluminum and plastic windows	0	113,358	113,358
1839	Alem zein Food Industries Company	0	112,725	112,725
1840	Almuzare alibe Poultry Company	718,402	112,352	-606,050
1841	Aras Company for importing building materials, sanitary materials and accessories	0	112,055	112,055
1842	Al-Bustan Al-Awal Company for Importing Foodstuffs	169,500	111,482	-58,018
1843	Al-Manar Food Industries Company	0	111,396	111,396
1844	Al Hadaf Al Sami Company for importing household and electrical materials	343,102	111,319	-231,783
1845	Wadi Nalut Company for bottling water, beverages and foodstuffs	0	111,000	111,000
1846	Alamwag alhadita Company for importing building materials, sanitary materials and accessories	0	111,000	111,000
1847	Magma alfardous Company for importing electronic, electrical and non-electrical devices and their spare parts	0	110,000	110,000
1848	Afia alhadita Company for importing restaurant and cafe equipment and supplies	0	109,906	109,906
1849	Alfakhama aljadida Company for importing building materials, sanitary materials and accessories	0	109,110	109,110
1850	Al-Riyadah Al-Kubra Company for importing modern cars	77,563	108,627	31,064
1851	Almutaluq aliybi Company for importing furniture and its accessories	0	108,159	108,159
1852	Alhayaat aljadidat alula Company for importing home and office furniture	0	108,105	108,105

1853	Al-Andalus Home Company for Importing Furniture	0	108,000	108,000
1854	Al Wasl aldwlai Building Materials, Sanitary Materials and Accessories Company Limited	0	108,000	108,000
1855	Alabidae almutataer Company for Importing Foodstuffs, Livestock and Meat	0	106,137	106,137
1856	Al-Qasr aldwalia Company for importing agricultural equipment	0	105,002	105,002
1857	Al-Takafu Company for importing building materials and sanitary materials	0	101,975	101,975
1858	Almamoura aljadida Company for Mills, Feeds and Rice Mills	0	100,800	100,800
1859	Shaheen Al-Jabal aldawlia Company for importing building materials	0	100,201	100,201
1860	Al-Sira Al-Tayebah Company for Importing Foodstuffs	298,750	100,000	-198,750
1861	Al-Maeda Al-Tayba Company for importing foodstuffs, livestock and meat	42,609	99,981	57,372
1862	Al-Andalus First Company for Importing Raw Materials	0	99,872	99,872
1863	Al-Rukn Al-Rafi'a Company for Importing Electrical Appliances and Materials, Limited Liability Company	0	98,650	98,650
1864	Qitaf Al Masiyah Steel Industries Company	394,339	98,638	-295,701
1865	Albad aljadid Company for importing car and truck oils and greases	0	98,353	98,353
1866	Decor Company for importing building materials, sanitary materials and accessories, affiliated with Al-Madina Misrata Holding Company	128,758	98,246	-30,512
1867	Al-Jawhara aldwalia Company for importing foodstuffs, livestock and meat	417,249	97,798	-319,451
1868	Nujum alghidha' alliybi Company for importing foodstuffs	0	97,472	97,472
1869	Al-Zajel Company for importing foodstuffs, livestock and meat	0	96,780	96,780
1870	Qosoukra Company for importing foodstuffs, meat and livestock	0	96,000	96,000
1871	Sarh Misrata Company for importing transportation means and accessories	0	93,050	93,050
1872	Zad Al Baraka Company for Importing Foodstuffs	54,000	92,800	38,800
1873	Aldwalia tarabules Educational Services Company	0	92,750	92,750
1874	Namariq Al-Khair Company for importing decorative materials, hardware, and cleaning materials	262,996	92,512	-170,484
1875	Al-Meeza aldawlia Company for importing building materials	111,473	92,000	-19,473
1876	Anwar Al-Tayef Company for importing electrical materials	0	89,700	89,700
1877	Matar Ghaim Company for importing foodstuffs, livestock and meat	0	89,378	89,378
1878	The leading group company for manufacturing cups and cafe supplies	435,225	89,100	-346,125
1879	Sahara Arabia Company for importing smart, electronic and electrical devices and their accessories	0	88,500	88,500
1880	Modern Age Company for importing foodstuffs, livestock and meat	0	86,811	86,811

1882	Africa Window Company for importing foodstuffs, livestock and meat	1,738,503	86,400	-1,652,103
1883	Mada'in Sheba Company for importing foodstuffs, livestock and meat	271,300	86,292	-185,008
1884	Africa Gate Company for importing transportation means and accessories	0	86,000	86,000
1885	Tarablues alalmiya Company for Importing Foodstuffs	0	85,523	85,523
1886	Alruken aljadid Company for importing building materials and sanitary materials	0	85,500	85,500
1887	Al Douma Company for importing cars and their spare parts	307,152	83,339	-223,813
1888	Qasr Al Fan Furniture Import Company	0	82,508	82,508
1889	Sakhrah Ghat Company for importing building materials, sanitary materials and accessories	895,687	82,387	-813,300
1890	Amaq Al Mediterranean Company for importing building materials and sanitary materials	0	82,197	82,197
1891	Altuyur allaamiea Poultry Breeding Company	155,600	81,480	-74,120
1892	Al-Majdoub Factory manufactures car exhaust parts	0	81,350	81,350
1893	Rabieh Company for importing foodstuffs, livestock and meat	0	81,200	81,200
1894	Al Bustan Food Industries Company	109,413	80,500	-28,913
1895	Al-Asal tibia Company for disinfection, sterilization and infection control services	0	78,731	78,731
1896	Alem aljadid Company for importing foodstuffs, livestock and meat	1,995,678	78,000	-1,917,678
1897	Falcon Company for Importing Foodstuffs	0	77,350	77,350
1898	Al-Shahed Al-Mumayaz Company for importing food supplies	0	77,000	77,000
1899	Bin Sulaiman Company for importing carpets and furnishings	121,250	76,598	-44,652
1900	Trans-Saharan Communications and Informatics Company	0	74,500	74,500
1901	Majmueat almaealij Company for importing insulating materials	0	73,995	73,995
1902	Rubia Company for importing medical equipment and supplies	307,319	73,736	-233,583
1903	Al Mazari Company for importing foodstuffs, livestock and meat	0	72,420	72,420
1904	Dar tarablues Company for importing clothing, textiles and leather goods	115,965	72,365	-43,600
1905	Alrufiq aljudd Company for Importing Livestock and Meat	1,530,571	72,200	-1,458,371
1906	Al-Oud Al-Tayeb Company for importing decorative materials, hardware, and cleaning materials	0	71,891	71,891
1907	Tabket Company for importing electrical and household materials	0	71,774	71,774
1908	Al-Hasad Company for poultry breeding, agricultural and animal production	0	71,699	71,699
1909	Al-Tafawuq Company for importing clothing, textiles and leather goods	0	71,543	71,543
1910	Alkala alalyia Company for importing veterinary medicines and serums	39,550	71,025	31,475
1911	Rawasi Al Sahara Company for importing oils, greases, transportation means and their accessories	194,679	70,827	-123,852

1912	Alkafa'at alfayiqa Company for Installation and Maintenance of Electrical and Mechanical Equipment, Limited Liability	298,850	70,350	-228,500
1913	Qitaf Company for importing medical equipment, medical preparations, and maternal and child supplies	0	70,221	70,221
1914	Quraish Company for Importing Building Materials	112,850	70,000	-42,850
1915	Misk Al-Ghaba Company for importing foodstuffs and livestock	0	69,575	69,575
1916	Fadaa Libya Company for Tourism Services	337,374	69,315	-268,059
1917	Aletegah alawel Company for importing agricultural supplies	0	67,970	67,970
1918	Al-Hayat Al-Afdal Company for importing cleaning materials	0	67,725	67,725
1919	Al-Tilal Company for Paper Manufacturing and Printing Supplies	0	67,640	67,640
1920	Al-Mashareq aldawlia Company for importing machinery, heavy equipment, supplies and spare parts	0	66,613	66,613
1921	Aqar Oil Services Company	0	66,000	66,000
1922	Al Rabie aldawlia Company for importing maternal and child supplies	0	65,975	65,975
1923	Al-Bardi Company for the manufacture of soft and healthy paper	61,260	64,925	3,665
1924	Al-Hafd Al-Muthmar Company for the manufacture of PVC	0	64,512	64,512
1925	Alaem almutahed Technology Systems Company	0	64,150	64,150
1926	Nibras albina' alhadith Company for importing building materials, sanitary materials and accessories	0	63,835	63,835
1927	Nebras Modern Building Company for importing building materials, sanitary materials and accessories	0	63,264	63,264
1928	Al Nasiriyah Company for importing medical equipment, medicines, medical preparations, and maternal and child supplies	0	63,069	63,069
1929	Tilal tebia Company for importing medical equipment, medicines, medical preparations, and maternal and child supplies	0	63,050	63,050
1930	Fonas Libya Company for importing and selling furniture and its accessories	0	62,732	62,732
1931	Ayadi Al-Rowad Company for bottling and packaging detergents	0	62,200	62,200
1932	Qalb almutawasit aldihbi Company for importing foodstuffs, livestock and meat	0	61,627	61,627
1933	Mansoura Company for manufacturing, distributing and trading all cleaning materials	0	60,415	60,415
1934	Mashafi Company for importing medicines, medical equipment and supplies	0	60,293	60,293
1935	Al Watan Company for importing decorative materials, hardware, and cleaning	0	58,780	58,780
	materials			

1937	Al-Aseel Factory for Manufacturing Aluminum Doors and Windows	0	58,131	58,131
1938	Modern Distinguished Group Company for importing foodstuffs, livestock and meat	0	58,080	58,080
1939	Taiba aldawlia Company for importing furniture and accessories	0	57,812	57,812
1940	Altanmiat alliybia Company for the Production of Animal and Agricultural Production Supplies LLC	0	57,812	57,812
1941	Alebtsama Al-Safia Company for Importing Medical Equipment	112,030	57,699	-54,331
1942	Majmuet qara Libya Company for importing transportation means, accessories and spare parts	342,384	57,668	-284,716
1943	Al-Bayader Al-Jadeeda Company for importing home and office furniture	0	56,950	56,950
1944	Massa aldahabia Company for the manufacture of sponge and mattresses	0	56,356	56,356
1945	Swaim Company for importing transportation means and accessories	93,220	56,246	-36,974
1946	Kandy Company for importing foodstuffs, livestock and meat	620,400	55,800	-564,600
1947	Al-Nahi leading company for importing foodstuffs	0	55,185	55,185
1948	Tarsin Al-Awwal Furniture Importing Company	0	55,007	55,007
1949	Al-Tawam Company for importing medical equipment, medicines, medical preparations, and maternal and child supplies	0	54,513	54,513
1950	Al-Raqqa Company for importing sports equipment and clothing	0	54,025	54,025
1951	Al-Buraq aldwalia Company for importing transportation means, oils and their accessories	0	53,938	53,938
1952	Almarai Al Naameh Company for flour mills, feed industry and rice mills	1,570,530	52,695	-1,517,835
1953	Al Sharara Company for importing building and sanitary materials	0	52,100	52,100
1954	Al Dhabi Food Industries, Mills, Feed Mills and Rice Mills Company	615,447	51,013	-564,434
1955	Al-Mashhar Company for importing building materials, sanitary materials and accessories	0	50,636	50,636
1956	Safenet algeda Company for Importing Foodstuffs	967,050	50,270	-916,780
1957	Masaya Al-Sham Baking and Sweets Company	0	50,060	50,060
1958	Alnagem aldahabe Company for importing medical equipment and supplies	74,660	50,000	-24,660
1959	Almutehda Company for Importing Games and Sports Equipment	0	48,896	48,896
1960	Al-Anwaf Al-Jadeeda Company for importing transportation means, spare parts, tires, oils, and all their accessories	172,338	48,200	-124,138
1961	Albehafr alsabaa Company for importing foodstuffs, livestock, meat, vegetables and fruits	182,510	47,556	-134,954
1962	Nahj Al-Khair Company for importing foodstuffs, livestock and meat	0	47,104	47,104

1963	Al-Kaffaa Agricultural Company for importing agricultural machinery, supplies and spare parts	58,864	47,091	-11,773
1964	Sanabel Al-Andalus Company for importing foodstuffs	80,555	46,954	-33,601
1965	Oya aldawlia Company for importing medical equipment and supplies	160,150	46,575	-113,575
1966	Alibya almutakamela Oil Services Company	0	46,466	46,466
1967	Bawabat Al Sharq Company for Importing Raw Materials	0	45,938	45,938
1968	Jawaher Sabratha Company for importing foodstuffs, livestock and meat	0	45,791	45,791
1969	Alpha Chemical Industries Company	0	45,750	45,750
1970	Jinan Al-Wadi Food Industries Company	0	45,000	45,000
1971	Lebda Cleaning Materials Manufacturing Company	0	44,880	44,880
1972	Shalmal africa alalmia Company for electrical and non-electrical appliances and materials, their spare parts and devices	2,031,830	44,400	-1,987,430
1973	Ghaida Company for Importing Chemicals	0	44,360	44,360
1974	Al-Argan Food Import Company	0	43,800	43,800
1975	almasder alawel company for importing raw materials	1,253,231	43,750	-1,209,481
1976	Badr Company for Paper Products Manufacturing and Printing	0	43,750	43,750
1977	Farm Company for importing agricultural machinery, supplies and spare parts	25,644	42,952	17,308
1978	Jwada Products Company for Importing Foodstuffs	298,642	42,642	-256,000
1979	Al-Raqi Al-Jadeed Building Company for importing building and sanitary materials and their accessories	221,670	42,390	-179,280
1980	Al-Reyadah alalmia alula Company for importing grains, seeds, fodder and agricultural supplies	0	41,988	41,988
1981	Al-Ahyaa Company for general cleaning, pest control, landscaping and catering services is a joint stock company	0	41,460	41,460
1982	Al-Sadeed Company for Importing Foodstuffs	0	41,443	41,443
1983	Alzai alwatane Company for importing foodstuffs, livestock and meat	0	40,654	40,654
1984	Al-Durar Company for importing maternal and child supplies	94,890	40,420	-54,470
1985	Al-Wafa Chemical Industries Company	209,690	40,200	-169,490
1986	Bawabet albena Gate Company for the manufacture of aluminum and PVC	0	40,080	40,080
1987	Mizran Company for importing electrical and non-electrical equipment and their spare parts	0	40,000	40,000
1988	Bait altham Company for importing foodstuffs	0	39,502	39,502
1989	Al-Istabraq Al-Dhahabi Company for importing raw materials	102,000	38,900	-63,100

1990	Darb Al-Imtiaz Company for importing means of transportation and their accessories	33,557	37,338	3,781
1991	Arees alalmiya Company for Importing Foodstuffs	0	36,300	36,300
1992	Hadir Al Wadi Company for importing foodstuffs, livestock and meat	835,757	36,000	-799,757
1993	Al Rawafed Al Arabiya Company for importing workshop and factory equipment, various means of transportation, and other parts	0	35,550	35,550
1994	Elegant Company for the manufacture of chocolate and sweets	185,877	34,896	-150,981
1995	Al-Oula Company for the manufacture of trailers and truck bodies	0	34,780	34,780
1996	Norseen Company for Importing Medical Equipment	18,618	34,405	15,787
1997	Karzaz aldawlai Company for importing transportation means and accessories	0	33,558	33,558
1998	Al-Allama alula Company for importing medical equipment, medicines, medical preparations, and maternal and child supplies	0	33,082	33,082
1999	Al-Mesbar aldawlia Company for Communications and Information Technology	0	32,700	32,700
2000	Al-Maafah Medical and Health Services Company	0	32,653	32,653
2001	Ard Al-Khairat Al-Oula Company for importing foodstuffs, livestock and meat	0	31,104	31,104
2002	Al-Wadaq aldawlia Company for Importing Foodstuffs	0	30,500	30,500
2003	Al-Sabaa Company for importing clothes, shoes and leather goods	0	30,330	30,330
2004	Marmara alibya Company for Importing Foodstuffs	0	30,040	30,040
2005	Sahn alfede algahabia Company for importing foodstuffs, livestock and meat	0	29,374	29,374
2006	Tribulus Insurance Brokerage and Reinsurance Services Company	0	29,227	29,227
2007	Al-Sadara Company for importing medical equipment and supplies	0	29,109	29,109
2008	Dougal aldawalia Oil Services Company	0	29,057	29,057
2009	Shihana Company for importing cleaning materials, perfumes and decorative materials	0	28,347	28,347
2010	Altaqnia altalathiya Company for importing agricultural machinery and supplies	0	28,088	28,088
2011	Jewel of the Great Desert Company for importing poultry farm spare parts and supplies	0	28,024	28,024
2012	Al-Aman aldwalia Company for marketing oil, gas and all fuels	0	28,023	28,023
2013	Cement Tobacts Company for the manufacture of concrete mixtures	0	27,945	27,945
2014	Asdaf Company for importing building materials, sanitary materials and accessories	0	27,055	27,055
2015	Alhelala alibi Medical Company for importing medical equipment	25,144	26,325	1,181
2016	Al Adwaa Al Lamea Company for importing transportation means and accessories	36,293	26,303	-9,990
2017	Al-Tahadin Paper Industries Company	0	26,265	26,265

2018	Al Majd Factory manufactures plastic bags	0	25,150	25,150
2019	Naya Company for importing building materials and supplies	0	25,000	25,000
2020	Al-Rehan Company for importing medical equipment, medicines, medical preparations, and maternal and child supplies	463,561	21,222	-442,339
2021	Taiba Company for Importing Foodstuffs	0	21,086	21,086
2022	Alkubra alhadita Company for Feed Industry	1,726,250	20,625	-1,705,625
2023	Al-Maddad Company for the manufacture of sponge, its supplements and supplies	0	20,150	20,150
2024	Daqqa Al-Fardous Company for importing foodstuffs, livestock and meat	371,933	19,000	-352,933
2025	Queen of the Sea Company for importing building materials, sanitary materials and accessories	0	18,900	18,900
2026	Al-Rafi Al-Arabi Company for importing foodstuffs, livestock and meat	0	17,947	17,947
2027	Al-Alous Medical Services Company	0	16,935	16,935
2028	Al-Bahar aldawlia Company for Importing Medical Equipment	2,111,600	16,250	-2,095,350
2029	Emaar almutawset Company for importing building materials, sanitary materials and accessories	0	16,119	16,119
2030	Sawaed Al-Quwa Company for importing heavy equipment and machinery	1,046,573	16,091	-1,030,482
2031	Al-Hamad Company for Manufacturing Mobile Housing Units	0	15,327	15,327
2032	Al-Tarzi alibi Company for importing clothes, textiles, shoes and leather goods	0	13,726	13,726
2033	Al-Ataa Al-Raqi Company for importing clothes, textiles and leather goods	0	12,837	12,837
2034	High Class Communications and Technology Company	0	11,966	11,966
2035	Al-Deqqa Company for the manufacture of feed and its derivatives	0	10,800	10,800
2036	Almahsul alakhdar Company for Agricultural and Animal Investment	43,653,670	0	-43,653,670
2037	Almahsul alakhdar company for rice mills, food industries, flour milling and its derivatives	42,489,790	0	-42,489,790
2038	Darifat aljadida Company for importing electrical and non-electrical appliances, spare parts and electronic devices	34,578,490	0	-34,578,490
2039	Al Sanabel Company for Food Industries, Mills and Rice Mills	32,852,312	0	-32,852,312
2040	Sanabel Al-Sohol Company for the manufacture of juices and beverages	31,069,000	0	-31,069,000
2041	Sanabel Al Mahabah Company for the manufacture of flour, wheat and fodder	29,389,454	0	-29,389,454
2042	Al-Murjan Al-Dhahabi Company for Importing Electrical Materials	27,949,114	0	-27,949,114
2043	Alnahr alabyad Company for Dairy Industry and Derivatives	27,132,450	0	-27,132,450
2044	Al-Ataa Al-Zahir Company for the manufacture of paper and plastic cups	26,698,897	0	-26,698,897
2045	Al-Sanad Al-Mateen Company for importing raw materials	26,643,840	0	-26,643,840

2046	Rawnaq Al-Hayat Company for importing medical equipment	25,324,989	0	-25,324,989
2047	Almazarie alafriqiu Foodstuff Industry Company	25,190,775	0	-25,190,775
2048	Iwan Al-Mustaqbal Company for Paper and Cardboard Industries	24,423,679	0	-24,423,679
2049	Fadaa Al-Sorour Company for importing medical equipment	23,685,471	0	-23,685,471
2050	Alhisad alealamiu alawl Company for Mills and Feeds	23,350,000	0	-23,350,000
2051	Al-Mustamidah Al-Bahira Company for importing foodstuffs, livestock and meat	23,246,579	0	-23,246,579
2052	Ayqunat aleasima Company for the manufacture of juices and soft drinks	23,045,842	0	-23,045,842
2053	Awal aljadidaCompany for Importing Medical Equipment	22,724,197	0	-22,724,197
2054	Badr Misrata Import, Livestock and Meat Company	21,405,966	0	-21,405,966
2055	Al-Med Al-Aali Company for importing raw materials	21,248,284	0	-21,248,284
2056	Enjazal saba Company for Flour and Feed Industry	21,219,000	0	-21,219,000
2057	Almajarra Al-Mutalaqa Company for the manufacture of flour, fodder, and rice mills	20,543,744	0	-20,543,744
2058	Aldafniyah Company for Food Industries, Rice Mills, and Refining and Packing of Vegetable Oils	19,772,500	0	-19,772,500
2059	Alwaad Al-Safi Company for the manufacture of office and home furniture	19,694,738	0	-19,694,738
2060	Aldiqat almutakamila company for steel and plastic industries	19,552,746	0	-19,552,746
2061	Houd Al-Kawthar Company for the manufacture of dairy products and its derivatives	18,763,297	0	-18,763,297
2062	Falcon Pack Company for manufacturing food packaging materials	18,269,153	0	-18,269,153
2063	Thiqat almurabiy Company for raising and slaughtering poultry	17,979,184	0	-17,979,184
2064	Alam Dar Food Industries Company	17,135,426	0	-17,135,426
2065	Al-Mumayaz Al-Hadith Company for Paper and Cardboard Industry	17,013,255	0	-17,013,255
2066	Almadhaq alraayie Company for the manufacture of juices and drinks	16,920,000	0	-16,920,000
2067	Al-Rimal Al-Mumayaz Company for Food Industries, Mills and Rice Mills	16,871,075	0	-16,871,075
2068	Defaf Al-Hammam Company for importing agricultural machinery, supplies and spare parts	16,576,887	0	-16,576,887
2069	Qemat Al-Injaz Company for manufacturing and assembling electronic and electrical devices and software	15,697,252	0	-15,697,252
2070	Al-Hikma Al-Nasaa Al-Oula Company for importing medical equipment	15,468,146	0	-15,468,146
2071	Amjad Al Sahel Company for importing electrical and non-electrical devices and materials and their spare parts	15,078,651	0	-15,078,651
2072	Al-Yusr Al-Sata Company for bottling and purifying mineral water and soft drinks	14,869,750	0	-14,869,750
2073	Toledo Food Industries Company	14,677,282	0	-14,677,282

2074	Al-Marstan Company for Importing Medical Equipment	14,535,368	0	-14,535,368
2075	Al-Wedad Company for importing foodstuffs, livestock and meat	14,479,984	0	-14,479,984
2076	Zajil Paper and Cardboard Industries Company	14,437,601	0	-14,437,601
2077	Dream Al Hayat Food Industries Company	14,400,001	0	-14,400,001
2078	Khairat Al Sahel Company for importing livestock and meat	13,560,250	0	-13,560,250
2079	Altatawur altibiyu Development Company for medical equipment	13,535,907	0	-13,535,907
2080	Beta Company for Mills, Feed, Rice Mills and Derivatives	13,231,452	0	-13,231,452
2081	Zahrat Al Salam Company for Importing Good Equipment	12,609,044	0	-12,609,044
2082	Al-Riyada Al-Alia Company for the manufacture of home and office furniture	12,393,428	0	-12,393,428
2083	Manarat Al-Gharb Foodstuff Industry Company	11,689,000	0	-11,689,000
2084	Al Alali Company for Food Industries, Mills and Rice Mills	11,342,418	0	-11,342,418
2085	Al-Takamul Al-Afdal Company for importing agricultural machinery, supplies and spare parts	11,177,235	0	-11,177,235
2086	Al Moasher Company for importing medical equipment, medical preparations, and maternal and child supplies	11,043,761	0	-11,043,761
2087	Luminous Pearl Company for importing electrical and non-electrical devices, materials, spare parts and electronic devices	11,026,115	0	-11,026,115
2088	Alwiqayat altaeqimiaCompany for the manufacture of cleaning materials	10,785,200	0	-10,785,200
2089	Al-Waad Al-Tayeb Company for the manufacture of electronic and electrical devices	10,512,457	0	-10,512,457
2090	Al-Badil Al-Medat Company for importing electrical and non-electrical devices and materials and their spare parts	10,369,945	0	-10,369,945
2091	Al-Mutamiz Company for the manufacture of electronic devices	9,858,848	0	-9,858,848
2092	Takenis aldawlia Company for importing medical equipment	9,551,981	0	-9,551,981
2093	Almuharikat alyabaniaCompany for importing transportation means and accessories	9,526,800	0	-9,526,800
2094	Alkhalijia Company for Food Industries, Mills and Rice Mills	9,449,900	0	-9,449,900
2095	Shamal alqara Company for Furniture, Doors and Windows Manufacturing	9,379,513	0	-9,379,513
2096	Alhadayiq aldhahabia Company for Agricultural and Animal Investment	9,309,019	0	-9,309,019
2097	Nahdet Libya Company for Agricultural and Livestock Investment	9,051,485	0	-9,051,485
2098	Al Yamamah Company for Importing Tobacco, Cigarettes and Their Accessories	8,888,285	0	-8,888,285
2099	Wajah Libya Company for importing cleaning materials	8,685,000	0	-8,685,000
2100	Al-Bahira almutahida Food Industries Limited Liability Company	8,550,000	0	-8,550,000

2101	Ender Al-Oula Company for importing electrical and non-electrical appliances, spare parts and electronic devices	8,544,690	0	-8,544,690
2102	Arwa Al Mumayya Company for Food Industries	8,481,600	0	-8,481,600
2103	Al-Hadba Company for Feed Industry	8,375,450	0	-8,375,450
2104	Etijah International Summit Company for Importing Foodstuffs	8,252,160	0	-8,252,160
2105	Qasr Al Shoala Company for Importing Medical Equipment	8,235,606	0	-8,235,606
2106	Alaistithmar aljadid Company for importing raw materials	8,152,893	0	-8,152,893
2107	Nafeda Africa Company for importing electrical and non-electrical devices and materials and electronic devices	7,998,021	0	-7,998,021
2108	Al-Adghal Company for importing fodder, agricultural supplies and spare parts	7,885,045	0	-7,885,045
2109	Alasdiqa Factory for Plastic Industries	7,576,639	0	-7,576,639
2110	Taj Al Salam Company for importing medical equipment	7,529,061	0	-7,529,061
2111	Sidra aloula Company for manufacturing building materials and iron industries, manufacturing pipes and tanks, and equipping factories	7,290,373	0	-7,290,373
2112	Al Rakaez aloula Company for Importing Medical Equipment	7,241,880	0	-7,241,880
2113	Nabd Al-Kitab Company for importing stationery and books	7,128,810	0	-7,128,810
2114	Alkhuyul albayda'Company for Feed Industry and Mills	7,101,261	0	-7,101,261
2115	Wadi Be Company for the manufacture of feed and agricultural supplies	7,054,900	0	-7,054,900
2116	High Efficiency Company for the manufacture of electronic and electrical devices	6,768,977	0	-6,768,977
2117	Al-Atheer Al-Awal Company for importing medical equipment	6,659,929	0	-6,659,929
2118	Al-Reef aldawlia Company for Mills, Feed, Rice Mills and Derivatives	6,642,976	0	-6,642,976
2119	Al-Ayadi Al-Dahabiya Company for Mills and Feed Industry	6,567,500	0	-6,567,500
2120	Shamal alsahra Company for importing building materials and sanitary materials	6,531,624	0	-6,531,624
2121	Darb Al Salam Company for importing medical equipment	6,406,445	0	-6,406,445
2122	Al-Wathiqun Al-Jadeed Company for importing agricultural machinery, supplies and spare parts	6,266,550	0	-6,266,550
2123	Al-Danok Company for importing medicines, medical preparations, and maternal and child supplies	6,218,672	0	-6,218,672
2124	One Million Mobile Company for importing electrical, non-electrical and electronic devices and materials	6,213,050	0	-6,213,050
2125	Sidra Grand United Company for Mills, Feed Mills, Rice Mills and Derivatives	6,153,000	0	-6,153,000
2126	Nabd Al Salam Company for importing medical equipment	6,068,194	0	-6,068,194
2127	Almazraeat alliybiat almutajadida Company for importing agricultural machinery and supplies	6,018,560	0	-6,018,560

2128	Al-Sahel Company for Cleaning Materials Manufacturing	5,965,000	0	-5,965,000
2129	Zain Al-Massa Company for Foodstuffs Manufacturing	5,830,000	0	-5,830,000
2130	Rawad Al-Ataa Company for Foodstuff Industry	5,667,001	0	-5,667,001
2131	Juba aldawlia Company for importing building materials and sanitary materials	5,663,000	0	-5,663,000
2132	Wabel Company for Importing Medical Equipment	5,620,678	0	-5,620,678
2133	Rafal Company for importing medical equipment, medical preparations, and maternal and child supplies	5,611,810	0	-5,611,810
2134	Alnayzak almushie Company for importing building materials, sanitary materials and accessories	5,561,406	0	-5,561,406
2135	Deira Company for importing electronic devices and accessories	5,320,955	0	-5,320,955
2136	Aisdiqa almasa Company for importing building materials	5,150,020	0	-5,150,020
2137	Sibaq alrimalCompany for importing electrical and non-electrical devices and materials and their spare parts	5,135,815	0	-5,135,815
2138	Majmuea aldiwan Company for importing electrical appliances and materials	4,795,704	0	-4,795,704
2139	Rawaq altatwir aljadid Company for importing building materials, sanitary materials and accessories	4,761,033	0	-4,761,033
2140	Khutut almutawasit Company for importing cars and their spare parts	4,742,594	0	-4,742,594
2141	Ealam alaitiqan alawInformation Technology Company	4,685,272	0	-4,685,272
2142	Al-Anara Group Company for Renewable Energy	4,639,250	0	-4,639,250
2143	Alhawatif almutaharika company for importing electronic devices, accessories and spare parts	4,474,459	0	-4,474,459
2144	Namaa Al Sharq Holding Company	4,366,000	0	-4,366,000
2145	Nada Libya Company for Mills and Feed	4,329,611	0	-4,329,611
2146	New Talmitha Company for Importing Household Materials	4,300,000	0	-4,300,000
2147	Fal almutawasit Company for importing foodstuffs, livestock and meat	4,250,168	0	-4,250,168
2148	Masarat Alalm Company for Communications and Information Technology	3,990,526	0	-3,990,526
2149	Delma aldawlia Company for Importing Food	3,853,125	0	-3,853,125
2150	Al Masa Al Farida Company for the manufacture of electronic and electrical devices	3,839,898	0	-3,839,898
2151	Ajwaa Company for Agricultural and Animal Investments	3,773,432	0	-3,773,432
2152	Al-Rakha Company for the manufacture of flour and its derivatives	3,760,000	0	-3,760,000
2153	Al-Thawabet United Company for Information Technology and Communications Systems	3,731,965	0	-3,731,965
2154	Zain Food Industries Company	3,705,000	0	-3,705,000

2155	Al-Sawani Mills and Feed Joint Stock Company	3,580,000	0	-3,580,000
2156	Ashar Company for Importing Medical Equipment	3,576,572	0	-3,576,572
2157	Khutut alghada' almutahidaUnited Lunch Lines Company for importing food supplies, livestock and meat	3,529,523	0	-3,529,523
2158	Aljanup Company for Mills and Feed	3,463,689	0	-3,463,689
2159	Almuharik alyabani Company for importing transportation means and accessories	3,390,425	0	-3,390,425
2160	Al Rakaza Al Oula Company for Building Materials Manufacturing	3,375,056	0	-3,375,056
2161	Carthage Food Industries Company	3,290,779	0	-3,290,779
2162	Belqis Company for importing raw materials	3,284,721	0	-3,284,721
2163	Buroj Al Salam Company for Feed and Flour Manufacturing	3,261,025	0	-3,261,025
2164	Al-Eithar Company for importing household and electrical materials	3,234,181	0	-3,234,181
2165	Quwat Al-Ittihad Company for importing cars and their spare parts	3,231,236	0	-3,231,236
2166	Qaws Al Majara Company for importing building materials	3,207,600	0	-3,207,600
2167	Prima Company for Importing Foodstuffs	3,196,437	0	-3,196,437
2168	Al Badil Al Jadid Company for Importing Electronic Devices	3,163,290	0	-3,163,290
2169	Alsalalim aldhakia Company for Tile Manufacturing	3,122,399	0	-3,122,399
2170	Fada altiqniat Company for importing electronic devices	3,113,390	0	-3,113,390
2171	Altawasul almudi Company for importing building materials, sanitary materials and their accessories	3,006,357	0	-3,006,357
2172	Alabidae alqariyu Company for Importing Foodstuffs	2,996,175	0	-2,996,175
2173	Mumtaz Food Company for importing food materials	2,974,072	0	-2,974,072
2174	Sama Al-Oula Company for the manufacture of feed, flour and rice mills	2,950,000	0	-2,950,000
2175	Electron Oya Company for Computer Services and Information Technology	2,950,000	0	-2,950,000
2176	Qasreen Al-Dawaa Company for importing medical equipment, medicines and medical preparations	2,915,575	0	-2,915,575
2177	Al Baraka Medical Company for Medical Services	2,891,290	0	-2,891,290
2178	That Al-Shateain Company for importing electrical appliances, materials and spare parts	2,834,334	0	-2,834,334
2179	Shahd Al-Khair Al-Damen Company for Importing Foodstuffs	2,822,298	0	-2,822,298
2180	Riad Al-Madina Company for importing transportation means and accessories	2,792,715	0	-2,792,715
2181	Durub Al Namaa Company for the manufacture of building materials, iron and wire drawing industries	2,728,320	0	-2,728,320

2182	Dar Cordoba Company for importing medical equipment, medicines, medical preparations, and maternal and child supplies	2,694,850	0	-2,694,850
2183	Yanbu Degla Company for the manufacture of dairy products and dairy products	2,676,000	0	-2,676,000
2184	Majmueat alwatania Company for Importing Building Materials	2,610,831	0	-2,610,831
2185	Alqiteat aldhahabia Company for the manufacture of fabrics, textiles, clothing and furnishings	2,550,354	0	-2,550,354
2186	Majmueat alwatania almutaheda Company for Importing Electrical Materials	2,533,563	0	-2,533,563
2187	Alnawarat Company for the manufacture of sweets, ice cream and foodstuffs	2,493,731	0	-2,493,731
2188	Sayaarat almutawasitCompany for Importing Transportation Means and Accessories, a joint stock company	2,452,235	0	-2,452,235
2189	Alkheima Al-Oula Company for importing medical equipment, medicines, medical preparations, and maternal and child supplies	2,450,998	0	-2,450,998
2190	Allahhia Company for importing foodstuffs, livestock and meat	2,431,182	0	-2,431,182
2191	Masarat Al-Ajnah Company for Communications and Information Technology	2,403,213	0	-2,403,213
2192	Libya Al-Sharq Company for importing medicines and medical equipment	2,376,000	0	-2,376,000
2193	Taybat Al-Bahr Fishing Company	2,350,030	0	-2,350,030
2194	Asdam Company for Importing Medical Equipment	2,319,972	0	-2,319,972
2195	Alhuriya Factory for making mesh sheets	2,243,605	0	-2,243,605
2196	Almuasafat aldhakiaCompany for General Contracting and Real Estate Investment	2,235,490	0	-2,235,490
2197	Tayseer aldawayiya Company for importing medical equipment, medicines, medical preparations, and maternal and child supplies	2,223,750	0	-2,223,750
2198	Al-Sarraj Al-Aali Company Limited for steel industries and manufacturing of pipes and tanks	2,150,645	0	-2,150,645
2199	Al-Tanara Fishing and Canning Company	2,150,000	0	-2,150,000
2200	Riad Al-Madina Company for Importing Foodstuffs	2,144,472	0	-2,144,472
2201	Al-Rabban International Shipping Agencies Company	2,140,625	0	-2,140,625
2202	Al-Abyar Company for the production of flour and its derivatives	2,100,000	0	-2,100,000
2203	Alhizam alakhdar Company for Feed Importing	2,083,770	0	-2,083,770
2204	Zad Al-Khair Al-Daim Company for the manufacture of food, beverages and water bottling	2,083,770	0	-2,083,770
2205	Material Company for importing foodstuffs, livestock and meat	2,080,181	0	-2,080,181
2206	Al Sanabel Al Mumayaz Company for grinding grains and milling rice	2,075,000	0	-2,075,000
2207	Sahara zliten Cement Industry Company	2,068,505	0	-2,068,505
2208	Alrabie Alawal Company for the production of flour, rice and food industries	2,050,000	0	-2,050,000

2209	Al-Esnad alhandasi Company for the manufacture of building materials	2,000,532	0	-2,000,532
2210	Alaisdiqa aljudud Company for importing agricultural supplies and spare parts	2,000,000	0	-2,000,000
2211	Hilal Food Company for importing livestock and meat	1,953,790	0	-1,953,790
2212	Alhabat aldhahabia Company for rice filtering and grain grinding	1,875,000	0	-1,875,000
2213	Al Buraq Air Transport Company	1,838,841	0	-1,838,841
2214	Alsueud almithal company for importing means of transportation and its accessories	1,800,086	0	-1,800,086
2215	Alwaha Rabianah aldawlia Company for Importing Foodstuffs	1,756,448	0	-1,756,448
2216	Sama Almarai Company for Agricultural and Animal Investment	1,733,000	0	-1,733,000
2217	Kenzi Company for importing medical equipment, medicines, medical preparations, and maternal and child supplies	1,716,104	0	-1,716,104
2218	Al-Zahraa Al-Oula Libyan Company for importing medical equipment and supplies	1,712,735	0	-1,712,735
2219	Almarkaz alliybi Computer Company	1,707,821	0	-1,707,821
2220	Wadi Al Hayat Company for Importing Raw Materials	1,700,366	0	-1,700,366
2221	Al-Fudul Company for importing electronics and household materials	1,662,204	0	-1,662,204
2222	Alwatania Steel Industries Factory	1,638,596	0	-1,638,596
2223	Dar Al-Wafa Company for Importing Foodstuffs	1,634,125	0	-1,634,125
2224	Alwaridat Company for importing foodstuffs, livestock and meat	1,568,000	0	-1,568,000
2225	Atlas alfaniya Company for Food Industries	1,537,500	0	-1,537,500
2226	Al-Rimal Al-Sahih Company for the manufacture of feed and grain grinding	1,512,300	0	-1,512,300
2227	Emaar Al Badia Company for importing building materials, sanitary materials and accessories	1,510,480	0	-1,510,480
2228	Al-Madmouna Company for importing building materials and sanitary materials	1,490,839	0	-1,490,839
2229	Al-Wefaq Al-Mujaddid Company for importing food, dairy and their derivatives	1,480,541	0	-1,480,541
2230	Almustaqbel Company for Manufacturing and Assembly	1,430,287	0	-1,430,287
2231	Fanas Company for printing packaging materials	1,375,600	0	-1,375,600
2232	Alqimat aldhahabiaCompany for Cement Brick Manufacturing	1,368,515	0	-1,368,515
2233	Al-Najma aldawlia Company for importing industrial materials and raw materials	1,355,000	0	-1,355,000
2234	Alsuhul alshamalia Company for importing building and sanitary materials	1,353,307	0	-1,353,307
2235	Aldaem aldawli Company for Contracting and Real Estate Investment	1,343,714	0	-1,343,714
2236	Al-Jidar Company for importing cars and their spare parts	1,334,363	0	-1,334,363
2237	Zar Company for the manufacture of PVC and aluminum	1,322,719	0	-1,322,719

2238	Sama Al Taqadum Factory for manufacturing doors, windows and aluminum handrails	1,322,392	0	-1,322,392
2239	Extreme Sports and Entertainment Company	1,320,000	0	-1,320,000
2240	Marai Al-Batnan Company for Feed Industry	1,320,000	0	-1,320,000
2241	Aljadida Foodstuff Industry Company	1,317,176	0	-1,317,176
2242	Nat Libya Company for importing livestock and meat	1,303,294	0	-1,303,294
2243	Alkhutwat alawly Company for manufacturing insulating panels and materials	1,279,200	0	-1,279,200
2244	Alnasaa Company for Cleaning Materials Manufacturing	1,248,000	0	-1,248,000
2245	Al-Sanad Al-Amin Company for importing medical equipment, medicines, medical preparations, and maternal and child supplies	1,245,734	0	-1,245,734
2246	Rawad Al-Jazeera Company for Importing Foodstuffs, Limited Liability Company	1,221,300	0	-1,221,300
2247	Amwaj Al-Tayef Company for importing electronic and electrical devices	1,212,200	0	-1,212,200
2248	Alghadaq Company for the manufacture of cooling, freezing and air conditioning rooms	1,211,813	0	-1,211,813
2249	Majmuet alamal Company for importing cleaning materials	1,189,821	0	-1,189,821
2250	Tahrir Company for Iron and Steel Industry	1,186,591	0	-1,186,591
2251	Al-Hafza aldawlia Company for importing foodstuffs, livestock and meat	1,175,000	0	-1,175,000
2252	The original Rama company for importing building materials, sanitary materials and accessories	1,174,588	0	-1,174,588
2253	New World Company for Importing Foodstuffs	1,152,287	0	-1,152,287
2254	Tandemira Steel Industries Company	1,130,600	0	-1,130,600
2255	Alaruqa almutaqadima  Company for Importing Clothes, Textiles and Leather Goods	1,125,429	0	-1,125,429
2256	Alaemar alhaditha Company for the manufacture of building materials, cement and bricks	1,107,600	0	-1,107,600
2257	Al Khairat Libya Company for Foodstuffs Manufacturing	1,100,000	0	-1,100,000
2258	Abu Al-Tafel Agricultural Services Company	1,075,143	0	-1,075,143
2259	Kayan Al-Teb Company for importing medical equipment, medicines, and maternal and child supplies, affiliated with Kayan Holding Company	1,057,998	0	-1,057,998
2260	Lebda almahalia Company for importing electrical appliances, materials, spare parts, electronic devices and accessories	1,057,080	0	-1,057,080
2261	Neon alibiya aldawlia Company for Importing Foodstuffs	1,056,380	0	-1,056,380
2262	Rateel Al Jabal Company for General Contracting and Real Estate Investment	1,055,700	0	-1,055,700

2263	Bayt almueadaat Company for importing electrical and non-electrical devices and materials and their spare parts	1,051,198	0	-1,051,198
2264	Al-Dhahabia Company for raising poultry, producing and hatching eggs, and manufacturing feed	1,046,053	0	-1,046,053
2265	Alkhutut almutawazia Company for importing food and fresh fruits	1,041,034	0	-1,041,034
2266	Mahaseel Libya International Food Industries Company	1,029,000	0	-1,029,000
2267	Umm Al Rabie Company for Juices and Beverages Manufacturing	1,017,618	0	-1,017,618
2268	Al Barari Engineering Industries Company	1,013,031	0	-1,013,031
2269	Al-Mukhtar Al-Jadeed Company for importing foodstuffs, livestock and meat	1,012,365	0	-1,012,365
2270	Aali Al-Andalus Food Industries Company	1,000,000	0	-1,000,000
2271	Medrar alhansasia Company for General Contracting	998,965	0	-998,965
2272	Jawharat Babel Company for importing electronic, electrical and non-electrical devices, their spare parts and accessories	986,804	0	-986,804
2273	Al-Darraq Company for importing foodstuffs, fresh fruits, livestock, meat, tobacco and its derivatives	979,364	0	-979,364
2274	Hajar libia Company for Marble Manufacturing	973,420	0	-973,420
2275	Aryaf Beladi Company for Importing Foodstuffs	972,148	0	-972,148
2276	Mueadaat afriqia Company for importing electrical and non-electrical devices and materials and their spare parts	952,053	0	-952,053
2277	Libya alwatania Company for Importing Building Materials	942,052	0	-942,052
2278	Al-Tahef Al-Mumtaz Company for importing electronic devices and accessories	932,750	0	-932,750
2279	Tabr Libya Plastic Industries Company	930,600	0	-930,600
2280	Haneen Al-Bawadi Company for importing foodstuffs, meat and live livestock for the purpose of slaughter	925,127	0	-925,127
2281	Alzaman Libya Company for manufacturing and assembling electronic and electrical devices	905,350	0	-905,350
2282	Gharyan aldawalia Company for importing electrical and electronic devices and materials	903,923	0	-903,923
2283	Aldawalia aljadida Company for Importing Building Materials	902,967	0	-902,967
2284	Al-Fath Al-Dhahabia Company for importing electrical and non-electrical appliances and their spare parts	868,758	0	-868,758
2285	Tajoura Food Industries Joint Stock Company	852,355	0	-852,355
2286	Alsahm alabyad Mills and Feed Company	837,280	0	-837,280
2287	Albaydan Company for Importing Transportation Means and Tires	832,327	0	-832,327

2288	Albadil Company for importing electronic devices and accessories	824,610	0	-824,610
2289	Crystal alsahilia Company for importing foodstuffs and fruits	821,000	0	-821,000
2290	Al Harith Feed Industry Company	818,124	0	-818,124
2291	Granada Company for importing agricultural machinery, presses, accessories, spraying and irrigation machines	817,329	0	-817,329
2292	Nour LeBilad Company for importing foodstuffs, livestock and meat	792,416	0	-792,416
2293	Al Waha Pharma Company for importing medicines and maternal and child supplies	754,518	0	-754,518
2294	Opal allalmia Company for importing building materials, sanitary materials and accessories	750,453	0	-750,453
2295	Alpha aldawlia Company for Importing Foodstuffs	745,975	0	-745,975
2296	Alshaheen Libyan Company for Internal and External Passenger Transport Limited	740,000	0	-740,000
2297	Sokra Food Industries Company	733,478	0	-733,478
2298	Barniq alhadita Factory for Aluminum and PVC Manufacturing	733,452	0	-733,452
2299	Shams Alrabie Company for the manufacture of dairy products and its derivatives	731,403	0	-731,403
2300	Rabianah almutahida Company for importing personal care supplies	728,402	0	-728,402
2301	Nofoth almutahida Company for Importing Foodstuffs	712,088	0	-712,088
2302	Al Saria factory for the manufacture of sponge	706,335	0	-706,335
2303	Alarabiya Al-Daima Company for Importing Electronic and Electrical Appliances	701,910	0	-701,910
2304	Rugmar Oil and Technical Services Company	698,416	0	-698,416
2305	Al-Yaqout Group Company for importing electrical and non-electrical devices and materials, their spare parts and electronic devices	696,815	0	-696,815
2306	Altanmiat alhaditha Company for importing machinery, agricultural supplies and spare parts	695,285	0	-695,285
2307	Al-Qatmir Water and Soft Drinks Bottling Company	681,700	0	-681,700
2308	Tamasi Company for Importing Maternal and Child Supplies, LLC	670,915	0	-670,915
2309	Al-Rawasin alhadita Company for importing foodstuffs, livestock and meat	667,300	0	-667,300
2310	Masarat Information Technology and Financial Services Joint Stock Company	664,186	0	-664,186
2311	Alnujum aljadida Foodstuff Industry Company	632,037	0	-632,037
2312	Aliartibat aldaayim Plastic Industries Company	617,002	0	-617,002
2313	Alasal Altammin Company for importing transportation means, their spare parts, tables and tires	614,811	0	-614,811
2314	Alomran Aljadeed Company for the manufacture and formation of aluminum and PVC	604,794	0	-604,794

2315	Alsuraie Company for Importing Foodstuffs	604,310	0	-604,310
2316	Sidra almuteheda Company for importing foodstuffs, livestock and meat	591,400	0	-591,400
2317	Alrukn aldhahabi Company for importing foodstuffs, livestock and meat	585,035	0	-585,035
2318	Libyana aldwalia national Shipping Agencies Company	579,028	0	-579,028
2319	Al Batriq Company for importing building materials, sanitary materials and accessories	574,448	0	-574,448
2320	Shahbandar Company for importing foodstuffs, livestock and meat	572,478	0	-572,478
2321	Aljawdat almutamayiza Company for Sponge Industry	570,745	0	-570,745
2322	Sawary Oil Services Company	564,244	0	-564,244
2323	Anwar Al-Qandil Company for importing electrical and non-electrical devices and materials, electronic devices and accessories	558,279	0	-558,279
2324	Akeida Company for Importing Electrical Materials	551,978	0	-551,978
2325	Alhilal Industrial Company for Steel Industries	547,730	0	-547,730
2326	Lake Saraya Company for importing electrical and non-electrical devices and materials and their spare parts	546,815	0	-546,815
2327	Happy Dreams Company for importing clothes and leather goods	545,000	0	-545,000
2328	Fan Shipping Company for Shipping Agencies	530,326	0	-530,326
2329	Altawasul Company for the manufacture of prefabricated housing, hangars and cold rooms	529,489	0	-529,489
2330	Million Mobile Company for importing electrical, non-electrical and electronic devices and their accessories	527,200	0	-527,200
2331	Al-Manara Al-Mutaliqa Company for the manufacture of cleaning materials	524,000	0	-524,000
2332	Aliasilak aldhahabiaCompany for importing electrical and non-electrical appliances, their spare parts and electronic devices	519,219	0	-519,219
2333	Masdar Libya Company for Importing Building Materials	519,050	0	-519,050
2334	Alrawaq Plastic Industries Company	515,295	0	-515,295
2335	Rukn Al Jazeera Company for importing cleaning materials	511,129	0	-511,129
2336	Altadamun alearabi Company for Food Industries	506,094	0	-506,094
2337	Al-Wafa Alathmal Company for Importing Foodstuffs	502,524	0	-502,524
2338	Najm Al Bahr Maritime Transport Company	500,000	0	-500,000
2339	Aljawdat almutakamila Company for importing agricultural machinery, supplies and spare parts	500,000	0	-500,000
2340	Rawabet Alataa Company for Building Materials Industry	494,550	0	-494,550
2341	Albahja Company for Importing Household Materials	480,575	0	-480,575

2342	Hadayiq jannat Company for importing agricultural machinery, supplies and spare parts	478,968	0	-478,968
2343	Alrimal alliybia Company for importing transportation means and accessories	475,579	0	-475,579
2344	Alaustura alliybia Company for Importing Foodstuffs	471,205	0	-471,205
2345	Alawafi Food Company for importing food supplies, livestock and meat	469,715	0	-469,715
2346	Alajabal Al-Abyad Company for importing building materials, sanitary materials and accessories	467,470	0	-467,470
2347	Mazaya alghada alawli Company for importing food items, livestock and meat	463,222	0	-463,222
2348	Aemidat altaaqa Company for importing electrical and non-electrical devices and materials, their spare parts and electronic devices	462,691	0	-462,691
2349	Alasala Aldaima Company for Marble and Granite Manufacturing	460,000	0	-460,000
2350	Alwahat aleasria Company for importing electrical and non-electrical appliances, their spare parts and electronic devices	451,060	0	-451,060
2351	Alnaka Al-Rafaia Company for importing foodstuffs, livestock and meat	448,000	0	-448,000
2352	Sunshine Company for importing medical equipment, medicines and preparations	447,625	0	-447,625
2353	Majmuet alsharif Company for importing building materials, sanitary materials and accessories	443,982	0	-443,982
2354	Neptune altawenia Company for importing foodstuffs, livestock and meat	438,981	0	-438,981
2355	Manarat alomara Company for importing foodstuffs, livestock and meat	431,340	0	-431,340
2356	Alianzimat alkahrabayiyat almutaqadima Company for communications, information technology, security and safety systems	429,345	0	-429,345
2357	Sanwan Electronic Company for importing electronic devices, electrical and non- electrical materials	417,250	0	-417,250
2358	Zad alsafar Company for importing means of transportation, their accessories, tires, tables, and spare parts	411,042	0	-411,042
2359	Alsilsa Almathila Company for importing building materials and sanitary materials	408,000	0	-408,000
2360	Alyamamah Albayda Company for Importing Foodstuffs	406,352	0	-406,352
2361	Ayar Electromechanical Works Company	401,595	0	-401,595
2362	Dar Al Salam Company for Importing Foodstuffs	398,368	0	-398,368
2363	Al Shomoos Factory for manufacturing aluminum and PVC doors and windows	397,874	0	-397,874
2364	Alarabiya Company for importing building materials, sanitary materials and accessories	390,707	0	-390,707
2365	Alahram Factory for making floor tiles	389,248	0	-389,248

2366	Alintima Al-Hadari Company for importing building materials, sanitary materials and their accessories	385,000	0	-385,000
2367	Medico Company for importing medicines, equipment, medical preparations, and maternal and child supplies	380,908	0	-380,908
2368	Almuqawil Company for Building Materials and Brick Industry	373,921	0	-373,921
2369	Salalah Company for importing building materials, sanitary materials and their accessories, cement, iron and construction wood	371,606	0	-371,606
2370	Jannah Alkhairat Company for Importing Foodstuffs	370,944	0	-370,944
2371	Almukhtar and Partners Company for importing cars and their spare parts	369,424	0	-369,424
2372	Alemad albahira Company for Importing Foodstuffs	360,603	0	-360,603
2373	Alnahr aljari Company for poultry farming and egg production	356,201	0	-356,201
2374	Altalaq Albaher Al-Awwal Company for importing electronic, household and electrical materials and their accessories	352,628	0	-352,628
2375	Almajmueat almutahidat alealamia Company for Importing Electrical Appliances	350,413	0	-350,413
2376	Pharmalis Libya Company for importing medicines, medical preparations, and maternal and child supplies	348,731	0	-348,731
2377	Aliniyia Plastic Industries Joint Stock Company	348,380	0	-348,380
2378	Fresh Company for importing foodstuffs, livestock and meat	348,320	0	-348,320
2379	Rabie Almuseit Company for Metal and Electrical Industries and Works	347,295	0	-347,295
2380	Aws alibi Company for Importing Foodstuffs	347,200	0	-347,200
2381	Majmuet alriyada aloula Company for importing foodstuffs, livestock and meat	346,150	0	-346,150
2382	Aldaffa Company, the ancient company for importing clothing, textiles and leather goods	346,080	0	-346,080
2383	Toama Alhurriya Company for Importing Electrical Appliances	343,504	0	-343,504
2384	Majmuet aljouri Company for Importing Foodstuffs	338,579	0	-338,579
2385	Abu albint Company for packing, bagging and wrapping grains, legumes and nuts	336,960	0	-336,960
2386	Majmuet alarabi Company for Importing Medical Equipment	336,000	0	-336,000
2387	Atlalat alkhair Company for Feed and Flour Industry	335,142	0	-335,142
2388	Alghada alsihiyu Company for importing food items, livestock and meat	334,138	0	-334,138
2389	Thamar Company for Importing Foodstuffs	333,125	0	-333,125
2390	Taj Alhayat Company for importing electrical and electronic devices and accessories	331,369	0	-331,369
2391	Elite almuhandaseen Company for Mills, Pasta and Feed	330,780	0	-330,780
2392	Almutafaqa Company for Importing Electronics	329,600	0	-329,600

2393	Mutana aljudah Company for importing transportation means and accessories	329,558	0	-329,558
2394	Majmuet aljuri Company for importing cleaning materials, decorative materials, and hardware	318,626	0	-318,626
2395	Alyaqut alaizaraq Company for importing building materials and sanitary materials	314,405	0	-314,405
2396	Altejaria almumayaz Company for Importing Foodstuffs	313,121	0	-313,121
2397	Sorman alhadita Company for the manufacture of building materials and ceramics	312,566	0	-312,566
2398	Almetaq alawl aljadid Company for importing electronic devices, electrical materials and generators	308,275	0	-308,275
2399	Almatger alriyadi Company for importing sports and entertainment equipment and games	306,395	0	-306,395
2400	Nojoom belajj Company for importing electrical and non-electrical devices, materials, spare parts and electronic devices	303,133	0	-303,133
2401	Bab alwadi alawal Company for General Contracting and Real Estate Investment	302,286	0	-302,286
2402	Alazm Company for importing medicines, medical preparations, and maternal and child supplies	302,178	0	-302,178
2403	Al Karam Company for Importing Cleaning Materials	300,173	0	-300,173
2404	Alwahat alibiya Company for importing foodstuffs, livestock and meat	300,000	0	-300,000
2405	Wabel Alkhair almutahada Company for importing foodstuffs, livestock and meat	294,945	0	-294,945
2406	Alqamar Company for importing seeds, agricultural supplies and spare parts	293,142	0	-293,142
2407	Qarara Company for the manufacture of marble, granite and building materials	291,570	0	-291,570
2408	Aldar alibia Company for importing foodstuffs, fruits, meat and livestock	286,500	0	-286,500
2409	Afnan aljajdida Company for importing foodstuffs, livestock and meat	286,379	0	-286,379
2410	Altareq aldawli Company does not import foodstuffs and livestock	285,800	0	-285,800
2411	Alhilal Food Industries Company	283,624	0	-283,624
2412	Almajmueat almutahidat alealamia Company for Importing Heavy Equipment	283,500	0	-283,500
2413	Halmarble and Granite Manufacturing Company	282,617	0	-282,617
2414	Alhassad Al-Fakher International Company for importing foodstuffs and grains	280,400	0	-280,400
2415	Alwasat Libyan Foodstuff Import Company Limited Liability Company	277,085	0	-277,085
2416	Jalnar Company for importing medicines and medical equipment	275,410	0	-275,410
2417	Alqudra Company for importing veterinary medicines and serums	275,089	0	-275,089
2418	Zloza Company for Importing Foodstuffs	267,150	0	-267,150
2419	Alqamar Nour Company for Importing Foodstuffs	265,020	0	-265,020

2420	Almukhtas Company for importing building materials, sanitary materials and their accessories	263,944	0	-263,944
2421	Aljawdat almutlaqa Company for importing foodstuffs, fruits, livestock and meat	263,886	0	-263,886
2422	Obour Electronic Payment Solutions Joint Stock Company	263,365	0	-263,365
2423	Alsalsal Building Materials Company	256,252	0	-256,252
2424	Banna Company for Importing Foodstuffs	252,000	0	-252,000
2425	Wadi Al-Bawanis Company for Mills and Feed	251,500	0	-251,500
2426	Abwab Al-Emar Company for importing electrical and non-electrical appliances	248,725	0	-248,725
2427	Nabq Company for importing medicines, medical preparations, and maternal and child supplies	245,384	0	-245,384
2428	Alistishari Company for importing computers and accessories	245,125	0	-245,125
2429	Almubdoun Company for the manufacture of carpets and rugs	244,033	0	-244,033
2430	Alzad Al-Nafi Group Company for Importing Foodstuffs	240,479	0	-240,479
2431	Abu Jarada and Partners Company for importing furniture and carpets	240,000	0	-240,000
2432	Akleel Al-Qarya Company for importing cleaning materials, decorative materials, and hardware	239,820	0	-239,820
2433	Al-Labib Company for importing medical equipment, medicines, medical preparations, and maternal and child supplies	237,503	0	-237,503
2434	Argan alalamia Company for importing building materials	235,045	0	-235,045
2435	Ayqunat almutawasit alealamiat Company for importing foodstuffs and livestock	234,000	0	-234,000
2436	Alshurakaa Company for importing electrical appliances, materials, spare parts, electronic devices and accessories	232,124	0	-232,124
2437	Albedaya Libyan Plastic Industries Company	229,313	0	-229,313
2438	Quryna Trading Company for importing building materials	228,761	0	-228,761
2439	Almadina Pak Company for the manufacture of metal containers and empty containers	228,480	0	-228,480
2440	Altaeawunia Steel Industries Company	228,250	0	-228,250
2441	Alwan alsama'Furniture Industry Company	227,827	0	-227,827
2442	Ansiyab Company for importing solar energy systems	227,732	0	-227,732
2443	Almutahidat altibiyaCompany for importing medicines and medical supplies	227,253	0	-227,253
2444	Ard Al Khair Company for importing agricultural machinery, supplies and spare parts	226,230	0	-226,230
2445	Alsaniya Company for manufacturing, bottling and packaging tomato paste	225,742	0	-225,742

2446	Dana aldawlia Company for importing medical drugs, medical preparations, and maternal and child supplies	224,533	0	-224,533
2447	Alnaama Company for importing equipment and supplies for restaurants, hotels, cafes and bakeries	224,287	0	-224,287
2448	Alnujum almudiya Company for importing building materials, sanitary and electrical materials	220,091	0	-220,091
2449	Alamer Company for Importing Foodstuffs	218,228	0	-218,228
2450	Eutur alwadiCompany for importing medical equipment, medical preparations, and maternal and child supplies	213,658	0	-213,658
2451	Alsanad Wooden Industries Company	212,767	0	-212,767
2452	Bzoug Company for Importing Foodstuffs	211,584	0	-211,584
2453	Burj Almurjan Company for Importing Foodstuffs, Livestock and Meat LLC	211,200	0	-211,200
2454	Amjad Aloula Company for the manufacture of food, beverages and water bottling	211,000	0	-211,000
2455	Arkan Al-Madina Company for importing electrical and non-electrical devices, materials, spare parts and electronic devices	209,334	0	-209,334
2456	Alqaleat aldhahabia Company for importing cars and their spare parts	205,140	0	-205,140
2457	Alsharq Al-Modi Company for importing foodstuffs, livestock and meat	201,285	0	-201,285
2458	Almuntaser Medical Company for importing medicines, medical preparations, and maternal and child supplies	200,802	0	-200,802
2459	Alallama Company for importing medicines, medical preparations, and maternal and child supplies	199,837	0	-199,837
2460	Abu rehab Company for manufacturing cold rooms and refrigerated transport containers	196,778	0	-196,778
2461	Almunir Al-Libi Company for importing medical equipment and supplies	195,399	0	-195,399
2462	Alhilal Company for importing cars and spare parts	194,564	0	-194,564
2463	Yazan Company for importing decorative materials, hardware, and cleaning materials	193,062	0	-193,062
2464	Nisf alqamar Company for the manufacture of plastic, paper and textile bags	192,500	0	-192,500
2465	Alzawia alziraeia Company for importing tractors and agricultural supplies	191,924	0	-191,924
2466	ALyarae altibiyuCompany for importing medical equipment, medicines, medical preparations, and maternal and child supplies	190,000	0	-190,000
2467	Wadi Alalous Company for Importing Foodstuffs, Livestock and Meat	189,504	0	-189,504
2468	Khair Albarari Feed Industry Company	189,000	0	-189,000
2469	Sarwah Company for importing foodstuffs, livestock and meat	187,023	0	-187,023

2470	Bin zahia and Partners Company for importing clothing, textiles and leather goods	187,010	0	-187,010
2471	Karam Aldiyafah Company for importing livestock and meat	186,780	0	-186,780
2472	Jet Company for importing building and sanitary materials	186,257	0	-186,257
2473	Altiqniat almutaqadima Company for importing agricultural machinery and equipment	186,219	0	-186,219
2474	Alnuwr aljadida Company for Importing Foodstuffs	185,682	0	-185,682
2475	Alkan Company for Importing Foodstuffs	184,400	0	-184,400
2476	Almustaqbal almudiElectric Power Company	182,651	0	-182,651
2477	Techno Majd Company for importing electrical and non-electrical devices and materials, their spare parts and electronic devices	182,228	0	-182,228
2478	Altaaqat allaamahduda Renewable Energy Company has limited liability	181,139	0	-181,139
2479	Rumaila alhadita Metal Industries Company	180,233	0	-180,233
2480	Ruthana aljadida Company for importing clothes, textiles and leather goods	179,799	0	-179,799
2481	Almuthmar Alawal Company for importing agricultural materials, equipment and supplies	177,865	0	-177,865
2482	Babelalkhair Company for importing foodstuffs, livestock and meat	176,211	0	-176,211
2483	Alshafaq alahmar Company for importing medicines, medical preparations, and maternal and child supplies	175,495	0	-175,495
2484	Lord alalmia Company for Importing Decorative and Cleaning Materials is a limited liability company	170,263	0	-170,263
2485	Althaba alshahiqa Import Company for importing foodstuffs, livestock and meat	168,918	0	-168,918
2486	Banan Company for importing perfumes, decorative materials, hardware, and cleaning materials	167,840	0	-167,840
2487	Alafdal Company for Food Industries	166,140	0	-166,140
2488	Meter Alama Company for importing electrical and non-electrical devices and materials and their spare parts	165,640	0	-165,640
2489	Aljadida Company for Importing Foodstuffs	165,190	0	-165,190
2490	Taj Libya Company for importing medicines and medical equipment	164,644	0	-164,644
2491	Alsahn Al-Dhahabi Company for Importing Foodstuffs	159,840	0	-159,840
2492	Almorsi Al-Amer Food Industries Company	159,246	0	-159,246
2493	Sanabel Al-Madina Company imports foodstuffs	159,185	0	-159,185
2494	Yader Shipping Company for Shipping Agencies	159,075	0	-159,075
2495	Albaraka Aldaima Food Industries Company	157,500	0	-157,500
2496	Alsaraya Alhamra Company for Importing Foodstuffs	155,250	0	-155,250

2497	Ithmar Company for importing heavy machinery	154,500	0	-154,500
2498	Almajd almajd Company for the import of Arabic clothing and textiles	154,437	0	-154,437
2499	Rawafed trubles Company for importing clothes and shoes	152,029	0	-152,029
2500	Almasirah alkubra Company for Importing Foodstuffs	148,920	0	-148,920
2501	Eco Company for the manufacture of cleaning materials and cosmetics	147,330	0	-147,330
2502	Alsalwa Company for Importing Medical Equipment	145,650	0	-145,650
2503	Alshat alJadeed Company for Importing Materials	145,400	0	-145,400
2504	Alhayat Company for General Contracting and Real Estate Investment	145,000	0	-145,000
2505	Qandi and Partners Company for importing cars, their spare parts and accessories	144,562	0	-144,562
2506	Sardelis Food Industries Company	141,567	0	-141,567
2507	Meknes Company for importing building materials, sanitary materials and accessories	140,584	0	-140,584
2508	Alshouat Plastic Industries Company	139,796	0	-139,796
2509	Alauras Trading Company for importing foodstuffs, livestock and meat	139,191	0	-139,191
2510	Alwameed Group Company for importing medicines and medical equipment	136,679	0	-136,679
2511	Almahsul alghidhayiyu alawl Company for importing food, livestock and meat	136,224	0	-136,224
2512	Alalwan alsabe Furniture Manufacturing Company	135,860	0	-135,860
2513	Alafricia Press	133,130	0	-133,130
2514	Alghusn alfidiyuCompany for Importing Foodstuffs	132,343	0	-132,343
2515	Konooz Rubia Company for Importing Medicines, Preparations and Mother-Baby Supplies	130,647	0	-130,647
2516	Alatar Company for importing building materials, sanitary materials and their accessories	130,525	0	-130,525
2517	Aleilaj alakid Company for importing medicines, medical preparations, and maternal and child supplies	130,222	0	-130,222
2518	Alhuiat alalkitruniaCompany for Information and Communications Technology	129,000	0	-129,000
2519	Almutwaset alzaher Company for Importing Foodstuffs	127,283	0	-127,283
2520	Almawsim alziraeiu Company for importing agricultural machinery, supplies and spare parts	127,038	0	-127,038
2521	Almurabeen Company for Animal Production	125,610	0	-125,610
2522	Alhisad alealami Company for Importing Foodstuffs	125,142	0	-125,142
2523	Alhayat Altayyabah Company for Importing Foodstuffs	125,093	0	-125,093
2524	Shajarit taiba Company for Importing Foodstuffs	124,860	0	-124,860
2525	Ain dawara Company for Importing Foodstuffs	123,255	0	-123,255

2526	Emaar Furniture, Aluminum and PVC Manufacturing Company	121,672	0	-121,672
2527	aleaqariat alliybia Company for importing home electrical appliances	120,450	0	-120,450
2528	Bidayat almustaqbal company for importing foodstuffs, livestock and meat	120,000	0	-120,000
2529	Emaar AlFan Company for building materials esters	117,832	0	-117,832
2530	Almayar Al-Mustaqbal Company for importing foodstuffs, livestock and meat	117,728	0	-117,728
2531	AlSafia Water Bottling Company	116,524	0	-116,524
2532	Alnaja Company for importing medicines, medical and veterinary equipment	115,923	0	-115,923
2533	Aladwaa Al-Baraqa Al-Oula Company for importing household appliances, electrical and non-electrical materials, and spare parts	115,900	0	-115,900
2534	Alanaa Al-Rafi'a Company for importing electrical and non-electrical devices, materials, spare parts, and electronic devices	115,403	0	-115,403
2535	Almajsam Company for Furniture and Kitchen Industry	114,607	0	-114,607
2536	Elite Company for importing sports and recreational tools and equipment	112,676	0	-112,676
2537	Almehwar Company for importing medicines, medical preparations, and maternal and child supplies	112,073	0	-112,073
2538	Wahat alnakhil aleariqa company for importing foodstuffs	111,742	0	-111,742
2539	Zain Aljawaher Company for importing raw materials	110,400	0	-110,400
2540	Alsanad almateen Company for importing medical equipment	108,900	0	-108,900
2541	Ramsa Company for importing medicines, medical supplies and equipment	108,884	0	-108,884
2542	Altoor almumayyaza Company for importing electronic devices and accessories	108,825	0	-108,825
2543	Celine Pharma Company for importing medicines, maternal and child supplies, and medical equipment	108,210	0	-108,210
2544	Almutahada albaraqa Company for importing medicines and medical equipment	107,302	0	-107,302
2545	Alshaqiq aldwalia Company for importing foodstuffs, livestock and meat	106,449	0	-106,449
2546	Alzahr Company does not import medicines and medical equipment	104,649	0	-104,649
2547	Aljawdat alraaqia Food Industries Company	104,223	0	-104,223
2548	AlFawares aljadida Company for Importing Foodstuffs	104,095	0	-104,095
2549	Gusen alzyatoon Company for Importing Foodstuffs	104,058	0	-104,058
2550	Almezan Foodstuff Industry Company	103,235	0	-103,235
2551	Alwaha Company for importing medicines, medical equipment and preparations	100,762	0	-100,762
2552	Magmet almahary Company for importing electrical appliances and materials	100,250	0	-100,250
2553	Lina aldawlia Company for importing factory and workshop equipment and supplies	100,089	0	-100,089

2554	Albarari aldawlia Company for importing heavy machinery and equipment, their supplies and spare parts, and factory equipment and equipment	99,300	0	-99,300
2555	Alasawar Company for importing foodstuffs, fruits, livestock and meat	99,187	0	-99,187
2556	Elwadi El Kabir Company for importing agricultural and animal supplies	98,579	0	-98,579
2557	Arwaqat Al Tamayoz Company for Importing Foodstuffs	98,540	0	-98,540
2558	Alremas Oil Services Company	98,264	0	-98,264
2559	Alzomroda Al-Zarqa Company for importing cleaning materials, decorative materials, and hardware	97,947	0	-97,947
2560	Alburj alalmia Company for Agricultural and Animal Investment	97,800	0	-97,800
2561	Remal trablus Company for importing transportation means and accessories	93,935	0	-93,935
2562	Al Masa alwatania Company for importing wall paint and its equipment	93,591	0	-93,591
2563	Alzaytouna alsehia Company for importing medical equipment, medicines, medical preparations, and maternal and child supplies	92,441	0	-92,441
2564	Aljusoor Company for Importing Foodstuffs	91,629	0	-91,629
2565	Alitada alhura Company for General Contracting and Real Estate Investment	91,200	0	-91,200
2566	Caracas Food Import Company	90,644	0	-90,644
2567	Alimtiaz Al-Afdal Company for Oil Services	90,216	0	-90,216
2568	Jibal tarso Company for importing foodstuffs, livestock and meat	89,563	0	-89,563
2569	Almasarat Al-Bahira Company for importing foodstuffs, livestock and meat	89,400	0	-89,400
2570	Rayan Company for Importing Medicines	88,400	0	-88,400
2571	Altabiah Al-Safiyya Company for Food Industries	87,228	0	-87,228
2572	Alnahda Al Mumayaz Company for importing medicines, medical preparations, and maternal and child supplies	85,971	0	-85,971
2573	Alharam Paper and Cardboard Industries Limited Liability Company	84,630	0	-84,630
2574	Almajd Company for Importing Dental Equipment	82,931	0	-82,931
2575	Alnajma aldahabia Company for Importing Foodstuffs, Livestock and Meat	82,500	0	-82,500
2576	Ruh aloud Company for importing perfumes and scents	80,550	0	-80,550
2577	Almutakases alibi company for importing building materials, sanitary materials and their accessories	80,416	0	-80,416
2578	Group Jouri Company for Food Industries	80,000	0	-80,000
2579	Alkaffa alalmaia Company for Importing Transportation Means and Accessories is a limited liability company	79,873	0	-79,873
2580	Amal alhuda Company for importing foodstuffs, livestock and meat	79,212	0	-79,212
2581	Seha Water Bottling Factory	77,684	0	-77,684

2582	Arin Alhayat Company for importing foodstuffs, livestock and meat	77,220	0	-77,220
2583	Manafea Company for Importing Foodstuffs	77,065	0	-77,065
2584	Alsinaa Al-Mutqaqa Company for importing building materials and production supplies	77,000	0	-77,000
2585	Shuraka Company for importing workshop equipment, machines and industrial supplies	75,839	0	-75,839
2586	Sima Company for importing medicines, medical preparations, and maternal and child supplies	75,642	0	-75,642
2587	Alweqaya Al-Mumayyaza Company for importing medical equipment, medical preparations, and maternal and child supplies	74,372	0	-74,372
2588	Aljel alasher Company for importing electrical and non-electrical devices and materials and their spare parts	73,300	0	-73,300
2589	Alsail Al-Khair Holding Company	73,030	0	-73,030
2590	Emdakum Company for Importing Building Materials	72,304	0	-72,304
2591	Al Rabie alSaed Company for importing building and sanitary materials and accessories	71,520	0	-71,520
2592	Jibal akakus Company for importing transportation means and accessories	71,138	0	-71,138
2593	Alnasr Factory for Manufacturing Plastic Empty	70,421	0	-70,421
2594	Alfulad factory for the manufacture of corrugated sheet metal	68,725	0	-68,725
2595	Jada tamiez Company for importing building materials and sanitary materials	67,800	0	-67,800
2596	Almadina alhadita Company for the manufacture of aluminum, suspended ceilings and decorations	67,326	0	-67,326
2597	Alkhamasia Wooden Industries Company	67,144	0	-67,144
2598	Alshaheen Company	66,817	0	-66,817
2599	Oyoun Jabal Nafusa Company for Importing Foodstuffs	66,700	0	-66,700
2600	Altirhab almumayaz Company for importing medicines and maternal and child supplies	64,434	0	-64,434
2601	Almimar Technologies Company for importing operating supplies	64,082	0	-64,082
2602	Alalma albida Company for Importing Foodstuffs	63,882	0	-63,882
2603	Allulu Company for importing perfumes and decorative materials	63,529	0	-63,529
2604	Misk Company for importing foodstuffs, livestock and meat	59,985	0	-59,985
2605	Tidoa Company for importing medicines and medical equipment	59,790	0	-59,790
2606	Alandalus Company for Importing Medicines and Medical Equipment	59,612	0	-59,612
2607	Moayed alibi Company for Importing Building Materials	57,205	0	-57,205

2608	Al Qalaa alhasina Company for importing building materials, sanitary materials and accessories	56,580	0	-56,580
2609	Mahaseel shmal affricia Company for importing foodstuffs, livestock and meat		0	-56,458
2610	Almassa aldahabia Company for importing medicines, equipment, medical preparations, and maternal and child supplies	56,428	0	-56,428
2611	Altareeq aldahabi Company for importing transportation means, their spare parts, tires and tables	56,347	0	-56,347
2612	Alibdaa alwael Company for Importing Paint and Supplies	56,144	0	-56,144
2613	Almeftah alameen Company for importing safes, keys and locks	56,091	0	-56,091
2614	Shamous Aalkhair Company for Importing Foodstuffs	54,933	0	-54,933
2615	Sahel Alqardabiya Company for Importing Foodstuffs	54,663	0	-54,663
2616	Bayad Alkomaa Company for importing restaurant and cafe supplies	54,560	0	-54,560
2617	Alrayyan Group Company for importing building materials, sanitary materials and accessories	54,550	0	-54,550
2618	Alrafiq Medical Company for importing medicines and medical equipment	53,406	0	-53,406
2619	Hadaeq benghazi Company for importing light agricultural machinery and equipment	53,150	0	-53,150
2620	Everest Company for Importing Foodstuffs	52,949	0	-52,949
2621	Rafal Company for importing clothing, textiles and leather goods	51,660	0	-51,660
2622	Simat Advertising Company	51,609	0	-51,609
2623	Ruthana almadina Company for importing cleaning materials	50,600	0	-50,600
2624	Alomda Bin Mill for grinding grains	50,515	0	-50,515
2625	Alebdaa almumayaz Company for importing building materials	50,375	0	-50,375
2626	Al Masa alfakhriya Furniture Import Company	50,000	0	-50,000
2627	Dar aldawaa International Company for importing veterinary medicines and serums	48,995	0	-48,995
2628	Aljazeera aldwalia Company for importing clothing, textiles and leather goods	47,860	0	-47,860
2629	Jabel aljaled Company for importing electrical and electronic devices and materials and their accessories	47,706	0	-47,706
2630	Farah Company for importing food, clothing, textiles, cleaning materials, decorations, hardware, and furniture	46,750	0	-46,750
2631	Allmtiaz Company for Importing Cleaning Materials	46,735	0	-46,735
2632	Bareeq alshams Company for importing food supplies	46,676	0	-46,676
2633	Turek alibia Company for importing transportation means and accessories	45,837	0	-45,837

2634	Alnaqa alabyad Company for the manufacture of paper tissues	44,840	0	-44,840
2635	Aljabel alfede Company for importing medicines, medical preparations, and maternal and child supplies	44,538	0	-44,538
2636	Majmuet algaed had Company for Importing Foodstuffs	44,300	0	-44,300
2637	Alejmaa aljadeed Company for importing electrical and electronic materials and accessories	42,000	0	-42,000
2638	Al Hashemi alhadita Company for importing auto spare parts	41,678	0	-41,678
2639	Amwaj Factory for Plastic Industries and Packaging	41,187	0	-41,187
2640	Al-Kifah aldawlia Company for importing doors, windows, accessories, accessories and spare parts	40,881	0	-40,881
2641	Majmuet alaman alalmia Company for importing maternal and child supplies	40,384	0	-40,384
2642	Takaful Company for importing agricultural machinery, supplies and spare parts	39,941	0	-39,941
2643	Alktla alsafra Company for importing agricultural machinery, supplies and spare parts	38,883	0	-38,883
2644	Taj Libya Company for importing car paint	38,804	0	-38,804
2645	Majmuet alhadef Company for manufacturing and packaging building materials	38,492	0	-38,492
2646	Alared albeker Company for importing foodstuffs, livestock and meat	38,400	0	-38,400
2647	Aldawissa Company for importing occupational security and safety equipment and road equipment	37,971	0	-37,971
2648	Nour alsabah Cleaning Materials Manufacturing Company	36,928	0	-36,928
2649	Abnaa alaber Company for importing electrical and non-electrical devices and materials and their spare parts	36,283	0	-36,283
2650	Almukhtar Sons Company for importing building materials, sanitary materials and accessories	35,600	0	-35,600
2651	Al Mozn alwatania Company for Importing Foodstuffs	34,994	0	-34,994
2652	Sahem Al Tawfiq Company for importing electromechanical devices and materials and non-electrical electrical materials	34,730	0	-34,730
2653	Silvium Company for importing medicines, medical supplies and equipment	34,510	0	-34,510
2654	Abu Fares Engineering Industries Factory	33,488	0	-33,488
2655	Marwa alnaqaa Company for importing operating supplies and raw materials	33,187	0	-33,187
2656	Albaza Company for importing agricultural machinery and supplies	31,632	0	-31,632
2657	Abraj Saba Company for importing building materials	31,275	0	-31,275
2658	Tareeq almustaqbel Company for General Contracting and Real Estate Investment	30,200	0	-30,200

2659	Aleaqar altibu Estate Company for importing equipment, medicines, medical preparations, and maternal and child supplies	29,375	0	-29,375
2660	Alawsat aljadeed Company for importing building materials, sanitary materials and accessories	28,523	0	-28,523
2661	Baitaldawa Company for importing medical equipment, medicines, medical preparations, and maternal and child supplies	27,205	0	-27,205
2662	Alnafhat Company for Importing Foodstuffs	26,800	0	-26,800
2663	Tazweed Company for importing transportation means and accessories	26,566	0	-26,566
2664	Almadinah aldwalia Company for Food Industries and Grain Milling	26,500	0	-26,500
2665	Alwathiqun alhadita Company for importing raw materials	25,350	0	-25,350
2666	Alsandan Company for refrigerator assembly, central air conditioning, mechanical maintenance and general turning	23,655	0	-23,655
2667	Alhadab alFasiha Company for importing maternal and child supplies	23,600	0	-23,600
2668	Tatweer Real Estate and Tourism Investment Joint Stock Company	23,000	0	-23,000
2669	AlJazeera alaqria Company for General Contracting and Real Estate Investment	21,645	0	-21,645
2670	Darb Al-Shoula Company for importing electrical, non-electrical and electronic appliances and their accessories	20,000	0	-20,000
2671	Akno Company for importing cleaning materials	19,811	0	-19,811
2672	Almaddad alssri Company for importing building materials	19,690	0	-19,690
2673	Zahrat Lilac aljadida Company for Importing Foodstuffs	18,867	0	-18,867
2674	Alhamd Al-Daim Company for importing transportation means and accessories	11,602	0	-11,602
2675	Alaqia Company for importing foodstuffs, livestock and meat	8,800	0	-8,800
2676	Rawad Al Khair Company for importing building and sanitary materials	6,300	0	-6,300
_				

# Accepted Coverage Requests By Goods or Services - Private Sector During 2022 and 2023

#### " Descending order according to 2023 " $\,$

Order.	Goods or services	2022	2023	Value Change
1	Production and Operation Supplies	1,135,788,142	2,325,955,998	1,190,167,856
2	Miscellaneous Food Commodities	1,354,695,313	1,261,642,321	-93,052,992
3	Essential Commodity Production Requirements	1,562,383,226	1,171,504,990	-390,878,236
4	Feed	935,700,622	910,853,030	-24,847,592
5	Building Materials and Construction Supplies	413,931,450	886,531,476	472,600,026
6	Electronic Equipment	405,284,005	831,864,473	426,580,468
7	Transportation, tires, batteries and spare parts	476,795,607	791,370,331	314,574,724
8	Machinery and Equipment	274,877,274	606,198,053	331,320,779
9	Foodstuffs	1,780,000	595,983,648	594,203,648
10	Live and frozen meat	343,943,273	520,337,628	176,394,355
11	Household and Household Electrical	288,590,997	417,418,654	128,827,657
12	Milk	174,315,206	355,156,651	180,841,445
13	Medicines	490,745,402	294,121,034	-196,624,368

14	Milk, diapers and baby food	162,000,170	194,442,270	32,442,100
15	Cheeses	129,139,434	165,001,239	35,861,805
16	Furniture	151,602,146	162,247,794	10,645,648
17	Tobacco of all kinds and accessories	95,011,165	148,475,217	53,464,052
18	Cleaning Materials	135,947,715	134,682,161	-1,265,554
19	Agricultural	102,224,304	93,810,542	-8,413,762
20	Agricultural	0	92,542,273	92,542,273
21	Fruits and Vegetables	57,717,171	69,337,736	11,620,565
22	ICT Services	24,935,843	66,465,225	41,529,382
23	Gold import transfer	0	55,170,912	55,170,912
24	Clothing and Shoes	34,241,341	54,923,552	20,682,211
25	Various navigational services	92,148,884	53,739,482	-38,409,402
26	Cleaning Materials	40,090,932	46,447,746	6,356,814
27	Production and Operation Services	0	41,850,832	41,850,832
28	Airlines Transfers	1,640,242	34,561,356	32,921,114
29	Sanitary materials	40,596,548	29,918,769	-10,677,779
30	Special requests for Libyan Wings Company	34,505,550	28,704,296	-5,801,254
31	Stationery	16,001,136	20,743,592	4,742,456
32	Fish and Marines	6,361,800	9,778,346	3,416,546
33	Butter	10,824,777	9,475,098	-1,349,679
34	Ghadames Airlines Company	877,394	8,724,084	7,846,690

35	Oia Airlines expenses	5,569,334	8,514,587	2,945,253
36	Carpets and Textiles	13,811,448	7,681,992	-6,129,456
37	Ghee	12,705,157	7,154,906	-5,550,251
38	Libyan Air Transport Company	0	7,140,673	7,140,673
39	Miscellaneous	208,532	4,085,741	3,877,209
40	Veterinary Medicines	3,117,445	3,856,657	739,212
41	Insurance Companies Transfers	4,197,756	3,521,727	-676,029
42	Sama Mediterranean Airlines Company	14,508,802	2,382,497	-12,126,305
43	Costs of Tourist Services	3,184,819	2,336,211	-848,608
44	Burniq Air Requests	0	2,058,204	2,058,204
45	Medical	0	1,630,381	1,630,381
46	Goods for public services	1,946,693	1,194,315	-752,378
47	United Insurance Company	193,456	1,019,922	826,466
48	Iron and Steel Plant Operating Requirements	2,100,469	926,994	-1,173,475
49	Training Course Transfers	606,600	624,710	18,110
50	Libyan Airlines Requests	252,088	485,195	233,107
51	Other Goods	340,959	175,037	-165,922
52	Tatweer Real Estate Investment Company	23,000	0	-23,000
53	Water Well Drilling and Maintenance Rig	2,235,490	0	-2,235,490
54	Alburaq Airlines Requests	1,506,054	0	-1,506,054
	<u> </u>	<u> </u>		

## Accepted Coverage Requests According to Country of Origin - Private Sector During 2022 and 2023

#### "Descending order"

"Value in USD"

Order.	Country of origins	2022
1	Turkey	1,695,859,636
2	Europe	1,188,064,704
3	China	913,308,430
4	Tunisia	783,526,188
5	Russian Federation	735,937,245
6	Egypt	421,586,564
7	Brazil	355,443,676
8	Italy	310,939,879
9	India	279,341,208
10	Thailand	276,103,449
11	United Arab Emirates	212,888,472
12	Ukraine	173,126,940
13	Germany	126,536,691
14	Argentina	122,809,986
15	South Korea	117,384,209

Order.	Country of origins	2023
1	Turkey	2,489,623,243
2	Egypt	1,831,246,192
3	China	1,450,452,725
4	Russian Federation	905,652,723
5	India	683,835,706
6	Tunisia	491,796,426
7	Brazil	466,694,043
8	United Arab Emirates	426,544,351
9	Italy	415,990,953
10	Germany	296,002,668
11	Netherlands	248,333,093
12	Thailand	226,295,934
13	Ukraine	207,299,705
14	Argentina	203,738,910
15	Spain	191,903,505

16	Spain	106,524,019
17	Netherland	97,676,865
18	United States	74,202,607
19	New Zealand	73,065,103
20	Ecuador	70,802,177
21	Ireland	66,258,457
22	Saudi Arabia	65,534,030
23	France	57,576,972
24	Japan	53,288,427
25	Indonesia	53,018,954
26	Poland	52,815,599
27	Canada	49,417,926
28	Belgium	35,354,067
29	Austria	35,027,797
30	Morocco	34,255,982
31	Austria	33,609,834
32	Oman	32,031,767
33	Sri Lanka	31,674,120
34	Vietnam	30,687,509
35	Switzerland	27,149,099
36	Greece	24,535,459
37	United Kingdom	23,961,476

16	Ireland	185,820,721
17	Belgium	151,072,653
18	United States	136,643,083
19	South Korea	122,738,757
20	New Zealand	102,843,296
21	Saudi Arabia	101,357,805
22	Indonesia	96,315,702
23	France	93,548,227
24	Japan	77,579,013
25	Europe	69,761,726
26	Algeria	69,656,366
27	Ecuador	64,312,494
28	Poland	59,650,267
29	Austria	54,881,199
30	Morocco	44,124,057
31	Sweden	41,898,258
32	Switzerland	41,061,403
33	United Kingdom	40,598,876
34	Sri Lanka	40,437,814
35	Greece	39,596,737
36	Oman	39,528,970
37	Romania	39,008,836

38	Asia	20,766,311
39	Algeria	19,687,251
40	Europe	18,821,483
41	Sweden	15,815,858
42	Hungary	14,638,890
43	Jordan	14,630,822
44	Romania	13,846,064
45	Colombia	13,563,036
46	Denmark	11,748,001
47	Portugal	8,105,027
48	Australia	7,785,217
49	Malaysia	7,120,342
50	Gabon	5,047,444
51	Pakistan	4,900,648
52	South Africa	4,415,914
53	Qatar	3,972,142
54	Malta	3,895,133
55	Slovakia	3,630,530
56	Cyprus	3,541,091
57	Lithuania	3,387,525
58	Slovenia	2,450,147
59	Serbia	1,931,022

	38	Hungary	32,005,271
	39	Jordan	26,910,243
	40	Portugal	21,639,532
	41	Denmark	19,183,776
	42	Bulgaria	18,922,008
	43	Taiwan	18,589,638
	44	Viet Nam	18,045,270
	45	Canada	16,448,602
	46	Colombia	15,420,308
	47	Slovenia	13,845,654
	48	Gabon	7,880,648
	49	Lithuania	7,550,656
	50	Slovakia	6,793,563
	51	Malaysia	6,707,137
	52	Asia	6,455,450
	53	Uruguay	5,849,222
	54	Malta	5,242,513
	55	Australia	5,105,834
	56	Paraguay	4,741,500
	57	Finland	4,325,962
	58	Serbia	3,370,880
	59	Costa Rica	3,048,214

60	Belarus	1,755,000
61	Equatorial Guinea	1,283,400
62	Lebanon	1,238,686
63	Costa Rica	1,145,759
64	Luxembourg	1,063,401
65	Iraq	993,531
66	Kuwait	968,185
67	Chile	741,400
68	Namibia	695,452
69	Norway	529,200
70	Bosnia and Herzegovina	478,572
71	Czech Republic	474,144
72	Niger	401,875
73	Taiwan	389,696
74	Saint Marino	386,706
75	Hong Kong S.A.R.	370,448
76	Singapore	369,777
77	Nigeria	363,106
78	Finland	331,594
79	Congo	285,565
80	Sierra Leone	275,521
81	Bahrain	208,761

60	Bahrain	2,566,037
61	Cyprus	2,206,096
62	South Africa	1,898,251
63	Norway	1,850,208
64	Moldova	1,674,000
65	Croatia	1,656,384
66	Equatorial Guinea	1,608,024
67	Lebanon	1,599,160
68	Qatar	1,376,850
69	Pakistan	1,374,436
70	Luxembourg	1,227,500
71	Namibia	1,088,582
72	Europe	1,052,014
73	Czech Republic	881,818
74	Guatemala	878,400
75	Marshall Islands	729,877
76	Bosnia and Herzegovina	675,563
77	Mexico	629,002
78	Nigeria	612,803
79	Estonia	516,532
80	Bangladesh	456,877
81	Latvia	431,850

82	Croatia	200,000
83	Bangladesh	196,801
84	Yamen	150,957
85	Kazakhstan	124,200
86	Burkina Faso	122,500
87	Uruguay	121,209
88	Ethiopia	121,000
89	Latvia	109,026
90	Tanzania	103,468
91	Cameroon	71,538
92	Estonia	69,570
93	Indonesia	38,224
94	Senegal	1,478

82	Singapore	366,463
83	Chile	313,404
84	Ethiopia	284,053
85	Congo	268,805
86	Saint Lucia	149,948
87	Albania	132,919
88	Benin	122,500
89	Кепуа	57,100
90	Ghana	50,400
91	Tanzania	40,040
92	Macu	38,015
93	Former Yugoslav Republic of Macedonia	26,682
94	Sierra Leone	1,647

## Accepted Coverage Requests According to Beneficiary Country - Private Sector During 2022 and 2023

#### "Descending order"

"Value in USD"

Order.	Beneficiary Country	2022
1	United Arab Emirates	3,616,841,452
2	Turkey	987,887,950
3	Switzerland	747,945,233
4	Tunisia	535,686,673
5	United Kingdom	384,279,311
6	Italy	350,777,572
7	Austria	238,555,832
8	Spain	230,160,727
9	China	229,168,613
10	Egypt	155,796,245
11	South Korea	144,156,371
12	Thailand	132,529,779
13	Germany	127,249,842
14	France	118,355,806

Order.	Beneficiary Country	2023
1	United Arab Emirates	4,331,066,441
2	Egypt	1,290,294,824
3	Turkey	1,230,057,299
4	United Kingdom	768,833,682
5	Switzerland	693,123,124
6	Tunisia	595,135,428
7	China	463,026,404
8	Italy	453,798,040
9	Austria	330,097,873
10	Spain	278,588,986
11	Netherlands	232,628,235
12	Japan	184,606,684
13	South Korea	178,188,376
14	Germany	175,846,206

15	Netherlands	113,966,683
16	Japan	103,578,641
17	Malta	75,200,746
18	Estonia	71,867,750
19	Cyprus	50,552,045
20	Canada	50,393,534
21	United States	49,607,257
22	Singapore	45,634,077
23	New Zealand	43,778,133
24	Belgium	41,888,888
25	Hong Kong S.A.R.	33,042,508
26	Morocco	32,937,170
27	Saudi Arabia	29,715,345
28	Denmark	26,167,951
29	Jordan	25,722,674
30	Ireland	21,538,245
31	India	20,121,803
32	Mauritius	19,193,819
33	Bahrain	17,673,749
34	Ukraine	17,127,005
35	Sri Lanka	16,801,415
36	Poland	16,268,368

15	Thailand	161,958,980
16	Canada	148,639,590
17	France	112,943,134
18	Hong Kong S.A.R.	64,533,113
19	New Zealand	60,471,989
20	Malta	53,348,912
21	India	51,024,914
22	Morocco	43,547,813
23	Belgium	39,484,689
24	Jordan	39,427,408
25	Oman	38,053,595
26	Indonesia	37,651,539
27	United States	36,653,141
28	Saudi Arabia	34,893,386
29	Hungary	34,795,718
30	Ireland	30,784,327
31	Denmark	27,598,891
32	Cyprus	27,385,880
33	Sweden	24,931,567
34	Romania	24,891,290
35	Sri Lanka	21,322,633
36	Poland	19,264,852

37	Hungary	15,860,857
38	Kuwait	14,305,617
39	Oman	14,139,650
40	Sweden	13,813,247
41	Greece	11,734,382
42	Romania	11,298,566
43	Algeria	8,284,112
44	Portugal	8,258,213
45	Bulgaria	5,305,782
46	Luxembourg	4,793,740
47	Qatar	3,972,142
48	Viet Nam	3,811,959
49	Europe	2,896,579
50	Swaziland	2,565,106
51	Slovenia	2,536,672
52	Malaysia	2,423,367
53	Serbia	1,843,156
54	Lebanon	1,751,923
55	Australia	1,600,027
56	South Africa	1,402,565
57	Slovakia	1,196,460
58	Lithuania	958,515

37	Mauritius	19,138,959
38	Singapore	19,010,442
39	Algeria	17,389,943
40	Ukraine	17,264,783
41	Greece	15,723,204
42	Portugal	15,570,001
43	Slovakia	14,605,500
44	Slovenia	11,827,994
45	Luxembourg	10,771,050
46	Estonia	7,006,769
47	Bahrain	6,201,983
48	Bulgaria	5,686,412
49	Lithuania	5,353,031
50	Australia	5,207,734
51	Brazil	4,637,788
52	Viet Nam	4,478,286
53	Finland	4,010,871
54	Malaysia	3,798,794
55	Serbia	3,370,880
56	Qatar	2,505,290
57	South Africa	1,723,943
58	Lebanon	1,432,763
	•	•

59	Finland	713,853
60	Taiwan	498,692
61	Norway	474,144
62	Bosnia and Herzegovina	430,382
63	Niger	401,875
64	Sant Marino	370,448
65	Brazil	286,290
66	Sierra Leone	208,761
67	Monaco	158,058
68	Bangladesh	150,957
69	Burkina Faso	121,209
70	Namibia	112,871
71	Latvia	103,468
72	Ecuador	73,710
73	Tanzania	71,538
74	Gabon	64,180
75	Indonesia	41,408
76	Senegal	1,478

59	Pakistan	1,353,231
60	Andorra	1,251,423
61	Taiwan	870,527
62	Liechtenstein	850,439
63	Uruguay	605,625
64	Colombia	604,380
65	Albania	586,255
66	Bosnia and Herzegovina	574,327
67	Nigeria	482,825
68	Costa Rica	443,718
69	Latvia	429,349
70	Gabon	267,996
71	Czech Republic	214,645
72	Croatia	165,138
73	Bangladesh	155,480
74	Ethiopia	140,544
75	Norway	80,798
76	Kenya	57,100
77	Sierra Leone	21,375

### Accepted Coverage Requests List of all entities - Public Sector During 2022 and 2023

#### "Descending order"

- 1	<u></u>			
Order.	Entity Name	2022	2023	Value Change
1	Libyana Mobile Phone Company	14,710,410	333,066,651	318,356,241
2	Libyan Iron and Steel Company	411,281,651	188,568,823	-222,712,828
3	Almadar Aljadid Company	39,897,381	134,189,172	94,291,791
4	Administrative Centres Development Authority	55,494,545	58,928,103	3,433,558
5	General Authority of the Social Solidarity Fund	0	51,900,000	51,900,000
6	Libya Telecom and Technology Company J.S.C	61,322,662	47,567,566	-13,755,096
7	Arab Union Contracting Company J.S.C	34,729,500	45,586,990	10,857,490
8	Hatef Libya Company	7,244,936	38,378,771	31,133,835
9	Afriqiyah Airways	26,293,130	24,404,383	-1,888,747
10	Libyan International Telecommunications Company	15,440,877	15,097,989	-342,888
11	Aljeel Aljadded Technology Company	8,367,739	14,802,960	6,435,221
12	Misurata Free Zone	13,644,282	11,645,834	-1,998,448
13	Libya Insurance Company	7,446,855	11,095,594	3,648,739
14	Libyan Airlines	7,048,088	9,085,969	2,037,881
15	National Mills and Feed Company	41,136,521	8,975,846	-32,160,675
16	General Electricity J.S.C	16,215,128	8,039,172	-8,175,956

17	Al Ahlia Cement J.S.C	12,199,889	7,756,102	-4,443,787
18	Social Security Fund	101,664,247	7,252,964	-94,411,283
19	Housing and Utilities Projects Implementation Authority	10,613,406	5,323,320	-5,290,086
20	Muamalat Financial Services Company	3,883,836	5,077,319	1,193,483
21	Tunisair Branch	8,723,688	4,420,000	-4,303,688
22	General Company for General Cleaning Services Tripoli	4,267,272	3,639,127	-628,145
23	Authority for the Construction and Maintenance of Ports and Fishing Harbours	0	2,315,300	2,315,300
24	Libyan Ports Company	1,605,512	2,162,894	557,382
25	Alenma Electric Investment Company	3,831,598	2,153,150	-1,678,448
26	General Water Conversion Company	0	2,013,448	2,013,448
27	General Company for Paper and Printing	0	1,994,750	1,994,750
28	High Commission for the Care of People with Special Needs	0	1,949,824	1,949,824
29	Social Welfare Fund at the Ministry of Interior	0	1,300,694	1,300,694
30	Libyan Federation of Insurance Companies	1,507,209	1,236,960	-270,249
31	Pediatric Hospital Benghazi	0	1,200,000	1,200,000
32	State Company for Importing Security Goods J.S.C	2,287,685	1,106,105	-1,181,580
33	Civil Status Department	0	1,013,636	1,013,636
34	Systems Company for Electrical Construction J.S.C	860,030	907,019	46,989
35	Qafila Insurance Company	726,312	855,856	129,544
36	University Hospital Tripoli	503,634	740,896	237,262
37	Ras Ajdir Musaed new highway project Implementation	0	498,751	498,751
38	Arab Company for Storage and Agricultural Investment	355,765	456,693	100,928
39	Libyan Accreditation Centre	0	443,290	443,290
40	Libyan Ground Services Company	0	394,619	394,619
41	Libya Post Company	541,427	245,865	-295,562
	I.			

University of Benghazi	0	174,977	174,977
Trucks and Buses Company	204,898	117,120	-87,778
Applied Research and Development Authority	0	112,348	112,348
Libyan Anama Insurance Company J.S.C	3,600	30,203	26,603
Tatweer Real Estate and Tourism Investment Company	0	14,000	14,000
Libyan Numbering Association	5,018	6,116	1,098
National Agricultural Aviation Authority	0	1,829	1,829
Libyan Academy for Communications and Informatics Company	38,364	380	-37,984
Awqaf General Authority and Islamic Affairs	1,084,356	0	-1,084,356
Libyan Capital Market holding	25,500	0	-25,500
Libyan Authority for Scientific Research	1,603,829	0	-1,603,829
National Center of Meteorology	829,877	0	-829,877
Libyan Post, Telecommunications and Information Technology Company	76,396	0	-76,396
Airports Authority	9,728,921	0	-9,728,921
National Company for Veterinary Medicines and Agricultural Pesticides J.S.C	1,132,478	0	-1,132,478
Poultry and Cows Complex - Ghout Al Sultan	217,458	0	-217,458
	Trucks and Buses Company Applied Research and Development Authority Libyan Anama Insurance Company J.S.C Tatweer Real Estate and Tourism Investment Company Libyan Numbering Association National Agricultural Aviation Authority Libyan Academy for Communications and Informatics Company Awqaf General Authority and Islamic Affairs Libyan Capital Market holding Libyan Authority for Scientific Research National Center of Meteorology Libyan Post, Telecommunications and Information Technology Company Airports Authority National Company for Veterinary Medicines and Agricultural Pesticides J.S.C	Trucks and Buses Company  Applied Research and Development Authority  0  Libyan Anama Insurance Company J.S.C  3,600  Tatweer Real Estate and Tourism Investment Company  0  Libyan Numbering Association  5,018  National Agricultural Aviation Authority  0  Libyan Academy for Communications and Informatics Company  38,364  Awqaf General Authority and Islamic Affairs  1,084,356  Libyan Capital Market holding  25,500  Libyan Authority for Scientific Research  National Center of Meteorology  829,877  Libyan Post, Telecommunications and Information Technology Company  76,396  Airports Authority  9,728,921  National Company for Veterinary Medicines and Agricultural Pesticides J.S.C  1,132,478	Trucks and Buses Company  Applied Research and Development Authority  0 112,348  Libyan Anama Insurance Company J.S.C 3,600 30,203  Tatweer Real Estate and Tourism Investment Company  0 14,000  Libyan Numbering Association 5,018 6,116  National Agricultural Aviation Authority 0 1,829  Libyan Academy for Communications and Informatics Company 38,364 380  Awqaf General Authority and Islamic Affairs 1,084,356 0  Libyan Capital Market holding 25,500 0  Libyan Authority for Scientific Research 1,603,829 0  National Center of Meteorology 829,877 0  Libyan Post, Telecommunications and Information Technology Company 76,396 0  Airports Authority 9,728,921 0  National Company for Veterinary Medicines and Agricultural Pesticides J.S.C 1,132,478 0

### Accepted Coverage Requests According to Goods or Services - Public Sector

#### **During 2022 and 2023**

"Descending order"

Order.	Goods or services	2022	2023	Value Change
1	Libyana Mobile Phone Company Requirements	372,821	226,047,103	225,674,282
2	Iron and steel plant operating requirements	269,049,064	186,545,844	-82,503,220
3	Communications and IT Services	54,322,660	120,010,793	65,688,133
4	Almadar Aljadid Requirements	18,495,995	119,160,257	100,664,262
5	Production and operation requirements	101,614,345	91,108,840	-10,505,505
6	Electronic Devices	26,860,959	56,682,673	29,821,714
7	General Authority of the Social Security Fund	0	51,900,000	51,900,000
8	Arab Union Contracting Company	0	28,941,250	28,941,250
9	Hatef Libya Company Operating Requirements	0	26,964,828	26,964,828
10	Airline Transfers	6,530,922	18,955,184	12,424,262
11	Insurance Company Transfers	8,503,978	12,942,050	4,438,072
12	Building Materials and Construction Supplies	59,021,775	12,656,945	-46,364,830
13	Libya Telecom and Technology Company	47,156,122	10,736,434	-36,419,688
14	Production and Operation Services	0	9,359,040	9,359,040
15	Feeds	18,683,735	8,425,000	-10,258,735
16	General Electricity Company Supplies	16,410,088	8,365,340	-8,044,748
17	Machinery and Equipment	100,733,506	8,305,440	-92,428,066
18	Afriqiyah Airways	19,658,965	7,937,269	-11,721,696
19	Social Security Fund	17,142,319	7,252,964	-9,889,355
20	Libyan Airlines Requests	6,715,998	6,636,918	-79,080
21	Medicines	1,603,829	5,629,344	4,025,515

	<u></u>			
22	Transportation, tires, batteries and spare parts	3,418,540	4,936,418	1,517,878
23	Tunisair	8,723,688	4,420,000	-4,303,688
24	Housing and Utilities Projects Authority	7,938,219	4,061,781	-3,876,438
25	Operating needs of Muamalat	3,883,836	3,924,351	40,515
26	Port operation and maintenance requirements	0	2,653,873	2,653,873
27	General Water Conversion Company Supplies	0	2,013,448	2,013,448
28	Stationery	0	1,994,750	1,994,750
29	Libyan Ports Company	753,479	1,809,209	1,055,730
30	Social Welfare Fund	0	1,300,694	1,300,694
31	Health Treatment Transfers	0	1,200,000	1,200,000
32	State Company for Importing Security Goods	2,263,569	1,106,105	-1,157,464
33	National Cement Company	717,826	963,807	245,981
34	Household and Electrical	1,036,583	813,828	-222,755
35	Clothing and Shoes	24,116	755,974	731,858
36	Essential Commodity Production Requirements	110,422,995	675,815	-109,747,180
37	Agricultural	0	456,693	456,693
38	Insurance Companies Requests	621,826	182,873	-438,953
39	Training Course Transfers	1,180,441	172,348	-1,008,093
40	Miscellaneous	0	114,977	114,977
41	Libyan Federation of Insurance Companies	0	93,690	93,690
42	Port Operating Requirements	30,877	15,112	-15,765
43	Tatweer Real Estate and Tourism Investment Company	0	14,000	14,000
44	Libyan Numbering Association	0	6,116	6,116
45	Qafila Insurance Company	104,486	0	-104,486
46	Airports Authority	8,635,515	0	-8,635,515
47	General Services Company	294,043	0	-294,043

48	Housing Projects Authority Requests	2,675,187	0	-2,675,187
49	GS1 subscription fees	5,281	0	-5,281
50	Goods for public services	613,273	0	-613,273
51	Miscellaneous Food Commodities	106,650	0	-106,650
52	Agricultural	249,115	0	-249,115
53	Veterinary drugs	1,132,478	0	-1,132,478
54	Awqaf General Authority	1,084,356	0	-1,084,356
55	Tuition Fees Transfer	2,450	0	-2,450

### Accepted Coverage Requests According to Country of Origin - Public Sector During 2022 and 2023

#### "Descending order"

"Value in US	S	U	in	ue	"Va
--------------	---	---	----	----	-----

Order.	Country of origins	2022
1	Oman	214,026,639
2	Tunisia	137,691,500
3	China	108,381,999
4	Brazil	63,422,709
5	Turkey	51,776,761
6	Bahrain	50,636,054
7	United Kingdom	44,679,197
8	Russian Federation	30,917,688
9	United Arab Emiratis	30,876,179
10	Italy	27,119,141
11	Ukraine	20,119,090
12	Sweden	20,112,725
13	Germany	20,018,222
14	Europe	18,979,112
15	Spain	18,549,015
16	Egypt	11,582,428
17	Algeria	8,030,000
18	South Korea	6,454,140
19	Austria	6,362,248
20	Hong Kong S.A.R.	6,350,319
21	India	6,282,968
22	Belgium	4,767,112
23	Saudi Arabia	3,104,396
24	France	2,811,848

		"Value in USD"
Order.	Country of origins	2023
1	China	395,497,055
2	Sweden	113,097,289
3	Bahrain	77,482,709
4	Brazil	74,027,618
5	Turkey	53,937,398
6	South Korea	51,900,000
7	Tunisia	44,135,798
8	United Kingdom	40,819,986
9	United States	31,494,567
10	Hong Kong S.A.R.	27,229,705
11	Italy	14,018,714
12	United Arab Emirates	13,676,073
13	Netherlands	12,979,519
14	Egypt	12,848,643
15	Germany	12,715,823
16	Finland	10,298,269
17	Europe	9,209,540
18	Russian Federation	8,838,000
19	Spain	5,634,375
20	Saudi Arabia	5,596,386
21	India	4,759,119
22	France	4,695,740
23	Belgium	4,287,714
24	Ireland	3,936,656

25	Netherlands	2,344,876
26	United States	2,066,403
27	Thailand	1,960,560
28	Greece	1,320,541
29	Jordan	1,172,719
30	Morocco	1,019,121
31	Malta	872,453
32	Portugal	778,016
33	Slovenia	707,388
34	Switzerland	608,946
35	Serbia	401,044
36	Poland	373,088
37	Denmark	363,615
38	Finland	264,269
39	Pakistan	248,655
40	Hungary	230,295
41	Japan	212,150
42	Singapore	174,914
43	Luxembourg	142,073
44	Libya	109,672
45	Lebanon	104,486
46	Bulgaria	82,186
47	Ivory Coast	73,904
48	Ireland	29,608
49	Mauritius	26,500
50	Swaziland	25,468
51	Slovakia	17,220
52	Кепуа	10,400
53	Canada	3,850

25	Malta	3,256,181
26	Poland	2,968,378
27	Jordan	2,920,610
28	Austria	2,693,794
29	Thailand	2,202,548
30	Japan	1,570,037
31	Slovenia	1,435,519
32	Luxembourg	1,353,111
33	Greece	1,039,304
34	Australia	774,468
35	Mauritius	731,746
36	Romania	625,131
37	Denmark	561,050
38	Morocco	486,014
39	Malaysia	415,455
40	Switzerland	406,867
41	Portugal	333,731
42	Bulgaria	294,538
43	Lebanon	262,141
44	Norway	259,262
45	Oman	163,263
46	Algeria	110,850
47	Bosnia and Herzegovina	91,140
48	Qatar	79,219
49	Europe	46,651
50	Canada	26,520
51	Kenya	10,400
52	Sierra Leone	4,539
53	Singapore	3,409
54	Hungary	2,993
55	Senegal	2,902
56	Ghana	911
	-	

#### **Accepted Coverage Requests**

#### According to Beneficiary Country - Public Sector

#### **During 2022 and 2023**

#### "Descending order"

"Value in USD"

Order.	Country of origins	2022
1	Tunisia	145,733,981
2	Oman	129,343,501
3	United States	102,536,217
4	Switzerland	76,888,723
5	Turkey	76,388,021
6	China	60,756,689
7	Bahrain	51,776,761
8	United Kingdom	44,672,008
9	Austria	42,887,669
10	Hong Kong S.A.R.	32,638,229
11	United Arab Emirates	28,193,529
12	Italy	27,753,524
13	Sweden	19,690,183
14	Spain	19,023,936
15	Germany	18,778,863
16	Egypt	11,578,828
17	Algeria	8,030,000
18	South Korea	6,454,140

		"Value in USD"
Order.	Country of origins	2023
1	China	353,121,510
2	Sweden	114,025,798
3	United States	78,124,527
4	Bahrain	77,482,709
5	United Kingdom	65,292,947
6	Tunisia	54,349,429
7	South Korea	51,900,000
8	Turkey	48,262,157
9	Hong Kong S.A.R.	43,706,577
10	Austria	19,767,815
11	United Arab Emirates	18,052,540
12	Spain	16,969,157
13	Italy	13,945,995
14	Germany	13,747,202
15	Netherlands	12,961,891
16	Egypt	12,876,106
17	Switzerland	12,298,843
18	Finland	9,792,604

19	India	4,797,968
20	France	3,723,345
21	Saudi Arabia	3,127,515
22	Belgium	2,746,070
23	Netherlands	2,096,512
24	Greece	1,320,541
25	Malta	1,250,970
26	Jordan	1,172,719
27	Morocco	1,068,276
28	Slovenia	707,388
29	Serbia	634,724
30	Denmark	519,122
31	Bulgaria	513,735
32	Finland	405,902
33	Portugal	346,467
34	Pakistan	248,655
35	Japan	212,150
36	Singapore	174,914
37	Luxembourg	142,073
38	Saint Marino	116,873
39	Lebanon	100,749
40	lvory Coast	73,904
41	Sierra Leone	42,874
42	Mauritius	36,082
43	Ireland	29,608
44	Swaziland	25,468
45	Hungary	17,596
46	Kenya	10,400
47	Canada	3,850
48	Senegal	2,875
49	Poland	1,783

19	Slovenia	6,505,508
20	Saudi Arabia	5,519,686
21	France	5,313,160
22	Belgium	4,543,090
23	India	3,648,273
24	Malta	3,465,716
25	Jordan	3,147,550
26	Denmark	2,030,957
27	Ireland	1,282,812
28	Japan	1,231,000
29	Mauritius	731,746
30	Greece	697,554
31	Slovakia	578,825
32	Norway	489,904
33	Morocco	486,014
34	Malaysia	358,756
35	Portugal	333,731
36	Bulgaria	294,538
37	Lebanon	262,141
38	Luxembourg	183,111
39	Europe	148,592
40	Algeria	110,850
41	Singapore	81,814
42	Qatar	79,219
43	Canada	26,520
44	Kenya	10,400
45	Sierra Leone	4,539
46	Senegal	2,902
47	Poland	2,663

#### Accepted Coverage Requests - Banking Sector

#### During 2022 and 2023

"Descending order"

"Value in USD"

Order.	Bank	2022	2023
1	First Gulf Libyan Bank J.S.C	0	14,015,551
2	United Bank for Commerce and Investment	4,005,205	3,193,939
3	Aman Bank for Trade and Investment	896,763	2,784,330
4	Andalus Bank Company	517,080	2,214,297
5	Libyan Islamic Bank	382,407	944,430
6	Nuran Banks J.S.C	936,857	0

#### $According \ to \ Goods \ and \ Services$

"Descending order"

	"Value in USD"	
Order.	Goods or Services	2023
1	Profit Transfer to the Foreign Partner - First Gulf Bank of Libya	14,015,551
2	Profit Transfer to the Foreign Partner - The United Bank	3,193,939
3	System Support Services - Banks	1,212,126
4	Protection System Costs	993,999
5	Visa raw cards	532,519
6	Payment of a guarantee value	500,000
7	Financial guarantee MasterCard	450,000
8	Display screens	414,033
9	Purchase of system licenses	337,733
10	Payment of the guarantee value	300,000
11	Paper Counting Machines	284,539
12	20 ATM machines and spare parts	274,077
13	External transfer	200,000
14	Android Devices	126,763
15	400 POS devices	101,410
16	Air Conditioning	56,990
17	Foreign Transfer	20,000
18	Multiple Documentation - Maintenance	20,000
19	Reimbursement of SWIFT expenses	19,496
20	Programming	19,191
21	Renewal of technical support services	17,158
22	Renewing Services Fee	12,772
23	Prepaid Cards	11,750
24	Review of the SWIFT system	5,788
25	Software Products and Services	4,944
26	System Licenses	4,944
27	External transfer	4,944
28	Subscription Fees	4,944
29	Oracle software customization	4,500
30	Payments for products	4,200
31	Membership fees	2,237
32	ATM Cards	2,000
	!	

#### According to Country of Origin - Banking Sector

#### During 2023

#### "Descending order"

"Value in USD"

Order.	Country of origin	2023
1	United Arab Emirates	14,471,164
2	Bahrain	3,193,939
3	Canada	1,000,000
4	Morocco	993,999
5	China	642,206
6	Egypt	533,162
7	Spain	532,519
8	United States	527,391
9	France	284,539
10	Hungary	274,077
11	Germany	194,401
12	India	144,500
13	Netherlands	89,600
14	Tunisia	88,732
15	South Korea	56,990
16	Belgium	38,992
17	Switzerland	38,535
18	Lebanon	25,788
19	United Kingdom	22,013

#### According to Beneficiary Country - Banking Sector

#### "Descending order"

Order.	Beneficiary Country	2023
1	United Arab Emirates	15,019,578
2	Bahrain	3,468,016
3	United States	1,450,000
4	Morocco	1,222,172
5	Egypt	533,162
6	Spain	532,519
7	France	284,539
8	Germany	194,401
9	India	144,500
10	Netherlands	89,600
11	Tunisia	88,732
12	Belgium	38,992
13	Switzerland	38,535
14	Lebanon	25,788
15	United Kingdom	22,013

## Accepted Coverage Requests Foreign Transfers - Salaries During 2022 and 2023

"Descending order"

"Value in USD"

Order.	Entity	2022	2023
1	Embassy of the Republic of Turkey - Visa Fees Costs	0	21,731,052
2	Salary transfers for foreigners (106)	1,694,187	1,579,483
3	Flight Transfer - Transfer of surplus sales to Tunisian services	1,927,131	1,155,779
4	Embassy of the State of Qatar - Visa Fees Costs	0	3,083

#### According to Beneficiary Country - Foreign Transfers (Salaries)

"Descending order"

	"Value in USD"	
Order.	Beneficiary Country	2023
1	Turkey	21,774,035
2	Tunisia	1,217,933
3	Ukraine	253,432
4	India	205,107
5	Egypt	200,790
6	Poland	185,437
7	Bulgaria	135,736
8	Jordan	102,315
9	Philippines	91,661
10	Canada	43,510
11	Moldova	41,340
12	Sudan	41,000
13	United Arab Emirates	34,010
14	Germany	19,580
15	Syria	19,500
16	Bangladesh	18,796
17	Slovakia	14,000
18	Cameroon	11,890
19	Italy	11,402
20	Qatar	10,083
21	United States	10,000
22	Hungary	9,700
23	Uzbekistan	7,200
24	Iraq	6,740
25	France	4,200