Central Bank of Libya

Commercial Banks' Uses of Foreign Exchange

From 1/1 – to 29/02/2024



Prepared by:

Research and Statistics, and Banking and Monetary Supervision

Departments



Foreign Exchange Expenditures' Movement Analysis

From 1/1 – to 29/02/2024

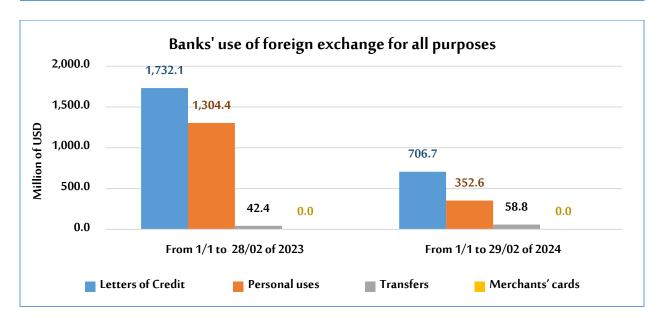
The total uses of foreign exchange by banks from 1/1 - to 29/02/2024 amounted to about \$1,118,121,545 compared to \$3,078,886,837 during the same months of 2023, with an increase of about \$1,960,765,292 at a rate of 63.7%.

The letters of credit accounted for **63.2**% of total bank uses of foreign exchange, personal purposes accounted for **31.5**% of total bank uses of foreign exchange, while transfers accounted for only **5.3**% of total uses.

The actual banks' uses of foreign exchange for all purposes

" in USD "

Expense	From 1/1 to 28/02 of <mark>2023</mark>	From 1/1 to 29/02 of 2024	Change in value	Percentage change
Letters of Credit	1,732,107,206	706,650,828	-1,025,456,378	59.2-
Transfers	42,387,668	58,837,817	16,450,149	38.8
Personal uses	1,304,391,963	352,632,900	-951,759,063	73.0-
Merchants' cards	-	0	-	-
Total	3,078,886,837	1,118,121,545	-1,960,765,292	63.7-





Amounts sold to banks in foreign exchange for all purposes:

According to the table below, which illustrates the values sold of foreign exchange by banks, it is clear that Jumhouria Bank was the most bank purchased foreign exchange from 1/1 — to 29/02/2024 with a market share of 15.9%, as the total amounts of foreign exchange purchased was about \$177,664,517 followed by Nuran Bank with a value of \$150,617,301, then National Commercial Bank was in the third place with a value of \$145,441,239. Then Aman Bank for Trade and Investment was ranked fourth with a value of \$93,337,400, then the following banks come in terms of relative importance in order: Andalus Bank, Wahda Bank, the United Bank, Libyan Islamic Bank and Sahara Bank. of the banks as shown in the table below, which also contains the order in which they were Banks during the same period last year 2023.

Ranking of banks according to the total amounts sold of foreign exchange.

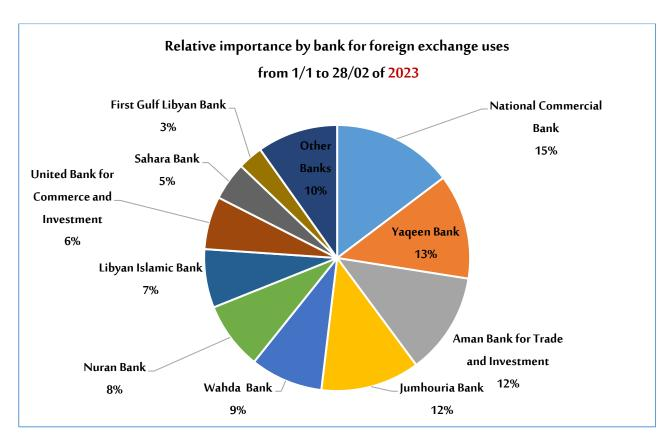
	Fı	om 1/1 to 28/02 of <mark>2</mark>	023	Fr	om 1/1 to 29/02 of <mark>20</mark>)24
Bank	Order	Value in USD	Market Share	Order	Value in USD	Market Share
Jumhouria Bank	4	370,523,114	12.0%	1	177,664,517	15.9%
Nuran Bank	6	253,054,535	8.2%	2	150,617,301	13.5%
National Commercial Bank	1	452,717,358	14.7%	3	145,441,239	13.0%
Aman Bank for Trade and Investment	3	381,211,064	12.4%	4	93,337,400	8.3%
Andalus Bank	14	44,349,118	1.4%	5	85,208,027	7.6%
Wahda Bank	5	271,830,640	8.8%	6	83,944,242	7.5%
United Bank for Commerce and Investment	8	198,024,036	6.4%	7	76,910,292	6.9%
Libyan Islamic Bank	7	219,277,419	7.1%	8	59,718,469	5.3%
Sahara Bank	9	142,825,509	4.6%	9	55,659,429	5.0%
North African Bank	13	59,622,838	1.9%	10	55,589,869	5.0%
First Gulf Libyan Bank	10	93,607,172	3.0%	11	53,352,117	4.8%
Bank of Commerce and Development	19	486,800	0.0%	12	25,765,472	2.3%
Assaray Trade and Investment Bank	12	64,785,157	2.1%	13	25,598,528	2.3%
Alwaha Bank	16	8,765,953	0.3%	14	11,507,142	1.0%
Libyan Foreign Bank	18	1,558,992	0.1%	15	7,879,195	0.7%
Mediterranean Bank	17	6,989,598	0.2%	16	4,245,208	0.4%
Alwafa Bank	11	77,253,398	2.5%	17	3,160,936	0.3%
Tadhamon Bank	15	38,450,857	1.2%	18	2,539,767	0.2%
Alejma'a Alarabi Bank	20	0	0.0%	19	0	0.0%
Yaqeen Bank	2	393,553,280	12.8%	20	-17,606	0.0%
Total	-	3,078,886,837	%100.0	-	1,118,121,545	%100.0

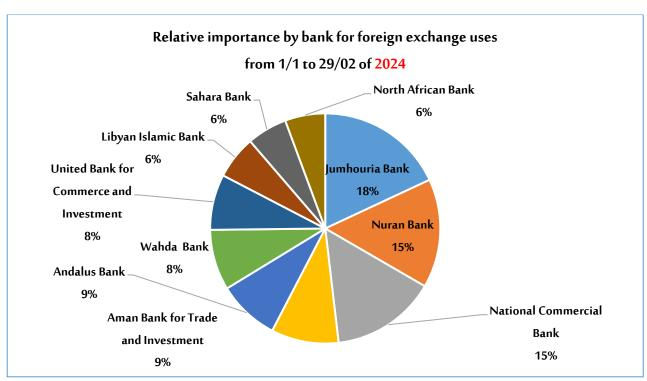


Amounts sold to banks in foreign exchange - According to purpose.

"In Millions of USD"

		Letters of	Credit	Trai	nsfers	Personal Purposes		Merchants' cards	
Order	Bank	From 1/1 to 28/02 of	From 1/1 to	From 1/1 to	From 1/1 to	From 1/1 to 28/02	From 1/1 to 29/02	From 1/1 to 28/02	From 1/1 to 29/02
		2023	29/02 of 2024	28/02 of 2023	29/02 of <mark>2024</mark>	of 2023	of 2024	of 2023	of 2024
-1	Jumhouria Bank	172,436,018	134,524,899	175,596	715,618	197,911,500	42,424,000	-	0
-2	Nuran Bank	188,751,725	113,539,078	1,198,303	7,245,423	63,104,507	29,832,800	-	0
-3	National Commercial Bank	167,880,705	99,612,739	4,202,801	0	280,633,852	45,828,500	-	0
-4	Aman Bank for Trade and Investment	99,748,801	63,434,800	0	842,200	281,462,263	29,060,400	-	0
-5	Andalus Bank	42,676,044	61,746,683	1,673,074	10,947,844	0	12,513,500	-	0
-6	Wahda Bank	218,246,158	43,694,642	613,412	0	52,971,069	40,249,600	-	0
-7	United Bank for Commerce and Investment	56,596,147	42,264,292	3,193,939	0	138,233,950	34,646,000	-	0
-8	Libyan Islamic Bank	175,624,969	28,406,053	10,697,733	2,289,417	32,954,717	29,023,000	-	0
-9	Sahara Bank	42,592,371	30,522,492	2,418,812	1,791,337	97,814,327	23,345,600	-	0
-10	North African Bank	44,795,988	20,875,752	8,914,085	5,877,017	5,912,765	28,837,100	-	0
-11	First Gulf Libyan Bank	89,363,450	47,376,333	4,180,722	5,325,184	63,000	650,600	-	0
-12	Bank of Commerce and Development	0	0	0	15,423,772	486,800	10,341,700	-	0
-13	Assaray Trade and Investment Bank	63,616,563	13,764,828	0	0	1,168,594	11,833,700	-	0
-14	Alwaha Bank	1,317,838	848,121	0	1,955,821	7,448,115	8,703,200	-	0
-15	Libyan Foreign Bank	994,147	960,711	469,615	6,424,184	95,230	494,300	-	0
-16	Mediterranean Bank	6,587,203	2,122,908	0	0	402,395	2,122,300	-	0
-17	Alwafa Bank	76,697,633	1,846,036		0	555,765	1,314,900	-	0
-18	Tadhamon Bank	38,450,857	1,128,067	0	0	0	1,411,700	-	0
-19	Alejma'a Alarabi Bank	0	0	0	0	0	0	-	0
-20	Yaqeen Bank	245,730,590	-17,606	4,649,577	0	143,173,114	0	-	0
	Total Grand	1,732,107,206	706,650,828	42,387,668	58,837,817	1,304,391,963	352,632,900	-	0





Accepted bank requests to cover Letters of Credit and transfers, except for personal purposes, from 1/1 - to 29/02/2024:

The number of companies, factories, public entities, and other entities whose applications were approved to purchase foreign exchange from 1/1 - to 29/02/2024 has reached (375), with a number of total requests amounting to 973 applications. Most of these applications were made in purpose to cover letters of credit, which were 705 applications, 72.5% of the total applications, as shown in the following tables:

Number of accepted applications for foreign exchange purchase - by sectors

Sectors	Number of companies, factories, or entities
Private Sector	343
Public Sector	16
Miscellaneous Entities	16
Total	375

Number of Accepted Applications for Foreign Exchange Purchase by Type of Transfer

	Number of requests			Total	Relative
Transfer type	Private Sector	Public Sector	Banking Sector	iotai	Importance %
Letters of Credit	689	16	0	705	78.6%
Commercial Transfers	122	8	3	133	10.6%
Airlines Transfers	0	58	0	58	4.6%
Other Transfers	14	31	4	49	3.9%
Insurance Transfers	7	7	0	14	1.1%
Salary Transfers - Foreigners	0	0	14	14	1.1%
Industrial Transfers	0	0	0	0	0.0%
Gold Importing Transfers	0	0	0	0	0.0%
Total	832	120	21	973	100.0%

1. Private Sector

The number of private sector companies and factories reached (375) whose requests for foreign exchange from banks to cover Letters of credit and other transfers were approved during the period (1/1 - until 29/02/2024), where requests for the purchase of foreign exchange by the private sector to import Miscellaneous Food Commodities ranked first of the total purchase requests during the period, constituting 38.3% of the total foreign exchange purchase requests. As for private sector companies, Al Mamoura Company for Food Industries, Mills and Feed ranked first during the period. The following tables show orders for the purchase of the most important goods or services, as well as purchase orders according to the most important hundred companies during theperiod (1/1 - until 29/02/2024).

Purchase orders for the top fifty goods or services - private sector During the period (1/1 - 29/02/2024)

Order.	Goods or services	Value in USD	Relative Importance %
-1	Miscellaneous Food Commodities	291,654,563	38.3%
-2	Production and Operation Supplies	108,044,173	14.2%
-3	Live and frozen meat	75,227,081	9.9%
-4	Essential Commodity Production Requirements	58,442,175	7.7%
-5	Feed	53,608,296	7.0%
-6	Agricultural equipment and materials	26,784,916	3.5%
-7	Milk, diapers and baby food	21,230,594	2.8%
-8	Airlines Transfers	19,520,456	2.6%
-9	Cheeses	17,939,966	2.4%
-10	Transportation, tires, batteries, and spare parts	12,959,971	1.7%
-11	Milk	12,480,994	1.6%
-12	Libyan Air Transport Company	10,874,195	1.4%
-13	Building Materials and Construction Supplies	9,241,197	1.2%
-14	Machinery and Equipment	7,528,546	1.0%

-15	Special requests for Libyan Wings Company	5,587,542	0.7%
-16	Fruits and Vegetables	5,141,585	0.7%
-17	Household and Household Electrical	4,014,497	0.5%
-18	Electronic Equipment	3,194,944	0.4%
-19	Medicines	2,850,519	0.4%
-20	Production and Operation Services	2,470,907	0.3%
-21	Fish and Marines	2,346,663	0.3%
-22	Clothing and Shoes	1,644,549	0.2%
-23	Oia Airlines expenses	1,468,342	0.2%
-24	Various navigational services	1,222,596	0.2%
-25	Sanitary materials	727,400	0.1%
-26	Insurance Companies Transfers	682,042	0.1%
-27	ICT Services	650,000	0.1%
-28	Other Goods	568,222	0.1%
-29	Stationery	567,651	0.1%
-30	Ghadames Airlines Company	498,285	0.1%
-31	Cleaning Materials	374,168	0.0%
-32	Burniq Air requests	361,078	0.0%
-33	Furniture	336,017	0.0%
-34	Goods for public services	266,962	0.0%

Purchase orders by the most important hundred companies - private sector During the period (1/1 - 29/02/2024)

"Descending order"

" in USD "

Order.	Company or factory	Value in USD
1	Al Mamoura Company for Food Industries, Mills and Feed	45,233,137
2	Wadi Aljawf Company for Mills, Fodder and Rice Mills	41,790,908
3	Aljadid Company for Importing Foodstuffs	35,380,706
4	Mutahad Alliybii Beverage Bottling Company	21,152,837
5	Al Naseem Food Industries Company	19,585,702
6	Birniq Liltayaran Company	15,420,672

_		45.05 4.630
7	Bustan Libia Company for importing foodstuffs, livestock and meat	15,054,620
8	AlMamoura Company for Importing and Distributing Foodstuffs	14,567,026
9	Sama Alliybih Company for importing foodstuffs, livestock and meat	14,298,000
10	AlMaamoura Company for Agricultural and Animal Investment.	14,118,000
11	Alsaraya Alruqia Company for importing foodstuffs, vegetables, fresh fruits, livestock and meat	13,751,991
12	Alliybiu Alkabir company for the manufacture of semolina and flour	13,375,000
13	Basmat Aljawda Company for importing foodstuffs, livestock, meat and fruits	13,352,723
14	Majmueat Alaimtiaz Company for mills, rice mills and vegetable packaging	12,905,500
15	Alliybiu Assareaa Company for Civil Aviation, Handling and Air Cargo	11,742,507
16	Beta Polymer Factory for manufacturing raw materials for chemical industries	10,698,600
17	Judi Food Industries Company	8,372,951
18	Aljawdat Alealamiat Al'uwlaacompany for the feed industry, flour mills and food industries	7,197,950
19	Aljawf Factory for the manufacture of paints and pastes	7,165,500
20	Kunuz Libia Company for Mills, Feeds and Rice Mills	6,990,384
21	Alsharq Alliybiu Company for Mills, Feeds and Rice Mills	6,923,500
22	Afriqya Litaebiat Almashrubat Company	6,736,219
23	Banurama Libya Lisinaeat al'aelaf Company	6,691,750
24	Farah Lisinaeat Almawadi Alghidhayiya Company	6,625,000
25	Alsadu Company for Mills and Feed Industry	6,615,000
26	Alraabiat Alkhadra' Company for Importing Foodstuffs	6,564,311
27	Aliairtiqa' Almumayaz Company for food industries, mills and rice mills	6,443,370
28	Almaraei Alkhisba company for mills, fodder and rice mills	6,380,000
29	Al Mabrouka Food Industries Company	6,210,300
30	Libyan Wings Airlines Ltd.	6,172,542
31	Al Rabie Feed Industry Factory	5,870,000
32	Majmueat Altharwat Alhayawaniat Alhaya Company for importing foodstuffs, livestock and meat	5,724,500
33	Alfada' Aldhahabiu Company for Importing Foodstuffs	5,601,857
34	Alwisam Aldhahabiu Company for the manufacture of flour and rice mills	5,492,900
35	Alnuwras Company for the manufacture of feed, mills and rice mills	5,430,000
	I .	

36	Alfakhamat Aldhahabia Company for Flour Mills and Feed Industry	5,015,000
37	Tripoli Alkubraa Company for Manufacturing and Packing Tomatoes and Foodstuffs	5,015,000
38	Al-Nag Al-Kabir Company for importing foodstuffs, livestock and meat	4,985,631
39	Al-Qabban Company for Importing Foodstuffs	4,812,900
40	Al-Thamarat Allebeeyah Company for Importing Foodstuffs	4,765,005
41	Nawarat Libya Company for importing food supplies	4,496,607
42	Adwaa Africa Company for importing foodstuffs, livestock and meat	4,392,000
43	Al-Zahra Allebyah Food Industries Company	3,997,750
44	Al-Nakhwa Allebeeyah Company for Importing Foodstuffs	3,923,000
45	Sama Almarai Company for Mills, Feed Industry and Rice Mills	3,874,375
46	Global Company for the manufacture of building materials, paints, pastes, plastics and raw materials	3,849,120
47	Alsawahel Adahabeyah Company for Importing Foodstuffs	3,809,752
48	Al-Jadeed Food Industries Company	3,783,973
49	Polyzan Company for the manufacture of paints, pastes and chemicals	3,754,800
50	Aljawdaa Araeda company for importing foodstuffs	3,717,840
51	Alqalaa Alhadethaa Company manufactures building materials, plastics and raw materials	3,687,600
52	Alqalaa Almotaleqaa Company manufactures building materials, paint, plastics and raw materials	3,616,500
53	Al-Ebdaa Company for the manufacture of detergents, soap and their supplies	3,510,000
54	Adwaa Al-Qarabulli Flour Mills Company	3,410,625
55	Al Sadd Alhadeethaa Mills and Feed Industry Company	3,300,000
56	Jisr Alkaleej Company for Importing Livestock and Meat	3,262,000
57	Tareeq Al Qarah Company for Importing Foodstuffs	3,210,314
58	Mediterranean Sky Aviation Company	3,143,299
59	Al Sahel Company for Importing Livestock and Meat	3,035,203
60	Rabat Al Wathiq Company for Importing Foodstuffs, Livestock and Meat	3,015,130
61	A-Alee Almotawaset Company for importing foodstuffs, livestock and meat	2,996,000
62	Al-Amana Company for importing maternal and child supplies	2,975,231
63	Al Zahra Company for Importing Foodstuffs	2,940,645
64	El Marouna Company for Importing Raw Materials	2,938,848

65	Al-Shorouk Allebee Mills and Feed Company	2,905,699
	Al-Allama Adawleyah Company for Importing Livestock and Meat, Limited Liability	2004507
66	Company	2,904,687
67	Al Ahlam Foam and Mattress Manufacturing Company is a subsidiary of Natco Holding	2 00 4 400
67	Company	2,904,488
68	Oia International Airlines	2,894,398
69	Almazraa Alleebeyah Aloala company for importing foodstuffs, livestock and meat	2,879,850
70	Toyota Libya Company, trade in cars and spare parts, import and export	2,868,600
71	Everest Food Industries Company	2,775,206
72	Atorooq Alhadethaa Company for the manufacture of asphalt and insulating materials	2,750,000
73	Al Safar Company for importing agricultural machinery, supplies and spare parts	2,703,250
74	Al-Tilal Allebeyah Company for Importing Foodstuffs	2,693,754
75	Aljawdaa Company for the manufacture of feed and poultry farming	2,635,300
76	Al-Mansour Company for the manufacture of asphalt and petroleum derivatives	2,550,000
77	Al Taawoun Feed Industry Factory	2,550,000
78	Al-Nabq Company for importing medicines, medical preparations, and maternal and	2,463,542
70	child supplies	2,403,342
79	Al Sahel Almotaqadem Company for Importing Foodstuffs	2,420,516
80	Al-Hadaf Company for Rice, Flour Mills and Derivatives	2,410,000
81	Al Naseem Gardens Food Industries Company	2,378,583
82	Tawasul Libya Company for Importing Electronics	2,349,120
83	Al Taliah Alhadethaa Feed Industry Limited Liability Company	2,337,500
84	Souq Al-Khamis Company for Feed Industry	2,325,000
85	Alelmeyah Company for importing medicines, medical preparations, and maternal and	2,269,717
03	child supplies	2,203,717
86	Jonob Almotawaset Food Development Company	2,265,710
87	Al Baraka Al Safiyya Company for importing medicines, medical preparations, and	2,242,429
3,	maternal and child supplies	_,_ ·_, ·_J
88	Marai Dofan Company for importing foodstuffs, livestock and meat	2,147,073
89	Al-Fath Company for Mills and Feed	2,100,000
90	Al-Mashreqa Company for Importing Animals and Birds	2,005,705
91	Afaq Al-Majarra Company for importing livestock and meat	1,997,063

92	Al-Jidar Libyan Company for Importing Transportation Means and Accessories, Limited Liability Company	1,995,128
93	Majmuaat Atheqaa Adaeama Company for importing foodstuffs, livestock and meat	1,992,855
94	Atorab Allebee company imports food materials and livestock	1,950,309
95	Al Jeera International Company for importing foodstuffs, livestock and meat	1,899,210
96	Al Tamad Poultry Breeding and Hatchery Company	1,805,937
97	Al-Metaq Al-Hadith Company for the manufacture of PVC	1,756,619
98	Al-Ghaida Company for Importing Foodstuffs	1,751,250
99	Atheqaa Adaeama Company for Importing Foodstuffs	1,722,808
100	Al-Shouf Company for Importing Foodstuffs	1,701,993

2. Public Sector

The number of public sector entities whose applications for foreign exchange to cover Letters of credit and other transfers were approved reached **16 entities** during the period (1/1 - until 29/02/2024), where the requirements for operating the iron and steel factory ranked first of the total purchase orders during the period, as it constituted 61.3% of the total foreign exchange purchase requests, while the requests occupied ICT Services the second place in terms of relative importance to constitute about 11.0%, and therefore the Libyan Iron and Steel Company ranked first, as its accepted requests for the purchase of foreign exchange recorded about 52.6 million USD during followed by the Libya Telephone Company with total acceptable requests of 7.0 million USD, and the following tables show requests for the purchase of goods or services as well as purchase orders by public authorities during the period (1/1 – until 29/02/2024).

Purchase orders by commodity or service - public sector

During the period (1/1 - 29/02/2024)

"Descending order"

Order.	Goods or services Classification	Value in USD	Relative Importance %
-1	Iron and steel plant operating requirements	52,565,468	61.3%
-2	ICT Services	9,457,502	11.0%
-3	Production and operation requirements	6,907,716	8.1%
-4	Port Operation and Maintenance Requirements	3,129,210	3.6%
-5	Afriqiyah Airways	3,121,811	3.6%
-6	Airline Transfers	2,800,901	3.3%
-7	Libyana Mobile Phone Company Requirements	2,063,037	2.4%
-8	Miscellaneous	1,945,321	2.3%
-9	Insurance Company Transfers	1,370,786	1.6%
-10	Machinery and Equipment	958,282	1.1%
-11	Household and Household Electrical	509,188	0.6%
-12	Libyan Airlines Requests	497,514	0.6%
-13	Training Course Transfers	482,480	0.6%

Purchase orders by entities - Public Sector

During the period (1/1 - 29/02/2024)

Order.	Entity Name	Value in USD
1	Libyan Iron and Steel Company	52,565,468
2	Hatef Libya Company	7,038,353
3	National Cement Company	6,543,369
4	Afriqiyah Airways	5,616,823
5	Misurata Free Zone	3,682,888
6	Libyana Mobile Phone Company	3,391,285
7	Printing and Publishing Company Al-Manhaj	1,945,321
8	Libya Insurance Company	1,192,424

9	Telecommunications Company Libyan International	1,090,901
10	Libyan Airlines	803,403
11	National Air Ground Center	768,951
12	Company Alinma Electric Investments	509,188
13	Communications and Informatics Libyan Academy for Company	467,980
14	Companies Libyan Federation of Insurance	178,362
15	Authority Insurance Supervisory	10,500
16	Company Muamalat Financial Services	4,000

3. Miscellaneous:

Accepted Coverage Requests Foreign Transfers - Salaries During the period (1/1 – 29/02/2024)

Order.	Entity	Value in USD
1	Flight Transfer - Transfer of surplus sales to Tunisian services	6,067,266
2	Salary transfers for foreigners (14)	365,018
3	Sports Club Al Ahly	431,769

According to Beneficiary Country - Foreign Transfers (Salaries)

Order.	Beneficiary Country	Value in USD
1	Tunisia	5,529,623
2	India	211,430
3	That's mine	72,625
4	Morocco	70,200
5	Poland	51,720

6	Belgium	40,000
7	Bulgaria	29,000
8	Turkey	26,530
9	Spain	11,138
10	Jordan	10,200
11	Egypt	8,300
12	Philippines	6,500



Appendices

Accepted coverage requests for all sectors from 1/1 - to 29/02/2024:

- List of all beneficiary companies and factories
- Purchase Orders by Goods or Services
- Purchase orders by country of origin of goods or services and the beneficiary country.

List of all Companies and Factories - Private Sector

From 1/1 - to 29/02/2024

Order.	Company or factory	Value in USD
1	AlMamoura Company for Food Industries, Mills and Feed	45,233,137
2	Wadi Aljawf Company for Mills, Fodder and Rice Mills	41,790,908
3	Aljadid Company for Importing Foodstuffs	35,380,706
4	Mutahad Alliybii Beverage Bottling Company	21,152,837
5	Al Naseem Food Industries Company	19,585,702
6	Birniq Liltayaran Company	15,420,672
7	Bustan Libia Company for importing foodstuffs, livestock and meat	15,054,620
8	AlMamoura Company for Importing and Distributing Foodstuffs	14,567,026
9	Sama Alliybih Company for importing foodstuffs, livestock and meat	14,298,000
10	AlMaamoura Company for Agricultural and Animal Investment.	14,118,000
11	Alsaraya Alruqia Company for importing foodstuffs, vegetables, fresh fruits, livestock and meat	13,751,991
12	Alliybiu Alkabir company for the manufacture of semolina and flour	13,375,000
13	Basmat Aljawda Company for importing foodstuffs, livestock, meat and fruits	13,352,723
14	Majmueat Alaimtiaz Company for mills, rice mills and vegetable packaging	12,905,500
15	Alliybiu Assareaa Company for Civil Aviation, Handling and Air Cargo	11,742,507
16	Beta Polymer Factory for manufacturing raw materials for chemical industries	10,698,600
17	Judi Food Industries Company	8,372,951
18	Aljawdat Alealamiat Al'uwlaacompany for the feed industry, flour mills and food industries	7,197,950
19	Aljawf Factory for the manufacture of paints and pastes	7,165,500
20	Kunuz Libia Company for Mills, Feeds and Rice Mills	6,990,384
21	Alsharq Alliybiu Company for Mills, Feeds and Rice Mills	6,923,500
22	Afriqya Litaebiat Almashrubat Company	6,736,219
23	Banurama Libya Lisinaeat al'aelaf Company	6,691,750
24	Farah Lisinaeat Almawadi Alghidhayiya Company	6,625,000
25	Alsadu Company for Mills and Feed Industry	6,615,000
26	Alraabiat Alkhadra' Company for Importing Foodstuffs	6,564,311

27	Aliairtiqa' Almumayaz Company for food industries, mills and rice mills	6,443,370
28	Almaraei Alkhisba company for mills, fodder and rice mills	6,380,000
29	Al Mabrouka Food Industries Company	6,210,300
30	Libyan Wings Airlines Ltd.	6,172,542
31	Al Rabie Feed Industry Factory	5,870,000
32	Majmueat Altharwat Alhayawaniat Alhaya Company for importing foodstuffs, livestock and meat	5,724,500
33	Alfada' Aldhahabiu Company for Importing Foodstuffs	5,601,857
34	Alwisam Aldhahabiu Company for the manufacture of flour and rice mills	5,492,900
35	Alnuwras Company for the manufacture of feed, mills and rice mills	5,430,000
36	Alfakhamat Aldhahabia Company for Flour Mills and Feed Industry	5,015,000
37	Tripoli Alkubraa Company for Manufacturing and Packing Tomatoes and Foodstuffs	5,015,000
38	Al-Nag Al-Kabir Company for importing foodstuffs, livestock and meat	4,985,631
39	Al-Qabban Company for Importing Foodstuffs	4,812,900
40	Al-Thamarat Allebeeyah Company for Importing Foodstuffs	4,765,005
41	Nawarat Libya Company for importing food supplies	4,496,607
42	Adwaa Africa Company for importing foodstuffs, livestock and meat	4,392,000
43	Al-Zahra Allebyah Food Industries Company	3,997,750
44	Al-Nakhwa Allebeeyah Company for Importing Foodstuffs	3,923,000
45	Sama Almarai Company for Mills, Feed Industry and Rice Mills	3,874,375
46	Global Company for the manufacture of building materials, paints, pastes, plastics and raw materials	3,849,120
47	Alsawahel Adahabeyah Company for Importing Foodstuffs	3,809,752
48	Al-Jadeed Food Industries Company	3,783,973
49	Polyzan Company for the manufacture of paints, pastes and chemicals	3,754,800
50	Aljawdaa Araeda company for importing foodstuffs	3,717,840
51	Alqalaa Alhadethaa Company manufactures building materials, plastics and raw materials	3,687,600
52	Alqalaa Almotaleqaa Company manufactures building materials, paint, plastics and raw materials	3,616,500
53	Al-Ebdaa Company for the manufacture of detergents, soap and their supplies	3,510,000
54	Adwaa Al-Qarabulli Flour Mills Company	3,410,625
55	Al Sadd Alhadeethaa Mills and Feed Industry Company	3,300,000
56	Jisr Alkaleej Company for Importing Livestock and Meat	3,262,000

57	Tareeq Al Qarah Company for Importing Foodstuffs	3,210,314
58	Mediterranean Sky Aviation Company	3,143,299
59	Al Sahel Company for Importing Livestock and Meat	3,035,203
60	Rabat Al Wathiq Company for Importing Foodstuffs, Livestock and Meat	3,015,130
61	A-Alee Almotawaset Company for importing foodstuffs, livestock and meat	2,996,000
62	Al-Amana Company for importing maternal and child supplies	2,975,231
63	Al Zahra Company for Importing Foodstuffs	2,940,645
64	El Marouna Company for Importing Raw Materials	2,938,848
65	Al-Shorouk Allebee Mills and Feed Company	2,905,699
66	Al-Allama Adawleyah Company for Importing Livestock and Meat, Limited Liability Company	2,904,687
67	Al Ahlam Foam and Mattress Manufacturing Company is a subsidiary of Natco Holding Company	2,904,488
68	Oia International Airlines	2,894,398
69	Almazraa Alleebeyah Aloala company for importing foodstuffs, livestock and meat	2,879,850
70	Toyota Libya Company, trade in cars and spare parts, import and export	2,868,600
71	Everest Food Industries Company	2,775,206
72	Atorooq Alhadethaa Company for the manufacture of asphalt and insulating materials	2,750,000
73	Al Safar Company for importing agricultural machinery, supplies and spare parts	2,703,250
74	Al-Tilal Allebeyah Company for Importing Foodstuffs	2,693,754
75	Aljawdaa Company for the manufacture of feed and poultry farming	2,635,300
76	Al-Mansour Company for the manufacture of asphalt and petroleum derivatives	2,550,000
77	Al Taawoun Feed Industry Factory	2,550,000
78	Al-Nabq Company for importing medicines, medical preparations, and maternal and child supplies	2,463,542
79	Al Sahel Almotaqadem Company for Importing Foodstuffs	2,420,516
80	Al-Hadaf Company for Rice, Flour Mills and Derivatives	2,410,000
81	Al Naseem Gardens Food Industries Company	2,378,583
82	Tawasul Libya Company for Importing Electronics	2,349,120
83	Al Taliah Alhadethaa Feed Industry Limited Liability Company	2,337,500
84	Souq Al-Khamis Company for Feed Industry	2,325,000
85	Alelmeyah Company for importing medicines, medical preparations, and maternal and child supplies	2,269,717
86	Jonob Almotawaset Food Development Company	2,265,710

87	Al Baraka Al Safiyya Company for importing medicines, medical preparations, and maternal and child supplies	2,242,429
88	Marai Dofan Company for importing foodstuffs, livestock and meat	2,147,073
89	Al-Fath Company for Mills and Feed	2,100,000
90	Al-Mashreqa Company for Importing Animals and Birds	2,005,705
91	Afaq Al-Majarra Company for importing livestock and meat	1,997,063
92	Al-Jidar Libyan Company for Importing Transportation Means and Accessories, Limited Liability Company	1,995,128
93	Majmuaat Atheqaa Adaeama Company for importing foodstuffs, livestock and meat	1,992,855
94	Atorab Allebee company imports food materials and livestock	1,950,309
95	Al Jeera International Company for importing foodstuffs, livestock and meat	1,899,210
96	Al Tamad Poultry Breeding and Hatchery Company	1,805,937
97	Al-Metaq Al-Hadith Company for the manufacture of PVC	1,756,619
98	Al-Ghaida Company for Importing Foodstuffs	1,751,250
99	Atheqaa Adaeama Company for Importing Foodstuffs	1,722,808
100	Al-Shouf Company for Importing Foodstuffs	1,701,993
101	Tanafas Alziraeia Company for importing agricultural machinery, supplies and spare parts	1,701,843
102	Design Modern Company for importing livestock foodstuffs and meat	1,700,576
103	AlSakia Company for importing foodstuffs, livestock and meat	1,700,324
104	Al Bawadi Al Khadraa Company for Feed Production and Grain Milling	1,695,000
105	Aamal Libya Grain Milling Company	1,680,000
106	Almashariq Aljadida Company for importing foodstuffs, livestock and frozen meat	1,673,880
107	Al Rajas Agricultural Company for importing agricultural machinery, supplies and spare parts	1,652,609
108	Sohol Libya Company for importing foodstuffs, livestock and meat	1,628,197
109	Idran Company for importing foodstuffs, livestock and meat	1,608,461
110	Huqul Alwatan Company for importing agricultural machinery and spare parts	1,606,718
111	Hulul MutakamilaCompany for importing medicines and medical equipment	1,589,533
112	Sadarat Aljadida Company for Importing Foodstuffs and Fresh Fruits	1,549,152
113	AlWahaj Company for importing foodstuffs, livestock and meat	1,537,329
114	Synaw Alduwlia Company for Importing Foodstuffs	1,503,350
115	Arous AlBayda Company for importing washi and meat, affiliated with Akakus Holding Company	1,502,200
116	Al Rabie Al Jadid Company for Importing Foodstuffs	1,472,838

117	Al Narges dawliya Company for importing maternal and child supplies	1,379,114
118	Alkuhuf Aljabalia Company for Building Materials Manufacturing	1,375,000
119	Alghidha' Alliybiu Company for importing food, livestock and meat	1,351,500
120	AlAtayeb Company for importing foodstuffs, livestock and meat	1,347,755
121	AlAndalus Company for refining and packaging vegetable oils	1,325,000
122	Majmuea AlKhaleej AlZaher Company for Importing Foodstuffs	1,275,400
123	Alam Al Aman Company for Importing Foodstuffs	1,262,096
124	Nepal Company for Importing Transportation Means and Accessories	1,255,754
125	Hatoon Company for Importing Foodstuffs	1,223,074
126	Tamar Hind Company for importing cars and their spare parts	1,218,064
127	Rawan AlAmal Company for importing foodstuffs, livestock and meat	1,216,350
128	Al Tamouh Al Arabi Company for importing foodstuffs and fresh fruits	1,201,197
129	Altanmiat Alhaditha Company for Steel Industries	1,178,505
130	Sunbulah Foodstuffs Manufacturing Company	1,166,078
131	Alriyshat Aldhahabia Company for Importing Foodstuffs is a limited liability company	1,159,065
132	Huqul Alghidha' Company for importing livestock and meat	1,158,840
133	Atimar Yunaytid Company for Importing Foodstuffs	1,148,116
134	Alsaahil AlhadithCompany for Importing Livestock and Meat	1,145,664
135	AlSada AlMutamayoz Company for Food Industries	1,137,766
136	Arwad Company for importing automobile oils and greases	1,137,545
137	AlSand Wooden Industries Company	1,136,134
138	Qimam Al Sahel Company for importing electrical and non-electrical materials and their spare parts	1,132,043
139	Hadrian Foodstuff Importing Company Limited	1,125,095
140	Majmueat Almarj Company for importing foodstuffs, livestock and meat	1,120,000
141	Sultan Al Baraka Company for Importing Foodstuffs	1,106,850
142	AlHosn AlMateen Steel Industries Company	1,093,163
143	Alwahat Almutajadida Company for importing food materials	1,089,896
144	Adwaa Al Nayzak Company for importing electronic devices, accessories and spare parts	1,069,049
145	Al Dar Al Arabiya Company for importing foodstuffs, livestock and meat	1,049,000
146	AlTaqadum International Company for importing electrical and non-electrical devices and materials and spare parts	1,043,535
147	Al Masa Company for Importing Foodstuffs	1,042,875

148	AlRaeda AlMumaytaz Company for importing foodstuffs, livestock and meat	1,023,750
149	Afdal khiar Company for importing maternal and child supplies	1,018,512
150	AlRaeda AlOula Company for importing foodstuffs, livestock and meat	1,000,800
151	Almuntaj Al'awal Company for importing livestock and meat	996,012
152	AlGhout Company for importing clothing, textiles and leather goods	964,867
153	AlAwafi Company for Importing Foodstuffs	946,917
154	Nasim AldawliaCompany for Importing Foodstuffs	940,618
155	Breeder factory for feed industry	843,072
156	Taj Aviation Company	839,983
157	Abu Shanab Company for Importing Foodstuffs	837,766
158	AlRayhan Foodstuff Industry Company	826,299
159	Al Afia Company for importing medicines and medical equipment	824,400
160	Al Tazaj Company for importing foodstuffs, livestock and meat	814,157
161	Ras Almal Al'awal Company for Importing Livestock and Meat	799,800
162	AlNajah factory for making mesh sheets	784,290
163	AlMaedah AlRaqiyya Company for Importing Foodstuffs	780,625
164	Alzayn Aldawliat Aljadida Company for importing medical supplies and equipment	762,118
165	Alruwyat Almustaqbalia Company for Importing Foodstuffs	743,400
166	Arzak Mediterranean Company for importing foodstuffs, livestock and meat	737,715
167	Altaeawun Almushriq Company for importing building materials, sanitary materials and their accessories	727,400
168	Mufazat Lilsinaeat Albitrukimawia Company	726,540
169	Danube Company for Importing Foodstuffs	719,500
170	Marhaba Company for Importing Foodstuffs	710,474
171	Frame AlAman Company for importing transportation means and accessories	709,516
172	Allbhar AlFanni Company for importing foodstuffs, livestock and meat	707,050
173	Alsahabat Aljudud Company for Importing Livestock and Meat	702,000
174	Alzayn Aldawlia Company for Importing Foodstuffs	695,943
175	Sharikat Almusahamat Almutahidat Liltaamin Company	682,042
176	Altaeam Alsihiyu Company for Importing Foodstuffs	677,142
177	Baraa Information Technology Company	650,000
178	Janub LibiaCompany for importing fruits, vegetables, foodstuffs, livestock and meat	622,045

179	Eutur Alwadi Company for importing medical equipment, medical preparations, and maternal and child supplies	618,960
180	Aylaf Alealamia Company is the first to import clothing, textiles and leather goods	600,000
181	AlNajah Company for importing building materials, sanitary materials and accessories	600,000
182	Sadim Aldawlia Company for importing foodstuffs, livestock and meat	595,416
183	AlBibus Plastic Industries Complex	594,152
184	Marjan Al Bahr Company for importing frozen fish, livestock and meat	591,300
185	Rahba Al Baraka Company for Importing Foodstuffs	591,008
186	Anwar Misrata Company for importing electrical and non-electrical devices and materials and their spare parts	586,111
187	Aman AlGhad Company for importing foodstuffs, livestock and meat	556,402
188	Sultan Contracting and Supply Company	552,381
189	Shamoa Construction and Metallurgical Industries Company	547,862
190	AlNajah Leading Engineering Industries Company	545,653
191	Masnae Alaitisalat Lilsinaeat Alkhashabia	534,856
192	AlFadil Company for Importing Tires	525,161
193	Almasdar Alduwlia Company for Importing Foodstuffs	515,754
194	AlKof Company for Importing Foodstuffs	506,291
195	Al Resala Company for Importing Foodstuffs	500,500
196	AlMahri Al-Sariye Company for Goods Transport Ltd	500,000
197	AlReef Company for Importing Foodstuffs	498,563
198	GhdamisLilnaql Aljawiyi Sharikat musahimatan Company	498,285
199	Talia company for importing foodstuffs	497,400
200	Qasr Al Hamraya Company for importing foodstuffs, livestock and meat	493,500
201	Tazweed Libya Company for Importing Foodstuffs	483,866
202	AlFakherah Company for importing foodstuffs and fruits	471,700
203	Al Ain Al Sahra Company for Importing Foodstuffs	462,678
204	AlNebras Company for importing foodstuffs, livestock and meat	453,776
205	AlEjtihad Company for importing electrical and non-electrical appliances and their spare parts	443,150
206	Al Masar Libyan Company for importing foodstuffs, livestock and meat	443,052
207	AlEithar AlDameen Company for importing foodstuffs, livestock and meat	436,180
208	Mustaqbal Wadih Company for importing maternal and child supplies	435,531

200		422.450
209	AlWaad Al-Mutamayez Company for importing electronic and household electrical materials	432,150
210	Taif Company for Importing Foodstuffs	422,107
211	AlRimal Company for importing foodstuffs, livestock and meat	418,470
212	Dharatan Company for importing agricultural materials, supplies, and other parts	413,749
213	Alruwyat Alraqamia Company for importing foodstuffs, livestock and meat	413,000
214	Kunooz Al Sahel Company for importing foodstuffs, livestock and meat	411,714
215	Alrahbat Alhaditha Company for importing electrical and non-electrical devices and materials and their spare parts	409,991
216	Qatis Company for importing electrical and non-electrical devices, materials, spare parts and electronic devices	408,901
217	AlYam Company for Importing Foodstuffs	407,700
218	AlWadi Company for importing building materials and sanitary materials	406,426
219	Almarai AlOula Company for importing foodstuffs, livestock and meat	395,220
220	AlAmal Company for importing transportation means and accessories	395,111
221	Aryaf Beladi Company for Importing Foodstuffs	393,363
222	Khalij Alsadra Company for Importing Transportation Means and Accessories	385,796
223	Drop Libya Company for importing transportation means and accessories	377,199
224	Venice Company for Importing Foodstuffs	368,576
225	Kona Company for Importing Foodstuffs	368,500
226	Al-Arban Company for importing mother and child supplies	365,075
227	New Communication Company for the manufacture of doors, windows and decorations made of aluminium, PVC and wood	356,086
228	My paint manufacturing factory	342,874
229	United Group Company for Importing Foodstuffs	341,376
230	Sultan Al-Khair Company for Importing Foodstuffs	340,000
231	Aletejad Alraed company for importing furniture	336,017
232	Verona Company for importing foodstuffs, livestock and meat	321,500
233	Al-Rafi'a Factory for Manufacturing Aluminum and PVC Doors and Windows	320,156
234	Toyor Al Jannah Company for importing books and stationery	319,251
235	Al-Muhit Company for importing electrical and non-electrical devices and materials and their spare parts	318,359

236	Al-Majal Al-Zakher Company for importing electrical and non-electrical devices and materials, their spare parts and electronic devices	315,999
237	Al-Zaytouna Al-Asila Company for Importing Foodstuffs	315,780
238	Carthage Alalmeyah Company for Importing Foodstuffs	310,255
239	Al-Shouat Company for importing agricultural machinery, supplies and spare parts	307,248
240	Al-Dakka Alaleyah Company for importing foodstuffs for livestock and meat	304,617
241	Maida Al Rahman Company for Importing Foodstuffs	304,000
242	Sanabel Al-Andalus Company for importing foodstuffs	300,165
243	Bayader Al-Naama Food Industries Company	290,392
244	Al Majdoub Factory for Cutting and Shaping Marble	283,317
245	Al-Miqdad Company for Importing Foodstuffs	279,270
246	Asadaka Adauleyah Company for importing various means of transportation and their spare parts	276,834
247	Al-Rafi'a Factory for Wooden Industries	271,740
248	Al Dhafra Company for importing foodstuffs, livestock and meat	269,770
249	Almaleka Adahabeyah Company for importing maternal and child supplies	268,572
250	Al-Shati Information Systems Company	266,962
251	Al-Zahraa Foodstuff Industry Company	266,748
252	Al-Tarabat Al-Mateen Company for Steel Industries	266,000
253	World Technology Company for the manufacture of paper and plastic cups	265,100
254	Al Hilal International Company for importing livestock and meat	263,958
255	Buhirat Saraya Company for importing electrical and non-electrical devices and materials and their spare parts	254,989
256	Al-Muthamarah Company for Importing Foodstuffs	250,290
257	Al Funun Company for Importing Books and Stationery	248,400
258	Al-Ittihad Al-Falahi Company for importing electrical materials and spare parts	248,258
259	Al Rawafed Al Arabiya Company for importing workshop and factory equipment, various means of transportation, other parts and raw materials	245,344
260	Wahat Al-Asimah Company for Importing Foodstuffs	245,200
261	Asharekaa Allebeyah Alalameyah Company for General Contracting and Real Estate Investment	244,600
262	Africa Aljadeedah Company for Importing Foodstuffs	240,000
263	Alpha Food Industries, Mills and Feed Limited Liability Company	239,279

264	Al-Marfa Company for importing transportation means and accessories	237,872
265	Allebeyah Almotawaseteyah Company for importing medicines and medical preparations	230,996
266	Al-Tilal Company for importing agricultural machinery, supplies and spare parts	230,040
267	Al Rawnaq Wooden Industries Factory	223,793
268	Sultan Plastic Industries Company	220,500
269	Valley Perfumes Company for importing foodstuffs, livestock and meat	217,963
270	Al Fares Adawlee Company for importing foodstuffs, livestock and meat	217,553
271	Safenat Agethaa company for Importing Foodstuffs	206,850
272	Nour Al Taqadum Company for Importing Foodstuffs	206,676
273	Al-Tawafuq Al-Dameen Company for Importing Foodstuffs	203,918
274	Al-Shahed Al-Mumayaz Company for importing food supplies	200,400
275	Al-Atar Company for importing transportation means and accessories	198,677
276	Libya Alwataneyah Company for Building Materials and Furniture	197,432
277	Al-Samoud Company for Importing Household Materials	196,338
278	Almozarea Alowal Company for importing livestock and meat	192,845
279	Sovana Company for importing foodstuffs, livestock and meat	192,625
280	Sokra Adwaleyah Company for Importing Foodstuffs	190,080
281	Al-Sadaqa Al-Raqiyya Company for importing building materials, sanitary materials and their accessories	189,489
282	Al-Sharq Company for importing foodstuffs, livestock and meat	189,000
283	Ayar Electromechanical Works Company	187,771
284	Al-Mateen Company for Importing Foodstuffs	186,540
285	Al-Yaqeen Al-Mumayaz Company for importing foodstuffs, livestock and meat	180,161
286	Al-Taqadum International Company for Cleaning Materials Manufacturing	177,782
287	Wahat Anakeel Alarekaa Company for importing food materials	173,654
288	Al-Rateel and Partners Company for manufacturing building materials and plastic pipes	170,368
289	Qaraji Company for importing transportation means and accessories	168,996
290	Kalb Almoheet Company for importing foodstuffs, fruits, livestock and meat	166,100
291	Al-Qunduz Factory for Aluminum Mat Manufacturing	164,679
292	Libya Al-Ataa Company for Importing Foodstuffs	159,522
293	Areej Algethaa Company for importing foodstuffs	157,350
294	Al-Israa Alhadeeth Company for importing foodstuffs, livestock and meat	156,832
295	Caracas Food Import Company	154,587

296	Dar Al-Wafa Company for Importing Foodstuffs	152,792
297	Al-Fardous Complex Company for importing electronic and electrical devices and their spare parts	150,000
298	Al Buhaira Company for Importing Detergents	147,711
299	Zad Al-Aseel Company for Importing Foodstuffs	147,680
300	Lamsat Alhaya Company for importing medical equipment, medicines, medical preparations, and maternal and child supplies	146,196
301	Rawafed Al-Mustaqbal Company for importing foodstuffs	145,849
302	Al Madina Misurata Company for the manufacture of paints, pastes and construction chemicals, a subsidiary of Al Madina Misurata Holding Company	142,880
303	Shajarat Taiba Company for Importing Foodstuffs	140,728
304	Rabwat Al Gharb Company for Importing Foodstuffs	134,540
305	Medica Company for importing medicines, medical preparations, and maternal and child supplies	133,267
306	Beit Al Rahma Company for Importing Building Materials LLC	128,760
307	Alkaleej Insulating Panels Manufacturing Company	128,310
308	Al Jurf Company for Importing Foodstuffs	126,996
309	Al-Ahlam Line Company for Importing Foodstuffs	122,400
310	Mina Adawleyah Company for Importing Foodstuffs	118,282
311	Aletehad Alarabee Company for importing medical equipment and supplies	114,657
312	Tamasi International Food Industries Company	113,038
313	AlamZein Food Industries Company	110,800
314	Anwar Al Madina Company for importing electrical and non-electrical devices and materials	108,625
315	Atlas Company for importing electronic, electrical and household appliances	100,235
316	Adeyafa Alebeyah Company for Importing Foodstuffs	96,248
317	Alfekraa Alhadethaa Company for Importing Foodstuffs	96,248
318	Al-Eithar Al-Jadeed Company for importing foodstuffs, livestock and meat	94,279
319	Al Fahd Al Ostoori Company for importing foodstuffs, livestock and meat	93,938
320	Al-Mathali Al-Hadith Company for importing electrical and non-electrical devices and materials and their spare parts	93,840
321	Sama Al-Taqadum Company for manufacturing doors, windows and decorations made of aluminium, PVC, wood and gypsum board.	89,349
322	Al Dhiaa Al Raqi Steel Industries Company	86,799

323	Al-Hais Company for importing clothes, textiles and leather goods	79,682
324	Casa Libya Company for importing food supplies	78,618
325	Ras Al Magen Factory for manufacturing doors, windows and geometric shapes from aluminum and PVC	69,925
326	Almaoed Aljadeed company for importing foodstuffs	67,997
327	Al Atar Company for Importing Building Materials	62,659
328	Al-Rais Factory manufactures wood furniture	61,969
329	Trabulus Alalameyah Company for Importing Foodstuffs	58,976
330	Al-Buraq International Company for importing transportation means, oils and their accessories	57,690
331	Najmat Biladi Company for the manufacture of aluminum, PVC and accessories	56,815
332	Al-Maeda Al-Tayba Company for importing foodstuffs, livestock and meat	53,795
333	Nebras Albenaa Alhadeeth Company for importing building materials, sanitary materials and accessories	53,620
334	Al Sahara Aljadeedah Steel Industries Company	51,912
335	Al-Ayadi Company for Building Materials Manufacturing	50,216
336	Al Imtiaz Almarkazeyah Company for Feed Industry	49,997
337	Namariq Al-Khair Company for importing decorative materials, hardware, and cleaning materials	48,675
338	Ithmar Company for importing agricultural machinery, supplies and spare parts	47,500
339	Beyout Al Ezz Group Company for importing building materials and electrical sanitary materials	41,244
340	Al-Ertiqaa Medical Company for importing medicines, medical preparations, and maternal and child supplies	38,263
341	Al-Ghazala Allebeyah Company for Importing Foodstuffs	38,202
342	Al Qalaa Company for manufacturing aluminum and PVC doors and windows	36,275
343	Al Nour Modern Company for Importing Foodstuffs	24,288

By Goods or Services - Private Sector

From 1/1 - to 29/02/2024

Order.	Goods or services	Value in USD
1	Miscellaneous Food Commodities	291,654,563
2	Production and Operation Supplies	108,044,173
3	Live and frozen meat	75,227,081
4	Essential Commodity Production Requirements	58,442,175
5	Feed	53,608,296
6	Agricultural equipment and materials	26,784,916
7	Milk, diapers and baby food	21,230,594
8	Airlines Transfers	19,520,456
9	Cheeses	17,939,966
10	Transportation, tires, batteries and spare parts	12,959,971
11	Milk	12,480,994
12	Libyan Air Transport Company	10,874,195
13	Building Materials and Construction Supplies	9,241,197
14	Machinery and Equipment	7,528,546

15	Special requests for Libyan Wings Company	5,587,542
16	Fruits and Vegetables	5,141,585
17	Household and Household Electrical	4,014,497
18	Electronic Equipment	3,194,944
19	Medicines	2,850,519
20	Production and Operation Services	2,470,907
21	Fish and Marines	2,346,663
22	Clothing and Shoes	1,644,549
23	Oia Airlines expenses	1,468,342
24	Various navigational services	1,222,596
25	Sanitary materials	727,400
26	Insurance Companies Transfers	682,042
27	ICT Services	650,000
28	Other Goods	568,222
29	Stationery	567,651
30	Ghadames Airlines Company	498,285
31	Cleaning Materials	374,168
32	Burniq Air requests	361,078
33	Furniture	336,017
34	Goods for public services	266,962

Accepted Coverage Requests According to Country of Origin - Private Sector From 1/1 - to 29/02/2024

Order.	Country of origins	Value in USD
1	Russian Federation	103,590,821
2	Turkey	102,387,046
3	India	60,310,963
4	China	59,079,888
5	Brazil	51,915,453
6	Ukraine	37,479,390
7	Thailand	35,204,668
8	Italy	33,562,587
9	Tunisia	31,721,012
10	Argentina	28,321,750
11	Romania	19,435,900
12	Spain	16,901,232
13	Egypt	16,105,648
14	Netherlands	14,266,991
15	Kuwait	13,500,000
16	United Arab Emirates	13,177,340
17	Poland	12,649,031
18	New Zealand	12,497,144
19	Ireland	11,064,829
20	Germany	10,961,462
21	Saudi Arabia	10,550,672
22	France	9,585,317
23	United States	8,763,801

	le 1	5 750 450
24	Ecuador	5,769,150
25	Belgium	5,066,399
26	Moldova	3,905,487
27	Morocco	3,904,751
28	Japan	3,047,366
29	Hungary	3,040,087
30	Denmark	2,806,042
31	Greece	2,641,450
32	Oman	2,345,608
33	Malta	2,163,511
34	Sri Lanka	1,913,180
35	South Korea	1,844,464
36	United Kingdom	1,568,635
37	Malaysia	992,196
38	Portugal	885,157
39	Jordan	694,205
40	Colombia	686,000
41	Bahrain	616,378
42	Austria	612,293
43	Viet Nam	481,575
44	Indonesia	463,501
45	Luxembourg	400,654
46	Costa Rica	386,580
47	Namibia	251,082
48	Sweden	197,432
49	Algeria	163,231
50	Australia	156,000
51	Nigeria	147,711
52	Switzerland	146,123
53	Ghana	110,800
54	Lithuania	54,799
55	Canada	12,100
56	Bulgaria	4,200

Accepted Coverage Requests According to Beneficiary Country - Private Sector From 1/1 - to 29/02/2024

Order.	Beneficiary Country	Value in USD
1	United Kingdom	131,236,315
2	Turkey	123,662,611
3	Switzerland	122,190,901
4	Spain	41,398,797
5	Tunisia	39,224,425
6	Thailand	35,875,941
7	Italy	29,587,505
8	Austria	22,973,290
9	France	21,347,630
10	Ukraine	19,400,968
11	United Arab Emirates	19,259,638
12	Kuwait	13,500,000
13	China	13,257,590
14	Netherlands	13,108,586
15	New Zealand	12,497,144
16	Canada	8,955,500
17	Slovakia	8,720,500
18	Swaziland	8,547,800
19	Germany	8,346,359
20	Romania	7,705,087
21	Mauritius	6,391,346
22	Brazil	5,523,297

23	Egypt	4,860,428
24	Poland	4,603,161
25	Japan	4,265,430
26	Ireland	4,179,010
27	Malta	3,908,563
28	Morocco	3,849,422
29	Denmark	3,769,581
30	Oman	2,345,608
31	Saudi Arabia	2,058,145
32	Sri Lanka	1,913,180
33	Belgium	1,849,959
34	South Korea	1,844,464
35	United States	1,215,423
36	Hungary	1,158,840
37	Moldova	1,000,800
38	Portugal	885,157
39	Jordan	694,205
40	Bahrain	616,378
41	Hong Kong S.A.R.	591,300
42	Lebanon	518,325
43	India	421,389
44	Malaysia	348,696
45	Singapore	246,978
46	Sweden	197,432
47	Algeria	163,231
48	Nigeria	147,711
49	Greece	91,450
50	Indonesia	48,675
51	Bulgaria	4,200
52	Lithuania	1,995
53	Europe	726
	<u> </u>	

List of all entities - Public Sector

From 1/1 - to 29/02/2024

Order.	Entity Name	Value in USD
1	Libyan Iron and Steel Company	52,565,468
2	Hatef Libya Company	7,038,353
3	National Cement Company	6,543,369
4	Afriqiyah Airways	5,616,823
5	Misurata Free Zone	3,682,888
6	Libyana Mobile Phone Company	3,391,285
7	Al-Manhaj Printing and Publishing Company	1,945,321
8	Libya Insurance Company	1,192,424
9	Libyan International Telecommunications Company	1,090,901
10	Libyan Airlines	803,403
11	National Air Ground Center	768,951
12	Alinma Electric Investments Company	509,188
13	Libyan Academy for Communications and Informatics Con	467,980
14	Libyan Federation of Insurance Companies	178,362
15	Insurance Supervisory Authority	10,500
16	Muamalat Financial Services Company	4,000

According to Goods or Services - Public Sector

From 1/1 - to 29/02/2024

Order.	Goods or services	Value in USD
1	Iron and steel plant operating requirements	52,565,468
2	ICT Services	9,457,502
3	Production and operation requirements	6,907,716
4	Port Operation and Maintenance Requirements	3,129,210
5	Afriqiyah Airways	3,121,811
6	Airline Transfers	2,800,901
7	Libyana Mobile Phone Company Requirements	2,063,037
8	Miscellaneous	1,945,321
9	Insurance Company Transfers	1,370,786
10	Machinery and Equipment	958,282
11	Household and Household Electrical	509,188
12	Libyan Airlines Requests	497,514
13	Training Course Transfers	482,480

According to Country of Origin - Public Sector

From 1/1 - to 29/02/2024

Order.	Country of origins	Value in USD
1	Bahrain	45,435,872
2	China	16,052,921
3	Turkey	8,812,491
4	Singapore	3,209,259
5	Saudi Arabia	2,094,864
6	France	1,875,932
7	Egypt	1,642,183
8	Tunisia	1,282,155
9	Germany	1,214,207
10	Spain	951,962
11	India	832,735
12	United Kingdom	465,074
13	Jordan	364,213
14	Denmark	342,044
15	United Arab Emirates	335,932
16	Morocco	216,892
17	Belgium	197,025
18	Bulgaria	155,885
19	Portugal	83,873
20	Malta	76,359
21	Italy	71,068
22	Canada	39,754
23	Netherlands	25,459
24	Lebanon	17,644
25	Lithuania	13,413

Accepted Coverage Requests According to Beneficiary Country - Public Sector From 1/1 - to 29/02/2024

Order.	Country of origins	Value in USD
1	Bahrain	45,435,872
2	Turkey	8,907,452
3	China	8,104,454
4	Switzerland	6,438,000
5	Singapore	3,209,259
6	France	2,433,892
7	Saudi Arabia	2,228,737
8	Egypt	1,642,183
9	Tunisia	1,282,155
10	Germany	1,119,246
11	Austria	952,507
12	Spain	951,962
13	India	832,735
14	United Kingdom	465,074
15	Jordan	364,213
16	Denmark	342,044
17	Morocco	216,892
18	United Arab Emirates	202,059
19	Belgium	197,025
20	Bulgaria	155,885
21	Portugal	83,873
22	Malta	76,359
23	Italy	71,068
24	Canada	39,754
25	Netherlands	25,459
26	Lebanon	17,644
27	Lithuania	13,413

Accepted Coverage Requests Foreign Transfers - Salaries From 1/1 - to 29/02/2024

Order.	Entity	Value in USD
1	Flight Transfer - Transfer of surplus sales to Tunisian services	6,067,266
2	Salary transfers for foreigners (14)	365,018
3	Al Ahly Sports Club	431,769

According to Beneficiary Country - Foreign Transfers (Salaries)

Order.	Beneficiary Country	Value in USD
1	Tunisia	5,529,623
2	India	211,430
3	That's mine	72,625
4	Morocco	70,200
5	Poland	51,720
6	Belgium	40,000
7	Bulgaria	29,000
8	Turkey	26,530
9	Spain	11,138
10	Jordan	10,200
11	Egypt	8,300
12	Philippines	6,500